CANVASS OF VOTES CAST --AT THE--GENERAL PRIMARY ELECTION

- HELD ON -

Tuesday, the 2nd day of August, A. D. 1960

AND CANVASSED BY THE BOARD OF COUNTY CANVASSERS

County, Michigan

THE "KAZOO" CANVASS BOOK AND LOOSE LEAF ELECTION RECORD, COMBINED

By the use of this Canvass Book much time and labor is saved. It completely covers the canvass of the Election Returns by the Board of County Canvassers, and when signed by the members of said Board and County Clerk makes a perfect Election Record.

MANUFACTURED BY

DOUBLEDAY BBOS. Z GO.

ELECTION SUPPLY MANUFACTURERS STATIONERS AND PRINTERS

1919 East Kilgore Road

of

KALAMAZOO, MICHIGAN

NAME OF DOWNERS AND ELECTON DEFINICS g g g g g g g g g g g g g g g g g g g		18	OVERNOR		
9 9 9 9 9 9 'Armada 'P 'G 'P 'P 'A' 'Bures 'S 'S' 'G' 'P' 'A' 'Bures 'S 'S' 'G' 'A' 'A' 'Bures 'S' 'S' 'G' 'A' 'A' 'Bures 'A' 'S' 'A' 'A' 'A' 'Bures 'A' 'A' 'A' 'A' 'A'			RATIC PARTY	REPUBLICAN PARTY	
Armsh. 24 66 77 197 197 197 Chasterial-lat Precinet 3/ 4/6 3/ 257 377 377 Chasterial-lat Precinet 3/ 4/6 3/ 257 377 97 97 Chasterial-lat Precinet 1/4 3/6 3/7 257 377 97 97 Chasterial-lat Precinet 1/4 3/6 3/7 374 4/9 4/9 4/9 Stad - 1/2 1/2 3/7 374 4/9	TOWNSHIPS AND	WARD CONNOR MES M. HARE HN B. SWAINSON	TOTALS	Ö	TOTALS
House If If< <thif< th=""> If <th< td=""><td>√ Armada</td><td><u>∦i</u></td><td>148</td><td></td><td>154</td></th<></thif<>	√ Armada	<u>∦i</u>	148		154
tad 4 32 97 97 97 Inton-it Precinet 32 34 36 37 87 97 77 atd 47 77 73 87 87 87 87 87 ath 47 77 73 87 87 87 eth 47 77 73 77 73 77 74 eth 47 77 73 77 73 77 74 eth 47 77 73 77 73 77 77 73 eth 77 77 73 77 73 77 77 77 eth 77 77 73 77 77 77 77 77 77 77 77 77 77 77 77 77 77 77 77 77 77 </td <td>Bruce</td> <td>8 35 61</td> <td>104</td> <td>-739</td> <td>23.9</td>	Bruce	8 35 61	104	-739	23.9
Ind 22 27 977 777 136 24 477 777 136 24 777 776 777 776 777 776 777 776 777 776 777 776 777 776 777	2nd ''	33 97 129	259	99	99
ata " 77 77 74 74 74 74 ath " 74 57 77 736 776		22 109 151	282		
sth (7)	VI 4	18 49 174		44 74	44 74
Th 26 97 97 974 974 9th $1/5$ 38 60 33 $1/6$ $1/6$ 10th $1/2$ 49 66 32 $1/6$ $1/6$ 10th $1/2$ 49 56 53 53 10th $1/2$ 38 52 64 53 53 10th $21/62$ 855 166 97 73 83 ad $21/62$ 855 166 97 167 82 92 ad 23 62 92 92 92 92 ad $1/6$ 75 107 33 33 34 ad $1/6$ 76 $1/7$ 74 24 62 ad $1/7$ 72 72 72 72 72 ad $1/7$ 74 72 72 72 <td>JUII</td> <td>19 21 158 11 34 92</td> <td></td> <td>25</td> <td>25</td>	JUII	19 21 158 11 34 92		25	25
10th ··· 2.2 4/4 6.6 132. 1/6 1/6 12th ··	7th "	26 99 147	272	94	94
2nd Q <thq< th=""> <thq< th=""> <thq< th=""></thq<></thq<></thq<>	9th ''	15 38 80	/33	104	104
2nd Q <thq< th=""> <thq< th=""> <thq< th=""></thq<></thq<></thq<>	11th "	11 55 83	149	68	68
2nd Q <thq< th=""> <thq< th=""> <thq< th=""></thq<></thq<></thq<>	√Harrison—1st Precinct	7 33 92 27 /10 91	228	73	73
4th 23 60 75 92 92 Lake 9 35 5 10 93 93 Lawo-Ist Precinet 9 36 95 90 93 93 Maomb-Ist Precinet 13 441 73 35 455 90 2nd 73 93 74 74 74 74 Remond-Ist Precinet 73 74 74 74 74 Shellow-Ist Precinet 7 72 74 74 74 Shellow-Ist Precinet 7 72 74 74 74 3sd "10 74 74 74 74 3sd "13 74 74 74 74 3sd "14 73 73 73 73 74 74 3st "17 74 74 74 74 74 3sd 67 74 74 74 74	210	21 62 85	168 323	<i>97</i> <i>133</i>	9× 133
Lence-it: g 32 $4/5$ 70 $6/7$ 107 $2nd$ $4/5$ $6/6$ $6/7$ $6/7$ $6/7$ $2nd$ $4/5$ $5/6$ $1/5$ $4/5$ $4/5$ $2nd$ $4/5$ $5/7$ $1/1$ $4/5$ $4/5$ 1 $1/7$ $2/3$ $5/6$ $1/7$ $4/7$ $4/7$ 1 $1/7$ $2/3$ $2/6$ $6/7$ $1/2/6$ $4/7$ $2nd$ 7 $2/3$ $2/6$ $6/7$ $1/2/6$ $6/7$ $4/7$ $2nd$ 7 $2/7$ $2/7$ $2/7$ $4/7$ $4/7$ $4/7$ $3d$ $1/7$ $4/7$ $6/7$ $1/2/7$ $6/7$ $4/7$ $4/7$ $4/7$ $3d$ $3/7$ $6/7$ $1/2/7$ $6/7$ $1/7$ $4/7$ $4/7$ $4/7$ $3d$ $3/7$ $6/7$ $1/7$ $2/7$ $4/7$ $4/7$ $4/7$ $4/7$ $4/7$ $4/7$ $4/7$ $4/7$ $4/7$		23 60 75	158	92	92
Heav 13 37 37 17 136 17 136 17 136 17 136 17 136 17 136 17 136 17 137		9 36 45	90	107	107
Retword-let Precinet 5 7 3 7 13 54 74	Macomb—1st Precinct	13 49 73	135	45	
2nd " $/2$ $0/5$ $0/7$ $7/7$ $7/7$ $3rd$ " $7/7$ $7/7$ $7/7$ $7/7$ $7/7$ $7/7$ $3th$ $3/7$ $7/7$ $7/7$ $7/7$ $7/7$ $7/7$ $7/7$ $3th$ $3/7$ $3/7$ $7/7$ $7/7$ $7/7$ $7/7$ $3th$ $2/8$ $80/77$ $2/15$ $7/7$ $7/7$ $7/7$ $2nd$ $7/7$ $7/7$ $7/7$ $7/7$ $7/7$ $7/7$ $3rd$ $2/7$ $7/7$ $7/7$ $7/7$ $7/7$ $7/7$ $3rd$ $1/7$ $7/7$ $7/7$ $7/7$ $7/7$ $7/7$ $7/7$ $3rd$ $1/7$ $7/7$	Ray	15 57 39	131	ю́ų	
Image: Product of the second seco	2nd "	7 32 26	65	141	141
4th 17 74 92 73 74 74 74 5th 6 54 73 73 74 .	2nd "	16 89 105	210	81	63 81
6th 6 4.3 6.7 $1/6$ 26 26 7th 28 80 107 145 $11/7$			183	47 74	74
7h 28 80 77 745 77 77 77 Image: Start Precinct 70 104 73 78 77 77 77 Image: Start Precinct 27 752 257 77 77 77 Image: Start Precinct 78 77 77 77 77 Image: Start Precinct 76 762 257 77 67 77 Image: Start Precinct 76 77 77 77 77 77 Image: Start Precinct 757 77 <td< td=""><td>* · · · · · · · · · · · · · · · · · · ·</td><td></td><td>1.35</td><td>34</td><td>34</td></td<>	* · · · · · · · · · · · · · · · · · · ·		1.35	34	34
$\begin{array}{c ccccccccccccccccccccccccccccccccccc$	7th "	28 80 107	7.15	///	111 98
4th " $/7$ $7/7$ <td< td=""><td>2nd ''</td><td>19 70 104</td><td>193</td><td>28</td><td>-28</td></td<>	2nd ''	19 70 104	193	28	-28
6th '/O $4/2$ 101 153 266 269 Weshington-lst Precinct 10 40 226 766 229 210 Ist Precinct 55 131 137 325 57 541 Ist Precinct 55 131 137 325 57 574 $2nd$ 25 161 225 167 253 409 544 479 $3rd$ 257 257 253 407 544 479 544 $3rd$ 37 72 253 409 544 479 472 $4th$ 37 72 253 406 475 476 478 $2rad$ 37 773 232 666 666 666 $3rd$ 30 577 155 570 570 570 $2rad$ 37 713 727 <td< td=""><td>4th "</td><td>18 91 85</td><td>194</td><td>67</td><td>67</td></td<>	4th "	18 91 85	194	67	67
$\begin{array}{c ccccccccccccccccccccccccccccccccccc$	6th "	10 42 101	153	66	66
ist Precinct $55 / 3/ / 39$ $325 57$ 57 2nd " $25 / 6/ 233$ $409 57$ 57 3rd " $27 / 72 / 57$ $57 / 72 / 57$ $57 / 72 / 57$ 4th " $3/ / 46 / 72$ $253 / 49$ $49 / 72$ 4th " $3/ / 46 / 1/8$ $293 / 49$ $49 / 72$ 6th " $3/ / 46 / 1/8$ $293 / 49$ $48 / 72$ 2nd " $30 / 399 / 1/3$ $232 / 66 / 66 / 66 / 66 / 66 / 66 / 66 /$	2nd "	10 44 57	16		
3rd " 27 72 157 253 49 49 4th " 31 146 118 245 48 49 CITY OF EAST DETROIT		55 131 139	325	57	57
CITY OF EAST DETROIT /3 53 $\$''$ /55 50 2nd " 30 $\$''$ 30 $\$''$ 232 66 66 3rd " 20 53 07 180 61 61 4th " $7''$ $54''$ 80 152 128 128 5th " 13 57 170 180 67 47 6th " 13 57 170 47 47 6th " 13 47 104 162 47 47 6th " 13 57 162 40 57 47 7th " 74 65 37 162 40 40 9th " 83 57 104 57 42 41 10th " 23 58 90 171 40 440 11th " 17 62 143 58 58 58 12th " 32 58 243		25 161 223	409 253	49	49
Ist Precinct $/3$ 53 89 $/55$ 5° 57 2nd " 30 89 $//3$ 232 66 66 $3rd$ " 20 53 $/07$ 180 $6/$ $6/$ $4th$ " $/7$ 57 700 122 725 728 $5th$ ' $/3$ 57 $/700$ $/52$ 725 728 $5th$ ' $/3$ 57 $/700$ 477 477 477 $6th$ ' 77 $/64$ 59 579 477 477 $6th$ ' 357 707 764 59 579 477 477 $7th$ ' 65 375 77 764 59 579 579 579 579 579 579 579 579 579 578 358 358 358 358 358 358 358 358 358 358 <t< td=""><td>401</td><td>31 146 118</td><td>295</td><td>48</td><td>48</td></t<>	401	31 146 118	295	48	48
4th " $1\frac{9}{7}$ $5\frac{7}{4}$ 60 $15\frac{1}{3}$ $1\frac{3}{7}$ $1\frac{1}{7}$ 47 6th " 13 47 104 164 59 57 7th " 19 65 138 222 41 411 8th " 23 52 57 162 40 40 9th " 8 39 57 104 29 29 10th " 23 58 90 171 40 410 9th " 8 39 57 104 29 29 10th " 23 58 90 171 40 40 11th " 19 63 114 196 24 358 58 12th " 30 64 122 213 58 358 358 358 358 358 358 358 358 358 358 358 358 358 358 358 358 358 358 </td <td>1st Precinct</td> <td>13 53 89</td> <td>232</td> <td>66</td> <td></td>	1st Precinct	13 53 89	232	66	
6th " 73 47 704 764 57 7th " 74 65 38 222 41 41 8th " 23 57 762 41 41 8th " 23 57 762 40 40 9th " 73 57 702 702 400 9th " 73 57 702 702 400 229 10th " 73 578 702 711 400 240 240 11th " 79 63 714 700 244 244 12th " 956 00 1576 243 578 578 13th " 30 644 722 216 36 36 14th " 27 57 573 242 476 446 15th " 1784 726 227 60 <td><u>3rd</u> "</td> <td>20 53 107</td> <td>180</td> <td>6/</td> <td></td>	<u>3rd</u> "	20 53 107	180	6/	
8th " 23 52 67 162 40 40 9th " 8 39 57 104 29 29 29 10th " 23 58 90 171 40 40 10th " 23 58 90 171 40 40 11th " 19 63 144 196 244 440 11th " 19 63 144 196 244 58 13th " 30 64 122 316 36 36 14th " 30 64 122 316 36 36 14th " 27 57 158 242 46 36 15th " 15 158 242 46 36 63 16th " 17 84 126 237 60 60 60 60 89 17th " 37 62 153 2442 46 46	5th "	13 57 118	190	47	47
$\begin{array}{cccccccccccccccccccccccccccccccccccc$	7th "	19 65 138	202	41	41
$\begin{array}{cccccccccccccccccccccccccccccccccccc$		8 39 57	162 104	40 29	29
$\begin{array}{cccccccccccccccccccccccccccccccccccc$	10th "	23 58 90 19 63 114	171	40	40
$\begin{array}{cccccccccccccccccccccccccccccccccccc$	12th "	25 60 158	243	536	58
$\begin{array}{c ccccccccccccccccccccccccccccccccccc$	14th "	27 57 158	742	46	46
$\begin{array}{c ccccccccccccccccccccccccccccccccccc$	16th "	17 84 126	- 227	60	60
$\frac{19th}{1000} \frac{1000}{1000} $	18th "	13 40 105	158	60	60
20th " /0 47 /6 /17 2/	20th "	15 49 76	140	37	37 .
$\begin{array}{c ccccccccccccccccccccccccccccccccccc$	<u> </u>	14 40 121	175	34 52	54 52
23rd " 28 86 150 264 31 31 TOTAL SECTION NO. 1 75 50 50 50 50 50 50 50 50 50 50 50 50 50		28 86 150 To, FE 2	264	3/	31
TOTAL SECTION NO. 1 (Totaled in Section 3)		5 53 4	- Ling		

3

		LII		ANT GOVE CRATIC PAI				JTENANT GO Republican p			
	WILLIAM J. COUGHLIN	GEORGE H. DOUGHERTY	T. JOHN LESINSKI	RICHARD F. VANDER VEEN	TOTALS	EDWARD HUTCHINSON	CLARENCE A. REID			TOTALS	NAMES OF TOWNSHIPS AND ELECTION DISTRICTS
	-36	45	50	17	149	_39	108		1	41	Armada
	23. 38	18 67	28 56	23 36	197	- 97 17	34			51_	Chesterfield—1st Precinct
	16 14	7/	109 19	31 22	66	24 12	71 21			75 33	2nd '' Clinton—1st Precinct
	18 11	81	86 67	45 92	181	18	21			39	2nd " 3rd "
	19 48	19 47	23	36	97 173 107	12	50		1	18	4th " 5th "
	25	34 33	13	26 96	237	45	42		1	53	6th " 7th "
	27 32	10 31	27 19	57	171 98	16 44 27	67 4/6		e	83 70	8th " 9th "
	10 17	29	25 48	40	104	5 34	29		6	00	10th " 11th "
	17 44	58	14 59	60 42	99 20	8 32	38 42			16 74	12th " Harrison—1st Precinct
	31	47 31 22	50 99 30	24	130	2 38	66 84	.		33	2nd '' 3rd ''
_	3/	1	1	51	134	13	77		9	53 27-	4th " Lake
	15	21 32	32 67	7 18	75 128	, 41 9	64 47			105	Lenox—1st Precinct 2nd ''
	22 9	30 39	36 59	31 20	119	15	30			15	Macomb—1st Precinct 2nd ''
	9 21 10	30 39 29	57 7	22 5	129	38	77 29			56	Ray Richmond—1st Precinct
	7 25 24	26	17 36 69 84	10 26	60	23	111		/.	34 55	2nd '' Shelby—1st Precinct
-	24	307532452	69	34 84	180	24 25	48	-		77	2nd '' ' 3rd ''
	35	34	27 27	60 18	150	5 17	49			66	4th " 5th "
	13 22	36 34	.33	23 60	104	5 6	20 18 54			466342	6th " 7th "
	41	3/	66 43 87	38	13	47	54 48 29 30			93	Sterling—1st Precinct 2nd "
	9 17 37	47 25 21	100	38 34 83 73 24) 	32	30			32	3rd " 4th "
	20	52	40 17 38	24 32	115	19 10 17	17 49	· · · · · · · · · · · · · · · · · · ·	C	647	5th " 6th "
	15	22 41	18 40	11	60	13	121 94	-	/	94	Washington—1st Precinct 2nd "
	78	88	40 97	33	296					19 54	CITY OF CENTER LINE 1st Precinct
	18 18 53	139	126	69 76	35.	2 13	41		×	54	2nd " 3rd "
-	53	15 38	94	70	257	10	28 33			43	4th " CITY OF EAST DETROIT
	20	34	45	35	130	1 19	22 46			41	1st Precinct 2nd "
	21 19	70	70 54	66	2//	2 24	40			34	<u>3rd</u> " 4th "
	40	54	76 26	34	130 154 146 20	31823129	30		4	14	5th "
	46	34	57	65	20	13	37		4	40	6th " 7th " 8th "
	23	17 33	9	20	140	19	18			27	8th " 9th "
	18	17	53	90 86	179	15	14			23	10th " <u>11th "</u> 12th "
	36	32	44 96	29	2/4	8 18	36			34	12th " 13th "
	24	36 <u>3</u> 3	86	31 103	24	9 26	35			40	14th " 15th "
	34466378614445330807	25531347357126373526537	49 48	92 46	272	1132938467	40 53			7067936421177070	16th '' 17th ''
	13 23	35 22	71 41	62	213 141 148	19	38			5130	18th " 19th "
··· 、	50 38	55	16 23	52 41	15	7 14	16			3730	20th '' 21st ''
.4	20 17	43	41 106	63 90	121 157 167 230	16	34			50 29	22nd '' 23rd ''
	17	25	2667 39 239 239 996 918 4 47 14 6 3 16 350	35 34 36 62 48 109 73 24 6 5 4 6 90 5 60	100	52	0104748444633450879632010		3	29	TOTAL SECTION NO. 1
					C					-	(Totaled in Section 3)

i

-

алан 1 1

<u>_</u>___


4

		UNITED STA DEMOCR	TES SENA					TED STATES REPUBLICAN		2	
NAMES OF TOWNSHIPS AND ELECTION DISTRICTS	PATRICK V. McNAMARA			· · ·	TOTALS	ALVIN M. BENTLEY	DONALD S. LEONARD			FOTALS	
Armada	108			+	108	105	29			134 727	
Bruce Chesterfield—1st Precinct	74 158				74 158	183 39	44 14			53	
2nd''	180				180	42	53			53	· · · · · · · · · · · · · · · · · · ·
Clinton—1st Precinct 2nd "	234				234	78 28	48			176	
3rd " 4th "	185 98				185 98	30	12 39			40 69	
5th " 6th "	98 185 115				185 115	12 29	5			17	
7th "	231 120				231 120	57	28 40			48 87 85	
9th ''	104	/			104	71.	28			99 106	· · · · · · · · · · · · · · · · · · ·
10th " 11th "	107 129				102 129	61 49	45 18			67	
<u> </u>	103 169				103	25	22			47	
2nd " 3rd "	119 234				169 119 734	49 48 97	40			75	
4th "	103				102	32	55			87	
Lake Lenox—1st Precinct	63				63	15 75	9 26 28			24	
2nd " <u>Macomb—</u> 1st Precinct	99 40 107				99 90	30 40	28		· ·	58	
2nd '' Ray	107 113				6399 999 107 113 20	75 30 40 23 44	6 33 35			56	
Richmond—1st Precinct	20				20	39	.17			1	
2nd " Shelby—1st Precinct	43 91				43 91 137	62 42 46	69			019 9- 9- 9- 9- 9- 9- 9- 9- 9- 9- 9- 9	.
<u>2nd</u> " 3rd "	137 200			· · · · · ·	200	46 44	7			8	*
<u>4th</u> " 5th "	118				118	21 23	48			69	
6th **	90 170				103 90	6	18			24	· · · · · · · · · · · · · · · · · · ·
7th " Sterling—1st Precinct	113				170	83 83	28,18			101	
2nd " 3rd "	140 191				140 191	11 61	20 8 44			31	
4th " 5th "	137				137 102 116 59	17 25	44		,	31 69 61 31	
6th " Washington—1st Precinct	116				116	30 149	38 55			68 204	· · · - ·
2nd "'	90				90	38				111	
CITY OF CENTER LINE 1st Precinct	246				246	40	13			53	
2nd " 3rd "	315				246 315 196 204	25 CU C-4	34 14 24			54	
4th " CITY OF EAST DETROIT	204				204	36	24		+	46	• 1 A
1st Precinct	98				98	32	12-			44	
3rd	98 157 136				157 136 90	23 60	39			62-71	
4th '' 5th ''	90				140	61	54			115 46	•
6th " 7th "	11/12				111	26	33			59 42	•
8th "	142 123 78		-		111 142 123 78	She General	33 11 73 4	• *		41	*
10th ''	121			·	121	15	23			1326	
<u> </u>	158				121 158 191 138	22 19	38			26 51	
<u>13th</u> 14th "	138				138 181	25	11			36	
15th " 16th "	211 173 184				211	47	22			41	
17th "	188				173	66	35		· · · ·	579	
18th '' 19th ''	114 124				114 124	25 31	34			59	· · · · · · · · · · · · · · · · · · ·
20th '' 21st ''	110				110	22	20			42 30	
22nd " 23rd "	133 138 210				138	15	28			43	
	447			······································	- qu	2012 2 5 5 5 1 1 5 0 1 1 50	1814	· · · · · · · · · · · · · · · · · · ·			
TOTAL SECTION NO. 1 (Totaled in Section 3)					hen dec	8	1			4769	
					.1:						
		<u> </u>						· ·	++		
	10	:		1	4	i a	1		1		al.

K		ENTATIVE IN CONGRESS/	DISTRICT	REPRESENTA	TIVE IN CONGRESS REPUBLICAN PARTY		ISTRICT	
	HEMRY I LEGINER, SP	₹Į		J. M. INTESH				
	EJ.	6	S	4c.ir			SJ	NAMES OF
	J.L	75	IOTALS	Ľ			IOTALS	TOWNSHIPS AND
	PV M	JAMES, G. O'H		ERT				ELECTION DISTRICTS
	ten.	M.M.		Pa B				
	72	61	133	148			148	Armada
	32	57	89	1 <i>94</i> 41			<i>194</i> 41	Bruce Chesterfield—1st Precinct
	65 35	130 190	195	\$3			83	2nd "
	17	50 533	67 266	34 120			34 120	Clinton—1st Precinct 2nd "
	30	195	225	41			41	3rd "
	18 36	90 181	108 223	60			60 14	4th " 5th "
	17	120	137	14 42		-	42	<u>6th</u> "
d	29	218 122	257 151	84 68			84 68	7th " 8th "
	18	99 99	117 122	91 54 58			91 84	9th " 10th "
2	24	119	143	58		- -	58 43	11th "
5		109 127	128	43 70			43 70	12th " Harrison—1st Precinct
	13	115	128	75			70 75	2nd ''
ک	-7 25	171 97	228 122	81			114	3rd '' 4th ''
	1	10	$ 1\rangle$	21			21	Lake
	21 30	47 111	68 141	101 49			101 49	Lenox—1st Precinct 2nd "
	30 29 16	81 112	110	49 41 65			41	Macomb—1st Precinct 2nd ''
	46	85	128 131 22	65 118 57		_	118 57	Ray
	10 :	12 44	24 54	57 127			57	Richmond—1st Precinct 2nd "
	33	44 76 153	109	49 62		-	49 62	Shelby—1st Precinct
6	0	153	178 210	62 40		-	62 40	<u>2nd ''</u> 3rd ''
<i>2</i> ,	23	125	148	40			40	4th " 5th "
4	3990	79	98	30 23			30 23	6th "
ح ج	331	140	98 190 155	91- 85			91 85	7th '' Sterling—1st Precinct
E.	31	127 99	158 197	21 58			21 58	2nd "
	31 18 35 28	77		59			58	3rd " 4th "
	28'	26 73	161 101	28		-	59 28 63	5th '' 6th ''
6	25	122 40	138	63 178			178	Washington—1st Precinct
ð	20	71	91	99			99	2nd " CITY OF CENTER LINE
	01	171	777 325	47			47 46	1st Precinct
e e	28	297	325 194	46			46 40	2nd " 3rd "
	73 72	101 162	234	40.41.	· · · · · · · · · · · · · · · · · · ·		40 41	4th "
	28	93	121	39			39	CITY OF EAST DETROIT 1st Precinct
9	20	150	170	39			56 53	2nd "
5	33	85	118	55			1//	4th "
ح	16	80 85 87 123	141	40		<u> </u>	40 54	5th " 6th "
	44	126	139 170	54 31 32 24 31	· .	· · ·	31	7th "
	24	100 47	124 74	57 24			34	8th " 9th "
	76	113	139 138 202 176	3/			32431	10th "
	76	113 71 163 94 155 154	130 202	21 50 28 37 58			30	<u>11th</u> " 12th "
9	52	94	176 195	28			30 28 37 58 57 81	13th " 14th "
	0	154	214	58			58	15th "
47	40	144 118 103 102 98 98 90	192	51 81			51 81	16th " 17th "
S.R.	4	103	127 133	54 29			34	18th "
/		<u>100-</u> 98	109	34		•	4 9 34	<u>19th</u> " 20th "
4	14	90	134	30			30	<u>21st ''</u>
7	29	1812 1927	147 187	34242425			564256644	22nd '' 23rd ''
9	8525	740	187	ち			47	TOTAL SECTION NO. 1
· · ·	8	オ	. <i>S</i>	6			6	(Totaled in Section 3)
•								
1							1	

	STATE SENATORDISTRICT	
NAMES OF TOWNSHIPS AND ELECTION DISTRICTS	GEORGE, STEEH MTRICK WALSH	TOTALS
Armada Bruce	60 577 40 29	117.
Chesterfield—1st Precinct 2nd ''	147 44	191 191
Clinton—1st Precinct 2nd "	46 20	66 263 –
3rd ''	145 55	2.00 114
<u>4th</u> " 5th" 6th"	96 18 153 79 66 54 153 87	234
7th " 8th "	153 87 107 44	240
9th " 10th "	69 52 73 42	121
11th " 12th "	64 74 70 45	138 115
Harrison—1st Precinct 2nd ''	$ \begin{array}{cccccccccccccccccccccccccccccccccccc$	188 124
3rd '' 4th ''	224 40 85 46	269 13/
Lake Lenox—1st Precinct	1 7 22 28	860
2nd " Macomb—1st Precinct	70 40 90 16	110 106
2nd '' Ray	72 48	120
Richmond—1st Precinct 2nd "		21 41
Shelby—1st Precinct 2nd "	32 108	103 140
3rd '' 4th ''	114 82	196 135
5th " 6th "	50 85 68 34 31 53 101 61	84
7th " Sterling—1st Precinct		162
2nd '' 3rd ''	44 81 117 66	13/ 183
4th " 5th "	57 82 59 34 46 80 36 21 23 58	139 93
6th " Washington—1st Precinct	46 80 36 24 23 58	126
2nd " CITY OF CENTER LINE		81
1st Precinct 2nd "	121 123 79 203 99 67	244 282
3rd " 4th "	99 67 55 140	166 195
CITY OF EAST DETROIT		1-12

1st Precinct	41 6	2						103	
2nd "	583 457 5 6 6 2 583 457 5 6 6 2	19 320 564			-			158 128 128 129	
<u> </u>	83 4	0						10.8	
4th "	45 5	3						98	
<u>5th</u>	87 4	2						129	Dest.
6th "	557	0						125 161	
7th "	96 6	5						161	
8th "	40 6	6		1				106	
9th "	28 2	4						57	
10th "	52 7	15						127	
11th "	100 4	11						141	
12th "	551	3/						186	
13th "	55 1. 65 10 59 11	3/0						165 172 197	•
14th "	59 11	13			1			172	
15th "	106 9		1					197	
16th "								176	
17th "	116 6	546						184	
18th "	29 9	38			+		+	1/7	
19th "	116 29 69 4	19						118	
20th "	28 85	PO			+		1	104	
21st ''	86 5	74						140	· •·••
22nd "	57 8	24						141	
23rd ''	95 8	10		1				175	
	6 -	22 98 99 99 99 99 99 99 99 99 99 99 99 99						140 141 175 141	· · · · · · · · · · · · · · · · · · ·
TOTAL SECTION NO. 1	515	5						po A	•
(Totaled in Section 3)	जि	Ô							· · · · · · · · · · · · · · · · · · ·
	-				+	· · · • · · · · · · · · · · · · · · · ·	+		
······································							<u>+</u>		



	2												CITI OF EAST DETROTT
an a	33	 							+		5	33,	1st Precinct
	33 48 55 89 38 38 44 38							· · · .				48 538 74 337 74 333 74 57 57 57 57 57 57 57 57	2nd "
e enne analasiani konstruine - analysis e markatiyan een kas - n saa	53	 				ļ	ļ	<u> </u>			ع ا	53	<u>3rd "</u>
	89	1.00 ··· •									4	89	4th "
6	38	 										38	5th ''
	44	ĩ	The second s	-							6	74	6th "
-	30	 										30	7th "
·	33 23 24 37 38	4 5 7 8										22	8th "
	23	 					 				ä	25	9th "
	26											<u>76</u>	10th "
a na paramana analar na sana a la ta sana a sa sa sa sa sa	31	 									9	×1	<u>11th "</u>
	5/	 		•									12th "
	00	 				<u> </u>				<u> </u>	– – –	×0 23	13th "
	53				1					And	~	25	14th '' 15th ''
	5/	 	·····								S	$\frac{1}{2}$	
\$	72											47	1001
And and the first of the party of the second sec	17	 			<u> </u>							17	
	76				1						4	16	1000
	25	 						ļ			9	22	
	20		-						-		07	ない	20011
	UD	 -									0	10	#10L
-	3354994238605											49 79 46 23 28 26 25	22nd '' 23rd ''
	50				.	ļ	h			f ; f		ريم ور	<u> 23ra</u>
	"A											یر جو	TOTAL SECTION NO. 1
na na mana na mana na kaonina mana na mana kaonina amin'ny faritr'o na kaodim-paositra dia mampiasa na kaodim- N	300	 all a la segura de come				· · · · · · · · · · · · · · · · · · ·			n	1		500	(Totaled in Section 3)
												0	(Totaled in Section 3)
	1	 		i	<u>.</u>	[<u> </u>		+				
				-		i			*				
	¥	 				+	ļ <u></u>	·	• •				· · · · · · · · · · · · · · · · · · ·
an a			tanan aan		a The company of the company particular the company of the company				L				
					2	1		1				14.5	·

												~ ~	
	Represe	ntative in S	-	slature RATIC	PARTY	District	Represe		State Legislati REPUBLIC	IIIE AN PARTY	<u>/</u>	District	
NAMES OF TOWNSHIPS AND ELECTION DISTRICTS	LEO A MANKOWSKI	WILLIAM ROMANO	TACK'L . WARD	FRANK ZAGAISKI	,	TOTALS	MEL VILLEJ, BAKEN	Rase T. Fuck				TOTALS	
Armada Bruce													
Chesterfield—1st Precinct 2nd ''													
Clinton—1st Precinct 2nd "						,							
3rd " 4th "													
5th " 6th "													•
7th "													· · · · · · · · · · · · · · · · · · ·
<u>8th</u> " 9th "													
<u> </u>											_		۰. ج
11th " 12th "													
Harrison—1st Precinct													
2nd '' 3rd ''												+	
3rd '' 4th ''													
Lake Lenox—1st Precinct													
2nd "													
Macomb—1st Precinct 2nd ''													
Ray	-												
Richmond—1st Precinct 2nd ''													
Shelby—1st Precinct 2nd "													
3rd '' 4th ''													a na sa
5th "													
6th " 7th "		····-							· · · · · · · · · · · · · · · · · · ·				
Sterling—1st Precinct	30	72	36	14		152	49	42				91	· · ·
2nd '' 3rd ''	18 28	104 73	26	19		161	41	2/				30	
4th "	30 18 36 36	72 104 73 73 66	3662721	1499652		157 167 224 173	49 41 27 14	2/22 2017				91 303 637 637	
5th " 6th "	21	66 76	46	6		114 138	14	17 37				54	
Washington—1st Precinct	0	76	76					91				07	-
2nd " CITY OF CENTER LINE													
1st Precinct	.57	194	28	44		323	32	16				48	
2nd '' 3rd ''	11	194 254 95	81	30		323 376 225 256	29	1629				51	
3rd ** 4th **	69	110	15	4402	ļ 	256	20	21				47	

8

CITY OF EAST DETROIT														,	1. A. 4. A.
1st Precinct															
2nd '' 3rd ''						,									
4th "															· · · · · · · · · · · · · · · · · · ·
5th "				1											
6th "															
7th "															
8th " 9th "															
10th ''															
11th "			•												
12th "											•				· · · · ·
<u>13th</u> "		+			+	+				, p.,				<u> </u>	
14th " 15th "															
			ŧ	+	<u>+-</u>										
16th " 17th "												e e e e e e e e e e e e e e e e e e e			
18th "		1													
19th "				ļ							/ 			¢	·
20th "															
21st ''				+											
22nd "															
<u>23rd</u> " TOTAL SECTION NO. 1				+	-	-			+ 						
(Totaled in Section 3)	4) a	ES	32	voj	+		02/1/6	201	PH		her -)		528	
							J								
											L				
								*/					1	1	14.

÷

ł

ł

1

-

	Represe	entative in	State Legi DEMOC				District	Represei	itative in		islature			_ District	
	JOHN.T. BOWMAN		D.SPYBRace				TOTALS	ROBERTG. POWELL						TOTALS	NAMES OF TOWNSHIPS AND ELECTION DISTRICTS
															Armada
							1							4	Bruce Chesterfield—1st Precinct 2nd "
										100 N) 				Clinton—Ist Precinct
															3rd "
										· · · · · ·					4th " 5th "
		a dan ya mata ka		. Mitalika (konstruktor) sa se	management of the sound tables of				na nga pananana "Anto Anto ana a) 			and and generalized in a 1 state	6th " 7th "
,			6												8th " 9th "
															10th " 11th "
															12th " Harrison—1st Precinct
187 Maria Ania - Maria		n en		telat a unatora tius cone puo	r ann claim an fa s ailean f	a de companya de la c						an Main an a sharing an Agara a i an	n ge o Filmborning insportante		2nd '' 3rd ''
	6	0	3			1.16 (1993) Nov 19 y Nov 1988	9	21				manta an t-falaman amaging particular ga	a	21	4th " Lake
		•	<u> </u>	1. 1. 1. 1. 1. 1. 1. 1. 1. 1. 1. 1. 1. 1. 1. 1.			1							~ 1	Lenox—1st Precinct 2nd "
				* ****											Macomb—1st Precinct 2nd ''
		a			······································				1000 W W 101						Ray Richmond—1st Precinct
				·					nga pangi ya maharinga kumana	a 1917 - 1919 - 1919 - 1919 - 1919	- states	and a long do to post to to by the sec			2nd ''
				As a MARINE TOMAT WAS AND TO		e e e e e e e e e e e e e e e e e e e			-	·					Shelby—1st Precinct 2nd " 3rd "
		and states, or a line in the state of the state		Minute Marcal Association of the Statement	r' i na nadmasarias na manada ma			, , ,		• Vennska, Andri Andri e seeme				-	4th "
			an statistical de la constatistica e de	17. 19.61961 (K. A. 19.4196)	mmer 1491 Augustan (1,1,1,197				na aadama ahma milat stina a	a a se contractoria a sera care o també		Non 1 and 19 and 11 around 19		- - -	5th " 6th "
				21% (N 10 11 1 1 1 10000 cmm						11 1 1 100 1 10 white address					7th " Sterling—1st Precinct
						1									2nd '' 3rd ''
and a second sec		ang ang confirm (1. A. Janas i J. ang							muquetaquate a 40 febbe 6						4th " 5th "
															6th '' Washington—1st Precinct
	And a second														2nd " CITY OF CENTER LINE
									aan ah a san ga ka garakan sa sa sa sa				- province for including the same and an		1st Precinct 2nd "
		n anna an Ionaichte an Ionaichte Tha anna an Ionaichte			· · · · · · · · · · · · · · · · · · ·				an an ann ann ann ann ann ann ann ann a	naan - 11 siyah yahar Asaa		 Source and Phage conduct Reg. 			3rd " 4th "
анараны ал сары дараны, дара дала жала на ал с тада арады жаланандан каландаран катала.	1					galanda hali ya y'niy , b _a y a ya nyayyan					. `		+	+	CITY OF EAST DETROIT

9

	40 f .			iti i		بالذ ا	
	161 19 84 46	27	107	37		37	1st Precinct
	84 46	27 57 20	187	52	•	52	2nd "
	111 17	20	148	56		56	3rd "
	80 18	26	124	101		101	4th "
	80 54	30	164	40		40	5th "
	112 12	18	142	46		46	6th "
· · · · · · · · · · · · · · · · · · ·	125 27	39	191	31		31	7th "
	60 25	36	121	33		33	8th "
	50 4	28	121 87	23		23	9th "
	99 23	16	138	33		33	10th "
and and a second s	80 18 80 54 1/2 12 125 25 125 25 99 23 126 126 126 125	30 18 39 36 28 16 43 30	164	1 31 33 33 33 33 3 3 3 3 3 3 3 3 3 3 3		20	11th "
	126 43	130	201	53		53	12th "
s Brit Sterrer V Haus Beis begin gebielet Sterhölder Scheide feis von sinze eine einen sind state sinzeren sinde	105 43	27 36 35 31	177			433333030304656	13th "
	94 79 164 37 151 22 95 60 102 22	35	208	34		34	14th "
and the second	164 37	35	236 204 203 139 129	33	1. 1. 1. 1. 1. 1. 1. 1. 1. 1. 1. 1. 1. 1	53	15th "
	151 22	31	204	45		45	16th "
	95 60	48	203	82		82	17th "
	102 22	. 15	139	57		51	18th "
and a state of the	77 36	16	129	25		25	19th ''
	38 32	- 62	122	31		575	20th ''
anna harannya pana kamatana kata kata kata kata kata kata kata	19 19 19 19 19 19 19 19 19 19	16 57 29 30	147	57 25 31 29		Ch le est	21st ''
	106 30	30	166	42		そう	22nd "
ويساور والمستاقين والمساوية والوالوالي	83 80	58	166/	4229		23	
	P to	749	Les	40.		S.	
anna na haraite a shifta i kataring shifta ka	77 36 38 32 78 22 78 22 76 30 83 76 83 80 83 80 83 80 83 80 83 80 80 80 80 80 80 80 80 80 80 80 80 80	2 Z	Jy.	マ	19 (11 - 12) (11 - 11 - 12) (11 - 19) (11 - 19) (11 - 19) (11 - 19) (12) (12) (12) (12) (12) (12) (12) (12	دی	TOTAL SECTION NO. 1
			2 2 2				(Totaled in Section 3)
	ļ.		-				
			į				

	Represe		slature RATIC		District	Represe		State Legis REPUBL			_District	
NAMES OF TOWNSHIPS AND ELECTION DISTRICTS	ANDNDJ. APLEXAN.				TOTALS	TAMES P. ROSSO	KENNETH WE DUBB	U. WHITHEY SAWYEA	· · ·		TOTALS	
Armada Bruce Chesterfield—1st Precinct 2nd '' Clinton—1st Precinct 2nd '' 3rd '' 4th '' 5th ''	101 69 140 177 57 209 170 85 150	-			101 69 140 177 51 209 170 85 150 98	48 84 22 30 11 72 29	67 105 32 55 27 105 18 46 44	24 49 6 2 32 2 3 2 3 2 1			159 238 971 134 134 822	
6th " 7th " 8th " 9th " 10th " 11th " 12th " Harrison—1st Precinct 2nd " 3rd "	98 218 118 96 90 1296 1296 1296 124 124		· · · · · · · · · · · · · · · · · · ·		98 118 960 124 1520 24 1520 24 1520 24		2577626579247744	147630621038			56 100 99 104 127 70 51 51 50 91 136	
4th " Lake Lenox—1st 2nd " Macomb—1st Precinct 2nd " Ray Richmond—1st Precinct 2nd 2nd " Shelby—1st Precinct 2nd "	104 51 89 82 97 97 99 18 40 83 120				104 519927199 19929799 199320 190 190	430 24 30 7		21 18 63 11 6	· · · · · · · · · · · · · · · · · · ·		97 117 640 68 119 58 119 59 59 57	
3rd " 4th " 5th " 6th " 7th " Sterling—1st Precinct 2nd " 3rd " 4th " 5th "	180 106 95 80 157				180 106 95 90 157	14 27 48 45	327 48 124 34 29 41	21 7 7 7 7 6 16			47634	· · · · · · · · · · · · · · · · · · ·
6th " Washington—1st Precinct 2nd " CITY OF CENTER LINE 1st Precinct 2nd " 3rd " 4th " CITY OF EAST DETROIT	54 71				54 71	75 42	82 29	54 44			211 115	
1st Precinct 2nd " 3rd " 4th " 5th " 6th " 7th " 8th " 9th " 10th "								-				
10th 11th 12th 12th 13th 13th 14th 15th 16th 17th 18th 19th												
20th " 21st " 22nd " 23rd "	Hoot				HOOM	1034	(5 63)	Eyy			محرق	

	-128785, 288785, 2397976, 2602239991, 8499306087187, 287872 -12872, 280232, 29197, 2602239991, 291, 27, 287, 287, 287, 287, 287, 287, 287,	$\begin{array}{cccccccccccccccccccccccccccccccccccc$	IOLATS IOLATS	VN464 302 8772097214662566726976			130 182 38 77 22 10 39 42 11 44 66 62 25 66	NAMES OF TOWNSHIPS AND ELECTION DISTRICTS Armada Bruce Chesterfield—1st Precinct 2nd " Clinton—1st Precinct 2nd " Clinton—1st Precinct 2nd " 3rd " 3rd " 4th " 5th " 6th " 7th " 8th "
	67 15 7 33 29 75 7 26 222 9 13 61 32 8 43 8 0 222 9 13 61 32 8 43 8 0 222 9 13 61 32 8 43 8 0 222 9 14 9 3 3 20 8 7 12 8 7 28 7 28 7 28 7 7 28 7 2	$\begin{array}{cccccccccccccccccccccccccccccccccccc$	134 101 22 23 23 13 25 13 25 13 25 13 25 13 25 13 25 14 26 13 12 12 14 14 14 14 14 14 14 14 14 14 14 14 14	1 38 37 20 1 38 72 10 72 72 72 72 72 72 72 72 72 72 72 72 72			182- 38 77 22 10 39 42 11 44 66 62 25	Bruce Chesterfield—1st Precinct 2nd " Clinton—1st Precinct 2nd " 3rd " 4th " 5th " 6th " 7th " 8th "
	131 329 179 7 6 0 2 3 1 9 9 3 3 0 6 0 8 7 2 8 3 8 4 3 3 3 2 0 8 7 2 8 3 3 5 9 4 3 3 3 2 0 8 7 2 8 3 3 8 4 3 3 3 2 0 8 7 2 8 3 3 8 4 3 3 3 3 2 0 8 7 2 8 3 3 8 4 3 3 3 3 2 0 8 7 2 8 3 3 8 4 3 3 3 3 2 0 8 7 2 8 3 8 4 3 3 3 3 2 0 8 7 2 8 3 8 4 3 3 3 3 2 0 8 7 2 8 3 8 4 3 3 3 3 2 0 8 7 2 8 3 8 4 3 3 3 3 2 0 8 7 2 8 3 8 4 3 3 3 3 2 0 8 7 2 8 3 8 4 3 3 3 3 2 0 8 7 2 8 3 8 4 3 3 3 3 2 0 8 7 2 8 3 8 4 3 3 3 3 2 0 8 7 2 8 3 8 4 3 3 3 3 2 0 8 7 2 8 3 8 4 3 9 3 3 3 2 0 8 7 2 8 3 8 4 3 9 3 3 3 2 0 8 7 2 8 3 8 4 4 3 9 3 3 3 2 0 8 7 2 8 3 8 4 4 4 4 4 4 4 4 4 4 4 4 4 4 4 4 4	28 47 86 50 9 19 64 60 79 56 20 79 56 20 28 20 36 27 79 119 71 71 71 71 71 71 71 71 71 71 71 71 71	20 22 28 28 28 28 28 28 13 25 14 14 13 12 14 14 14 14 14 14 14 14 14 14	38 77 220 72 10 72 10 72 10 72 10 72 10 72 10 72 10 72 10 72 76 76 76			38 71 22 110 39 42 11 44 66 62 75	Chesterfield—1st Precinct 2nd '' Clinton—1st Precinct 2nd '' 3rd '' 4th '' 5th '' 6th '' 7th '' 8th ''
	32843802229993306087285 328438022299933326087299 328438022299933326087299 3333208729943332608729873857	9 19 84 60 79 56 10 60 28 20 36 27 59 119 78 15 39 35 80 30 64 48 95 18 57 48 57 4	28 28 28 13 25 14 25 14 26 13 12 14 14 21 21 21 21 14	20 32 1462 566 5429 76			22 110 39 42 11 44 66 62 25	Clinton—1st Precinct 2nd " 3rd " 4th " 5th " 6th " 7th " 8th "
	51 39 335 49 336 99 330 59 93 30 59 93 30 59 93 30 59 93 30 59 93 30 59 93 30 59 93 30 59 93 30 59 93 30 59 93 30 59 93 50 93 10 59 10 10 10 10 10 10 10 10 10 10 10 10 10	$ \begin{array}{cccccccccccccccccccccccccccccccccccc$	2,2 13 25 13 13 14 16 13 12 14 14 13 14 14 14 14 14 14	6 39 42 11 4662 5667 572 59 6 572 59 6			39 42 11 44 66 62 25	3rd " 4th " 5th " 6th " 7th " 8th "
	51 39 335 49 336 99 330 59 93 30 59 93 30 59 93 30 59 93 30 59 93 30 59 93 30 59 93 30 59 93 30 59 93 30 59 93 30 59 93 50 93 10 59 10 10 10 10 10 10 10 10 10 10 10 10 10	59 119 7 71 18 15 39 20 30 41 30 64 36 95 48 95 18 57 20 88 95 20 88 95 20 20 20 20 20 20 20 20 20 20 20 20 20	25 125 160 13: 12 140 130 210 141	1/4 4 66 57 66 57 66 57 4 57 57 57 26			11 44 66 67 25	5th " ⁴ ' 6th "' 7th "' 8th "'
	51 39 335 49 336 99 330 59 93 30 59 93 30 59 93 30 59 93 30 59 93 30 59 93 30 59 93 30 59 93 30 59 93 30 59 93 30 59 93 50 93 10 59 10 10 10 10 10 10 10 10 10 10 10 10 10	59 119 7 71 18 15 39 20 30 41 30 64 36 95 48 95 18 57 20 88 95 20 88 95 20 20 20 20 20 20 20 20 20 20 20 20 20	26 16 13 12 14 14 13 14 14 14	62 75 66 57 66 57 42 76			62 75	8th "
	31 39 335 49 335 99 330 99 30 99 30 99 30 99 30 99 30 99 30 99 30 99 30 99 30 99 30 99 30 99 30 99 30 97 97 30 97 97 30 97 97 97 97 97 97 97 97 97 97 97 97 97	35 80 20 41 30 64 48 36 68 95 18 57	12 144 130 210 141	75 66 57 26 59 76				Q#E 64
	235 4 39 39 39 39 39 39 39 39 39 39 30 0 8 7 24 33 0 8 7 24 33 0 8 7 24 33 0 8 7 24 33 0 8 7 24 33 0 8 7 24 33 0 8 7 24 33 0 8 7 24 33 0 8 7 7 24 33 0 8 7 7 24 33 0 8 7 7 7 7 7 8 7 8 7 8 7 8 7 8 7 8 7 8	35 80 20 41 30 64 48 36 68 95 18 57	130	2 59				9th 10th "
	54 26 59 29 89 17 73 21 28 28 57 12	308 64 36 36 36 36 36 36 36 36 36 36 36 36 36	14	76		····	57 42	11th " 12th "
	54 26 59 29 89 17 73 21 28 28 57 12	688 951 18 51 18 14 34 21	780	an 191			5 9 76	Harrison—1st Precinct 2nd ''
	29 8 89 17 73 21 28 28 57 12	4 2 18 14 34 21		5 112 67 21			112 67	3rd " 4th "
	89 17 73 21 28 28 57 12	34 21	69	85			21-45	Lake Lenox—1st Precinct
	28 28	0 22	161 124	50			50 34	2nd " Macomb—1st Precinct
	41 5	46 34	24 30 30	34			34 53 110	2nd " Ray
	12 4	31 11	2 12	8 120	-		45	Richmond—1st Precinct 2nd "
	27 33	109 23	193	- 6/			50	Shelby—1st Precinct 2nd " 3nd "
· ·	112775306405	134 23	16	2 39			27 63	3rd " 4th "
· · · · · · · · · · · · · · · · · · ·	15 22			28			39300000000000000000000000000000000000	5th " 6th "
	47 26 47 26 327 45 470 11 64 13 51 12	66 10 84 50 35 48 66 27 124 36 124 36 29 12	17	7 90 278 278 229 322 579 3176			90	7th " Sterling—1st Precinct 2nd "
	47 12	124 38	22	1 58		-	58	3rd " 4th "
	64 13	29 12		22	· · · · · · · · · · · · · · ·		22	5th " 6th "
	10 11 64 13 51 12 51 12 51 15 15	$ \begin{array}{cccccccccccccccccccccccccccccccccccc$	6	3 176	· · · · · · · · · · · · · · · · · · ·		176 108	Washington—Ist Precinct
							212	CITY OF CENTER LINE
	44 47 53 38 27 10 49 23	133 83 265 48 170 34	40	4 49 38 5 38			49 38 38	2nd '' 3rd ''
	49 23	117 76	26			-	38	4th " CITY OF EAST DETROIT
	32 18	59 21 92 36	13 21 16 13 16	0 33			33 57 53	1st Precinct 2nd "
	34 13 33 10	72 47 42 49	161	6 55 4 106	-		55	<u>3rd</u> " 4th "
	5333700755632407164 373707556101134	44 34 74 32	16.	5 42			42 49	<u>5th</u> " 6th "
	71 9	64 54 48 31	15 20 15 9	4 32			31	7th " 8th "
	36 19 31 11	23 18	9 15	130			30	9th " 10th "
÷	40 6	78 61 51 91	33	4 37			18	11th " 12th "
	36 30	83 81	23	2 38	-		38	13th " 14th "
	62 14	82 59	31	6 53	······		51	15th " 16th "
	19 25	81 26	15	1 53			53	17th " 18th " 19th "
	46 6	29 48	13	35			35	19th " 20th " 21st "
	19 10	70 00 76 47 1241 27	18	04504433231579853857344			43	21st " 22nd " 23rd "
	337075633471642222206503360 3337075633497642222206503350	5922244474648376877318787878498764 992224444746483768773187878787849876475279	15 18 23 19 23 19 23 19 23 19 23 19 23 19 23 19 23 19 23 19 23 19 23 19 23 19 23 19 23 19 23 19 23 19 23 19 23 29 20 29 20 29 20 20 20 20 20 20 20 20 20 20 20 20 20		· · · · · · · · · · · · · · · · · · ·	· · · · · · · · · · · · · · · · · · ·	10429731370879857638573433984 244733798598558558538573433984 3984	23rd " TOTAL SECTION NO. 1
	60			994 4		na in an	-\$	(Totaled in Section 3)

11

	SHER DEMOCRAT	;	8	SHERIFF REPUBLICAN PAI	RTY	
NAMES OF TOWNSHIPS AND ELECTION DISTRICTS	HARLEY ENSIGN	TOTALS	WILLIAM, S. SumWER	•	TOTALS	· · · · · · · · · · · · · · · · · · ·
Armada	125	125	110		110	
Bruce Chesterfield—1st Precinct	79 197	79 197	1 95 39		110 195 39 73	
2nd " Clinton—1st Precinct	<i>213</i> 60	2/3 60	73 24		13 24 113	
2nd '' 3rd ''	245 71	245	113 34	·	113 34	
4th "	115 145	115	59		57	
6th "	125	143	16 43			· · · · · · · · · · · · · · · ·
7th " 8th "	224 139	224 139	86 75		86 75	
9th " 10th "	111 99	111	89 88		75 89 88	
11th " 12th "	124 104	14 124 104	60 46		60	
Harrison—1st Precinct	194 130	194 194 130	59 69		60 57 69 108	· · · · · · · · · · · ·
3rd "	253	255	108		108	· · · · · · · · · · · · · · · · · · ·
4th '' Lake	131 10	131 10	76 20		76 20 92	
Lenox—1st Precinct 2nd "	62 103	10 62 103 113	20 92 47		92	
Macomb—1st Precinct 2nd "'	113 118	1/3	35		47 35 53	
Ray Richmond—1st Precinct	120	1/8 120 2/	108		53 108 47	
2nd "	52	20	116		116	
Shelby—1st Precinct 2nd "	104 160	104 160	50 61 38		61	
3rd " 4th "	208 122	208	38		116 50 61 38 61 29 20 29 20 88 89 88 85 85 85 86 57 88 36	
5th " 6th "	111 92	92	29 20		29 20	
7th " Sterling—1st Precinct	175	175 125 137	90		90 \$2	
2nd " 3rd "	137 170	137 170	82 26		86	
4th "	144 94	144	57	· · · · · · · · · ·	58	
<u>5th "</u> 6th "	127	94 127	62	· · · · · · · · · · · · · · · · · · ·		
Washington—1st Precinct 2nd "	58	58	174		62 174 100	
CITY OF CENTER LINE 1st Precinct	225	225				
2nd '' 3rd ''	281 167	28	45	· · · · ·	43 45 38 39	· · · · · · · · · · · · · · · · · · ·
	198	167 198	39		39	·····
CITY OF EAST DETROIT 1st Precinct	88	39	36		36	
2nd " 3rd "	144	144 120	57		527	ال سیسی در میں د
4th " 5th "	101	101	40		98 40	
6th " 7th "	1/8 113 135	113	45		98 40 45 35	
8th "	95	95 19 113 147	32		33	· · · · · · · · · · · · · · · · · · ·
10th "	1/3	113	31		31	
<u> </u>	95 79 1/3 147 176 176 176 176 178 176 178 1753 160	16	20 52		326 326 320 320 320 37 37 37 37 37	·
<u>13th</u> 14th "	176	126			31	
15th "	193	148 193 153	57 49		57	
17th "	160	160	84	-	49 84	· · · · · ·
18th " 19th "	101 106	101 106	54		54	· · · · · · · · · · · · · · · · · · ·
20th '' 21st ''	105 120 127 174	105 120	37		54	
	127	127	34 26		39	· · · · · · · · · · · · · · · · · ·
2Jru		17# 10¢9 17	40		4069	
TOTAL SECTION NO. 1 (Totaled in Section 3)	To T		4069		e la	
					C	· · · · · · · · · · · ·

T

	STATEMENT UF	VOTES, GENERAL PRIMARY	CLECTION, IVESDAT	, AUGUSI ZNA, 1900		
		Y CLERK ATIC PARTY		UNTY CLERK		
ASTHUR J.MILLER	6 6 1	TOTALS	NINNA GINGRICH		TOTALS	NAMES OF TOWNSHIPS AND ELECTION DISTRICTS
	N	120	114		114	Armada
62 33 80	45 128	78 208	17 8 30		178 30 64	Bruce Chesterfield—1st Precinct
45 39 103	180 27	208 275 66 250	69 21		21	2nd " Clinton—1st Precinct
105	147 87	192 122	21 84 30		34 30 43	2nd " 3rd " 4th "
33 125 81	89 77 28	202- 120	43 10 42		10 42	4th " 5th " 6th "
127 50	39 121 111	2498	60	nan an an Ulder a se ann ann an Anna an Anna an Anna an Anna an Anna Anna Anna Anna Anna Anna Anna Anna Anna A	60 47	7th " 8th "
		119 116	47 65 62		65	9th '' 10th ''
74	64 49 57 59	131 115	54	-	5423	10th " 11th " 12th "
537 74 567 67	119	186	32 53 60 97		2500 AM	Harrison—1st Precinct 2nd "
31 125 41	70 126 100	129 251 141	973		97	3rd " 4th "
4	7	66	63 20 88		97 63 20 88	Lake Lenox—1st Precinct
43	36 73 63	116	41 31 53		41 31	2nd '' Macomb—1st Precinct
34363479	84 80	120 177	105		53	2nd " Ray
11	84 80 15 39 29	50	48 104		48 104	Richmond—1st Precinct 2nd "
79 70	29	108 171	47 56		47 56	Shelby—1st Precinct 2nd "
162 83	50	2/2 156	33 52 27		33	3rd '' 4th ''
162 83 83 35	73 31 54	114 89	27 18		22	
129 90	61	114 89 190 145 161 225 167	18 82 78 20		8278	7th '' Sterling—1st Precinct
183	55 86 42	161 225	70 57		52	2nd '' 3rd ''
90 83	42 77 26	109	57 57 24		524 56	4th " 5th "
129 975 13 90 33 30 33 33	70 20	133	56 158		158	
	50	93	95		95	CITY OF CENTER LINE
247 194	65	3,0	43 40 38 35		43 40	1st Precinct 2nd '' 3rd ''
180 160	42 81	341	35		38 35	4th " CITY OF EAST DETROIT
54 83	60	114	33		<u>33</u> 114	1st Precinct 2nd "
100	88 38 67 37 70 63 70 80 22 71 51 8 63 71 51 8 63	138 110	54		49 54 101	3rd " 4th "
103	39	110 142 130 180	38		.38	4th ** 5th ** 6th **
103 103 103 100 50	80	180	38 44 32 26 24 24		44 36 24 26 24 29	7th " 8th "
07	22 71	132	24		24	9th " 10th "
109	45	154	18 48		18	11th " 12th "
100 79	63	163	25		48	13th " 14th "
145	107 77 171	222	25 33 62 47 82		52	15th " 16th "
133	65	198 122	82		47 87 44	17th " 18th "
790 79 45 70 3348 75 2585 4 14 70 3348 75 2585 4 14 8	65 74 47 84 51	122	44 24 32 36 343 33		24	19th " 20th "
85	49	134 157	76 34		232323	21st '' 22nd ''
		199	23		23	23rd "
5607	4918 0	070 10525	3628 07(36	28	TOTAL SECTION NO. 1 (Totaled in Section 3)
						· · · · · · · · · · · · · · · · · · ·

Ø.

	1							
		COUNTY TREASURER DEMOCRATIC PARTY				UNTY TREASURE	?	
NAMES OF TOWNSHIPS AND ELECTION DISTRICTS	LYNN WHALEN	DWAD KREITER	TOTALS	VILLIAMH. GLBY	ANNA LOU WHALEN		TOTALS	
Armada Bruce Chesterfield—1st Precinct	114 69 157		114 69 157	103 148 29	26 51 16		129 199 45	
2nd '' Clinton—1st Precinct 2nd ''	177 58 216		177 58 216	14 18 55	70 16 68		84 34 123	
3rd " <u>4th</u> " 5th "	165 104 160 108		165 104 160 108	18 2-7 10 22	19 37 7 17		37 64 (7 50	
6th " 7th " <u>8th</u> " 9th "	270 134 102		220 134 102	334251 48 36 3	27 45 45 41		88 87 92	
<u> </u>	90 171 104		90 2 04 68	48 36 23 50	57 23 24 19	· · ·	99 61 47 69	
Harrison—Ist Precinct 2nd '' 3rd '' 4th ''	168 119 235 114		119 235 114	37 97 30	41 25 51		78 122 81	· · · · · · · · · · · · · · · · · · ·
Lake Lenox—1st Precinct 2nd '' Macomb—1st Precinct	8 53 104 95		9 53 104 95	16 73 12 33	4 18 34		20 91 46 40	
2nd '' Ray Richmond—1st Precinct	100 114 71		100 114	33 17 50 39	42 62 11		59 112 50 119	
2nd " Shelby—1st Precinct 2nd " 3rd "	48 90 144 187		21 49 90 144 187 121 97 85	50 39 33 43 18 32	121	·	51 67 44	
<u>4th</u> " 5th " 6th " 7th "	121 97 85		121 97 85 159	13 25 9 71	49 5 10 19		62 30 19 90	
Sterling—1st Precinct 2nd " 3rd "	159 120 115 160		120 115 160	71 71 71 79	15 24		86 26 60	
4th " 5th " 6th " Washington—1st Precinct	139 95 114 51		139 95 114 51	2033	45 47 53		65 28 62 185	
2nd " CITY OF CENTER LINE 1st Precinct 2nd "	80 226 257		40 276 357	29 38	77 38	· · · · · · · · · · · · · · · · · · ·	106 47 52	
3rd " 4th " CITY OF EAST DETROIT	152 179		152 179	34 8	6 33		40 41 36	
1st Precinct 2nd " 3rd " 4th "	74 146 116 92 127		74 146 116 92 127	18	6 42 17 80		58 58 111 38	
5th " 6th " 7th " 8th "	133		127 111 133 97 71	29 14 31 12 17	9 43 7		38 57 38 30	
9th " 10th " 11th "	97 71 103 124		103 124	10	18 26 341 44		57 38 30 25 36 24 5/	
12th " <u>13th</u> " 14th " 15th "	103 124 172 173 144 189		172 123 144 189	25 11 47	44		5/9 353 54 89	
16th " <u>17th</u> " 18th " 19th "	159		159 168 108 114 97	1905176322124	6 38 16 35 5		54 89 55 26	
20th '' <u>21st ''</u> 22nd ''	168 108 114 97 116 121 165		97 116 121 165	15	27		507820	
	719		8720	3 .	974	øĸ	4346	
	~							· · · · · · ·
					<u> </u>			

-~

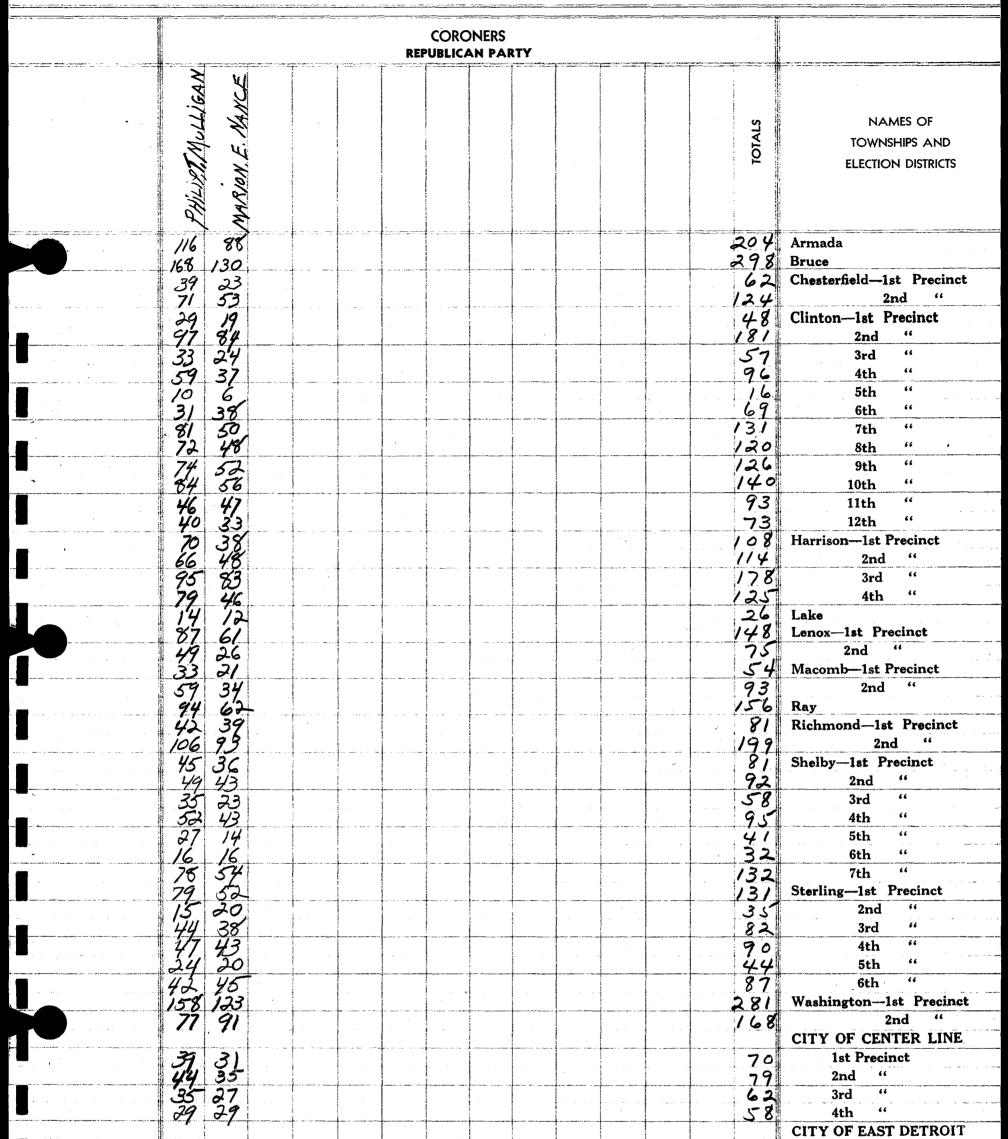
	anne and and been been to be		OF DEEDS				ISTER OF DEEI UBLICAN PART		
	9. Row BURK	2 FOWMR		TOTALS	BERTHAM, BREW	EARL A MIGHELL		TOTALS	NAMES OF TOWNSHIPS AND ELECTION DISTRICTS
	93	2-7		120 79		32		118	
	62 154)7 37			149 26	49		198	Bruce Chesterfield—1st Precinct
· · · · · · · · · · · · · · · · · · ·	116	84 43 93		200 75	22 9	57 20		79 29	2nd " Clinton—1st Precinct
	32 184	93		277	41	81		122	2nd ''
	94 84	130 41		224 125	18 19	21 40		39 59	3rd '' 4th "'
	74. 78	184 53		258 131	521	9 31		14	5th "' 6th "'
	167 87	99		266	47 34	33		80 84	7ťh "'
	92	67 38		156 130	45	50 37		82	<u> </u>
	92 88 57	99 69 38 46 57 45		127 145	37	60		97	<u> </u>
	57	<u>ل</u> فخ		122 181	14 47	33		45	12th "
	149 81	34.		122	24	18 53		65	Harrison—1st Precinct 2nd ''
	217	52		269 128	66	44 56		110	3rd " 4th "
	89. 45 100	39		10		14 22		79 18 93	Lake Lenox—1st Precinct
	43 71	13 35		60 114	12	34		7 5 46 39	2nd "
·	10'0 80	15 35 36 33 35		126	27	12 43		39 58	Macomb—1st Precinct 2nd "
	80 89	35		113 124	40	70		11 0	Ray
	20 29	22		24 51 119	30 22	11 90 18		1/2	<u>2nd</u> "
	105 90	14		119 160	34	18 52		52 61	Shelby—1st Precinct 2nd "
	194	4 22 14 70 26 37 20		220	25	11 33		36	3rd ''
	194 115 95	20		152 115	21	33 19		28	5th "
	70	30		100 199 148	1	19 43		12031	6th " 7th "
-	13 114	30 36 34 61 42 58 19 52		148	50	43 22 18 49 49 47 52		81	Sterling—1st Precinct 2nd "
	149	42		147 191	46	8		24	3rd "
	98	50		156	9 19	49		5823	4th " 5th "
	869 149 98 19 98 178 53	52		130 58	66997721	52		59	6th " Washington—Ist Precinct
	33 40	42		82	20	80		100	2nd "
	211	57		268	31	14		45	CITY OF CENTER LINE 1st Precinct
	211 163 160	57 138 27 78		268 301 187	4	40		49 35 41	2nd " 3rd "
	160 133	18		211	5	36		41	4th "
	84	25		109	31	6		37	CITY OF EAST DETROIT 1st Precinct
	81	68		149 129	3 42	53		5859	2nd " 3rd "
ne - 1999 - 1999 - 1999 - 1999 - 1999 - 1999 - 1999 - 1999 - 1999 - 1999 - 1999 - 1999 - 1999 - 1999 - 1999 - 1	54	51		105	18	9099		108	4th "
	69 121	52 52		142 121 168	3132833806662	40		41	6th "
	121 53	47		168	16	40 18 27 8 29 8		48 33	7th " 8th "
	65	ĬĨ		109 78	ĬĞ	8		24	9th "
	128	22		124 149	14	8		52	11th "
	71285579183	20 51 25 47 53 47 53 47 53 47 53 47 53 49 50 45 45 57 45 57 47 57 57 47 57 47 57 47 57 47 57 47 57 47 57 57 47 57 47 57 57 57 47 57 57 57 57 57 57 57 57 57 5		180 155	20	50		122 122 122 122 122 122 122 122 122 122	12th " 13th "
	79	95		174	5	12 33		11 m	14th " 15th "
	105	73		222 184	13	10 39	· · · · · · · · · · · · · · · · · · ·	د د لاک	16th "
	147	46		193	57	25		82	17th " 18th "
	505	25		130	24	47		56 27 36	19th "
	5/ 107	27		96 134	11 23	35 36		28	21st ''
	130	54 31		146 181	420	36		408	22nd '' 23rd ''
····	ad ^o ,	1	•	· · · · · · · · · · · · · · · · · · ·		,~b~	nn	4177	
	<u> </u>	533- 071		[0]		/	OK	<u>и</u> ,	TOTAL SECTION NO. 1 (Totaled in Section 3)
							•		

		AUDITOR								A	UDITO	R						
			DEMOC			1					LICAN							<u></u>
NAMES OF TOWNSHIPS AND							TOTALS							TOTALS				
ELECTION DISTRICTS							2							2				
Armada	·····			······································										2				
Bruce Chesterfield—1st Precinct 2nd ''														*				
Clinton—1st Precinct																······································		
3rd "							1						~	• · · · • • · · · · · · · · · · · · · ·				
4th " 5th " 6th "				-														
7th "																		
8th " 9th " 10th "		<u>~</u>				<u> </u>												
10th " 11th " 12th "						<u> </u>												
Harrison—1st Precinct 2nd ''							•										·	
3rd " 4th "							· · ·			•		<u>+</u>					· .	
Lake Lenox—1st Precinct																		
2nd " Macomb—1st Precinct				<i>1-</i>		· · · · · · · · · · · · · · · · · · ·	1											
2nd " Ray				· · · ·		†												
Richmond—1st Precinct 2nd "																		
Shelby—1st Precinct 2nd "																		
3rd '' 4th ''									*									
5th " 6th "	A contract the second sec																- <u></u>	
7th " Sterling—1st Precinct																<u>, , , , , , , , , , , , , , , , , ,</u>		
2nd '' 3rd ''		· ·																
4th '' 5th ''			-										-					
6th '' Washington—1st Precinct																		
2nd " CITY OF CENTER LINE																		
1st Precinct 2nd ''																		
3rd '' 4th ''			-				1				ļ 						· - · · · · ·	
CITY OF EAST DETROIT 1st Precinct				 			1 T						<u></u>					
2nd " 3rd "											 			• •				
4th " 5th "												 		·				
6th " 7th "													 	<u>.</u>		<u>.,</u>		
8th " 9th "						. .	: 			ļ				-				· · · · · · · · · · · · · · · · · · ·
10th " 11th " 12th "				-													•	
13th "					·····													
15th "									-									X
17th ") 						•		<u>ع</u> د
19th "					 													
21st "																	·	
22nd '' 23rd ''			-	· .										<u>.</u>				
TOTAL SECTION NO. 1					 		/					1 · · ·		•				-
(Totaled in Section 3)																	• • • •	
· · · · · · · · · · · · · · · · · · ·																		
													 			<u></u>		
L	ili	l	1	1	1	1	1	ji.	I	I	1	i	1		11			

	DRAIN COMMISS	12		AMISSIONER AN PARTY	
	FRANK E. LOHN EDWARD A RICKEY THOMAS,S, WELSH	TOTALS DANIEL, J. BOLLIC		TOTALS	NAMES OF TOWNSHIPS AND ELECTION DISTRICTS
63	3 19 54	136 122 87 179		127 179	Armada Bruce
95 68		217 38		38	Chesterfield—1st Precinct
68 43	5 57 113 10 18	238 77 71 25	· · · · · · · · · · · · · · · · · · ·	25	2nd '' Clinton—1st Precinct
	10 18 75 178 18 111	275 115		115 37	<u>2nd</u> 3rd "
73 24	26 27	126 59		59 13	<u>4th "</u> 5th "
. 39	15 73	127 46		46	6th ''
103 53	50 60	259 78 163 70		78 70	7th " 8th "
37 57	15 70 29 39	122 83 125 80		83 80	9th " 10th "
16	51 74	141 55		55 47	11th " 12th "
53	7 26 58	211,61	· Ala, · Ala · · · · · · · · · · · · · · · · · · ·	61	Harrison—1st Precinct
51	30 69	156 76 305 111	1999 - 1997 - 1997 - 1996 - 1977 - 1986 - 1977 - 1987 - 1987 - 1987 - 1987 - 1987 - 1987 - 1987 - 1987 - 1987 - 1	76	2nd '' 3rd ''
84	1 16 52	152 74 10 18		74 18	4th " Lake
	13 24	72 91		.91	Lenox—1st Precinct 2nd "
33 36 81	13 24 21 72 14 26 23 33	121 37		43	Macomb—1st Precinct
61 50	> 19 59	137 54 128 108		34 108	2nd '' Ray
14 16	56	25 53		53 116	Richmond—1st Precinct 2nd "
76 24 31	26 68	118 50		50 56	Shelby—1st Precinct 2nd ''
61	.33 135	229 39		39	3rd ''
47 21	21 92 25 74	160 60	1 ⁻¹ /0 ⁻¹ /	60 29	4th " 5th "
23 56	16 66	120 29 105 21 190 86		21 36	6th '' 7th ''
38	31 90	159 79		79	Sterling—1st Precinct
14 44	46 123	159 26 213 54		26 54 58	3rd "
5619	51 65	113 26		76	4th " 5th "
43	28 74 12 25	145 60 61 171		60	6th " Washington—1st Precinct
	29 51	101 102		102	2nd " CITY OF CENTER LINE
93	2 78 124	294 46 349 45		46	1st Precinct
30	108 211	349 45		45 38	2nd '' 3rd ''
51	70 109	219 38 245 35		<u> </u>	4th " CITY OF EAST DETROIT
19	38 66	123 37		37	1st Precinct
24 57	44 122	190 52 151 57		57	<u>3rd ''</u>
35 13	31 67 50 94	133 103 157 37		103 37	4th " 5th "
45	31 67 50 94 26 80 249 104	151 48 195 33		103 37 48 33	6th '' 7th ''
45 43 23 25 17 36	$50 94 \\ 26 80 \\ 49 104 \\ 41 93 \\ 16 52 \\ 49 76 \\ 43 1/6 \\ 55 136 \\ 136$	147 34 90 23		34	8th "
25	49 76	150 32		34 23 22 19	10th "
- 17 - 34	45 136	176 18 225 52		57 57 29	11th " 12th "
	58 109	203 29 221 34		29	13th " 14th "
50	59 111	249 55		34 53	. 15th "
30	80 115	217 85			17th "
250000000000000000000000000000000000000	$ \begin{array}{c} 59 \\ 80 \\ 15 \\ 31 \\ 80 \\ 37 \\ 73 \\ 46 \\ 67 \\ 32 \\ 100 \\ \end{array} $	140 48 140 23		47 45 48 23 31 28 31 28 39 28 39 23	18th '' 19th ''
14	46 67 32 100	127 31 158 28 182 39		31	20th " 21st "
30	52 100	182 39		39	21st 22nd "
48		242 23	-	50	23rd "
nosa	5 20 010	11462 HOL	aK	1	TOTAL SECTION NO. 1 (Totaled in Section 3)
	7 50	11462 4011		John John	
7.	· · ·		1		

					C), UL		r KIMAK		11UN, I	UESDAY,	, AUGU'.	si ZNO,	170U			
						DEA	CORC MOCRA	DNERS						No. of the second		
NAMES OF TOWNSHIPS AND ELECTION DISTRICTS	the RULDG. BROCKING KIN		RAYNOND, GAMARKI E	WALTER, USKUPHY S										TOTALS	• •	
Armada	68		61 42	24										93 16		
<u>Bruce</u> Chesterfield—1st Precinct	40	40 20 86	42 107	22				+				+	2	16 86 08		
<u>2nd ''</u>	71 55 44	75 22	149	29		÷				+	+	+	3	08	<u>.</u>	
Clinton—1st Precinct 2nd "	44 74			12 20		<u></u>		ļ .			+	· · ·	3	77	· · · · · · · · · · · · · · · · · · ·	·
3rd "	56	95 46 31 648 54 54	144	49									2	95		
<u>4th "</u> 5th "	58 //7	31	49 82 76	27 14		<u> </u>		+				<u>+</u>		65		
6th "	36	48	76	16					-	-		-	1.	76		
7th ''	70 76	50 111	147	83									3.	50		
<u>8th</u> 9th "	76	30	6/ 37	4/ //				+	+	+	· ·			22 54		
10th ''	35	40	75	11 16 39	·	ļ	<u> </u>						1	66	· · · · · ·	
11th " 12th "	31	30 43 266405	75 90 39 109 98	39		Provide the second								93		
12th " Harrison—1st Precinct	60 89 48 85	66	109	41 20	ļ		+							62 84	· · · ·	
2nd ''	48	40	98	11					4	+	+	+	1	97	· · · · · ·	
3rd '' 4th ''	85			62 18	+	-								307	· · · · · · · · · · · · · · · ·	• • • • • •
Lake	53	48	4	10	├ ────	+	+	1	-			 		10		
Lenox—1st Precinct	34	16	34	12			ļ	<u> </u>			· · · · ·	·	· + +	96		
2nd '' Macomb—1st Precinct	43	وک دد	78	21										79		
2nd "	4772	1633349 49 6	34 78 75 95 84 13	18	ļ		+	1	-			1	2	05	·····	
Ray Richmond 1st Presinct	53	25	84	29			+		-	+	<u> </u>	+		91 38		- 8-
Richmond—1st Precinct 2nd ''	16 12 55 37	18	40	38			-	-	-			<u></u>	•	78	· · · · · · · ·	· • 1 -
Shelby—1st Precinct	হুহ	21	54	26									1.	56		-
<u> </u>	37	45 41	123	21 51				+			+	+	+	26 97		_
3rd ** 4th **	63 65	41	80	27				ļ		· ·			2	00	· · · · · · · · ·	an a
5th "	55	28 28 29	142 80 47 63	22										52		_ .
<u> </u>	61	40	63	54							+			37 62		-
Sterling—1st Precinct	86	40 30 31	70	32	- 								2	18		
2nd " 3rd "	35	3/	100	39						1.	· ·		3	205	· · · · · · · · · · · · ·	
3rd ** 4th **	47 79	26	70	78		+		<u> </u>		1	<u> </u>	†		30		
5th "	66	24	44	15						4			1	49		. Bar
6th '' Washington—1st Precinct	56 38	41 15	81	17,	 									95		
2nd "'	20	<u> </u>	54	23		+					· · · ·			32		
CITY OF CENTER LINE							*			+		·				
1st Precinct 2nd "	132 88 38	48	122	60										62 164	· · · · · · · · · · · · · · · · · · ·	
3rd "	38	23	132	71.	+	•							2	64		-
4th "	94	38		98				+		+			3	28		
CITY OF EAST DETROIT	mo	12	p-1	211										1-1		

	هد ب ۱	<u>.</u>	م ـــــز	1 . <u>.</u>	• • • • • • •	· • • -	1			 		#
1st Precinct	58	23	56	34				_		 	171	
2nd "	115	50	56 94	22						 	281	<i>G.</i>
<u>3rd</u> "	65	16	73	36						 	190	
4th "		19.	51	41 14					-		281 190 178	
5th "	100	28	67	14						 	199	
6th "	6245836	3069000	751725246	16							187	
7th "	85,	30	95	46			ļ			 	254	
8th "	68	10	52	60							190	
9th "	63	17	24	17						 	121	
10th "	56	10 17 32	76	146725504062621714	-						196	
11th "	48	13	110	45						 ,	216	
12th "	101	33	110 56 56	85							275 234	
13th "	70	30	56	78							234	•
14th "	101 70 67	130725035035494 1330725025494	110 139 68 66 77	54							288 340 282 279	
<u>15th</u> "	109	32	139	60						 ···	340	
16th "	111 109	35	80	56							282	
17th "	109	40	68	62							279	
18th "	40	43	66	36					and a second		185	
19th "	68	15	Z7_	32						 	193	4
20th "	4048	13	35	31				2			151	
21st "	<u>87</u>	34	63	47			+			 	211	
22nd ''	19	29	20	31				-			211 218 296	
23rd ''	61	24	117	-74						 	276	_
TOTAL SECTION NO. 1			-x								2	
(Totaled in Section 3)	14 2	280	le sit	44		0-	10	~			5002	
	and a second						1		-			· · · · · · ·
							-	- 				
Here and the second second			<u>.</u>									




19

see a second	M	1	1. 1		1		1 .		1)	1	1				· · · · · · · · · · · · · · · · · · ·
ANY ATTACAS IN ANALYSIS IN AND ANALYSIS IN ANY ANY ANY ANY ANY ANY ANY ANY ANY AN	29	27												56	1st Pr	ecinct	
	43	40												83	2nd	66	
	47	41												88	3rd	"	
	293793321	244459832822												174	4th	"	
	35	9												44	5th	"	
—	32	38												70	6th	"	
and and address of Theorem and the second control of the second second second second second second second second	31	23					· · · · · · · · · · · · · · · · · · ·			nation and all strategic damage	From A sharehouse - No. 1999 Area - Y. and M. Life, -			70	7th	"	
	25	26												51	8th	"	
	22	20	M M M M M M M M M M											42	9th	"	
	2522													5-4	10 th	66	
19 Mil Andre - Mil Million and And Million and	16	14				et a star tarakter ta								30	11th	"	
	10569760101554	454644694098												42 54 30 80	12th	66	v
а). А ула станция политические подаци, кого доци од сереници наточном, си заци с прозоколо и техно.	26	24												50	13th	<u>،،</u>	
	29	26					,		2					50	14th	"	
	47	39								n				86	15th	"	
	36	44												80 138	16th	"	
and a second second and a second second second	70	68												138	17th	"	
	41	39				•								80	18th	66	
	20	21	······											41	19th	66	
	21	30												51	20th	66	
	25	23												48	21st	66	
	35	78												63	22nd	"	
	24	16			., .									40	23rd	66	
									ļ		1 1						•
ana kana sama kana kana kana kana kana kana kana k	5 85	d8				1. Januar Miris I				a segures totaleter man		and the second second		<u> </u>	TOTAL SE	CTION NO. 1	
		298 ¹⁶											PA	V		n Section 3)	
													•		-		
								1					1				
							1					-					
				- · -/													
	1	1	1		-		1					1					

+---+-

βł.

	COUNTY SURVEYOR DEMOCRATIC PARTY									COUNT REPUBL		VEYOR PARTY				
													i			
							S							S		
TOWNSHIPS AND		an in the second					TOTALS							TOTALS		
ELECTION DISTRICTS							F							F		
Armada					1											
Bruce Chesterfield—1st Precinct																
<u>2nd</u> " Clinton—1st Precinct															· · · · · · · · · · · · · · · · · · ·	· · ·
2nd "																
3rd " 4th "																
5th '' 6th ''																
7th " 8th "																
9th '' 10th ''																
11th " 12th "																
Harrison—1st Precinct																· · · · · · · ·
3rd "																·····
4th '' Lake																
Lenox—1st Precinct 2nd ''																
Macomb—1st Precinct 2nd "'													· · · · · · · · · · · · · · · · · · ·			· · · · · · · · · · · · · · · · · · ·
Ray Richmond—1st Precinct																
2nd " Shelby—1st Precinct								·								· · · · · · · · · · · · · · · · · · ·
2nd ''																
4th "																
5th " 6th "																
7th " Sterling—1st Precinct						 		2					-			
2nd '' 3rd ''																
4th " 5th "																
6th " Washington—1st Precinct			· · · · · · · · · · · · · · · · · · ·													
2nd " CITY OF CENTER LINE																
1st Precinct						+										
2nd " 3rd "														~		····
4th " CITY OF EAST DETROIT																
<u>lst Precinct</u> 2nd "																
<u> </u>																
5th " 6th "						<u> </u>										
7th "														1		
9th "						+								2		-
10th " 11th "					+											
12th " 13th "														1		-
14th " 15th "								and the second se								
16th " 17th "																
18th "							1					1				
20th "					-											-
21st '' 22nd ''					•		-					· · · · · ·		4		· .
23rd	, ₁ , ,								+			<u>, , , , , , , , , , , , , , , , , , , </u>				
TOTAL SECTION NO. 1 (Totaled in Section 3)												+				
				 		-								-		
					-		1 							T		
				<u></u>		+		+				+	+	 		



_													CITY OF EAST DETROIT
							·						1st Precinct
													2nd "
								 				ļ	<u>3rd "</u>
													4th "
						 							<u>5th "</u>
			1										6th "
						 							7th "
			1										8th "
) 				 		9th "
													10th ''
-						 					ļ		11th "
													12th "
						 					ļ		13th "
													14th "
						 						 	15th "
					, and the second se								16th "
						 		• ·	·				17th "
													18th "
						 							19th "
													20th "
						 					ļ		21st "
													22nd ''
· · · · · · · · · · · · · · · · · · ·						 				• \= 			23rd ''
						r							
		ļ				 ,							TOTAL SECTION NO. 1
													(Totaled in Section 3)
			; • • • • • • • • • • • • • • • • • • •	·								¦ 	
	and the second		ī)							
6		<u> </u>	() () () () () () () () () ()				ļ						
. ♦ 1	K 1	! .	1		1				l		1		

						PROBATI			AY, AUGUST		
		\ 	<u>ر</u> لح	Ž	Ņ						، محمد المحمد ا
NAMES OF	BVERS	2EL	1201	PAREN	TEMBT					S	
TOWNSHIPS AND	BX	KESSE	CH	7.12	itte		and the second se	a in an		IOTALS	
ELECTION DISTRICTS	, Y	H.H	W 2	10.	7					Ϋ́	
	ecit.	JEHN H.	ERED MICHOLSON	DONALD	tesepti-						
Armada	69	34	N	153	139					461	
Bruce Chesterfield—1st Precinct	86 81	41 64	66 46 56	166 176	140					479	
<u>2nd</u> ''	103	100	62		144					522 579	
Clinton—1st Precinct 2nd "	37 105	100 31 188 57 44 89	9 59	40 162 97 111	38 94					155	
3rd '' 4th ''	80 49	57 44	77	97	99 79					410 301	
5th "	49 41 49	84	77 18 32 27 52	90 59	168					420	
7th "	121	40	52	115	84					494	
<u>8th</u> 9th "	67 44	56	35	102 99	<i>93</i> 76					373	
<u> </u>	44 60 94 24	46 68	42	99 96 84 68	144 38 94 99 79 68 48 93 76 74 62 56					288 340 328	*
12th "	24	30	24	68	36					202	- -
Harrison—1st Precinct 2nd ''	87 76 135 74	61 30 78 54 99	35327475737	140	140					482 412	
3rd " 4th "	135	99	87	131 224 156 20	106 171 102 16					716 442	
Lake Lenox—1st Precinct	10 42	6	1	20	16					59	
2nd "	52	38	36	96	98 96					323	
Macomb—1st Precinct 2nd ''	63 73	35	38 44	122 96 113 134 157	JO I					350 385 476	
Ray Richmond—1st Precinct	72	50	52	157 43	145					476	
2nd "	5737373446	1660853000133488161 3330013348816154	3468448256357575	43 121, 78 112	81 145 43 75 73		, Marine and the second			330	-
Shelby—1st Precinct 2nd ''	34 65 69	31 49	73 55	112	100					381	· · · ·
3rd '' 4th ''	51	28 31	77 51	149	141 100					464 347	
5th " 6th "	47	16	39 34 77	108 86 60	72					260	
7th "	47 31 77 87	54	11	114	70 128 128 128 128 128					450	· · ·
Sterling—1st Precinct 2nd "	87 67	54 38	<i>63</i> 77	10 76	87 79					<u>396</u> 337	<u></u>
3rd " 4th "	6634323	5323206	81 70	112	108					391	
5th " 6th "	43	20	33	138 84 119 121	124 84 100					264	
Washington—1st Precinct	THE DESIGNATION OF THE PARTY OF		42	121	113 82					379	1997 - Angel -
2nd " CITY OF CENTER LINE	57	24	43	102	82					308	
1st Precinct 2nd "	126 136 69 82	41	115	161	161 166		-			604	· · · · · · · · · · · ·
3rd "	69	41 60 26 35	87	137 135	128		-			400	
CITY OF EAST DETROIT							 				
1st Precinct 2nd "	49 42	22 39	33 80	126	44 131		<u> </u>			214 468	*
<u>3rd</u> " 4th "	97095913649776999	22 39 39 40	30500000000000000000000000000000000000	603425595730084 131559975084 131	70			· · · · · · · · · · · · · · · · · · ·		311 435	
5th "	35	11	23	52	38		<u> </u>			179	
7th "	83	00 31	53	70 95	70 38 35 67 402		<u> </u>			311 329	
8th " 9th "	64 39	42 17	39 34	74 53	40					259	
10th "	47,	11	39	100	77 75 108			ς΄		795 274 3/3 433 308 426 426	
12th "	89	54	45/33	131	108		<u> </u>			433	
13th " 14th "	59	22 38	33	112 114	82-104					308 426	
15th " 16th "	1081159	44	48	135	119		 			461	
17th "	7	32	45	132	95	* : 				403	· - ·
18th '' 19th ''	58	19	40 30	93	60 44	•				272 245	
20th '' 21st ''	35	17 30	30 40	7%	81					4/3 403 272 245 235 289	
21st 22nd '' 23rd ''	282728	31271252344979570260	34433448	13233279260	107 95 844 8065 616	3 3 3			······	281 490	
TOTAL SECTION NO. 1	~					۔ ج ا	2				
(Totaled in Section 3)	Jan's	ad s	<u>_</u> 4	>		8	1			رهي	
	2	r A	K,		at X					25	
			/	<u>\</u>		• • •					
				<u></u>			++				

24

CANVASS OF VOTES CAST

- AT THE -

GENERAL PRIMARY ELECTION

- HELD ON -

Tuesday, the 2nd day of August, A. D. 1960

AND CANVASSED BY THE BOARD OF COUNTY CANVASSERS

___County, Michigan

THE "KAZOO" CANVASS BOOK AND LOOSE LEAF ELECTION RECORD, COMBINED

By the use of this Canvass Book much time and labor is saved. It completely covers the canvass of the Election Returns by the Board of County Canvassers, and when signed by the members of said Board and County Clerk makes a perfect Election Record.

MANUFACTURED BY

DOUBLEDAY BBOS. E GO.

ELECTION SUPPLY MANUFACTURERS STATIONERS AND PRINTERS

1919 East Kilgore Road

of_

KALAMAZOO, MICHIGAN

ين تمسيد ٦

				OVERNOR						OVERN					
			DEMO	RATIC PA	RTY				REPUE	BLICAN	PARTY	• 			
NAMES OF TOWNSHIPS AND ELECTION DISTRICTS	EDWARD CONNOR	JAMES M. HARE	JOHN B. SWAINSON			TOTALS	PAUL D. BAGWELL						TOTALS		
CITY OF FRASER		7/1	24			52	,,						11		
<u>1st Precinct</u> 2nd ''	4 19 23	24 93 83	24 83 150			195	11 86	· · · · ·					86		
<u> </u>	23 7	83 150	130 31 28			195 256 53 49	62 27 50						62 27		
CITY OF MEMPHIS CITY OF MOUNT CLEMENS						1							50		
1st Precinct 2nd ''	24 28	72 8 91 65 5	85 90 92 49 64			181 204	50			 			50	· · ·	
<u>3rd</u> ''	23	91	92			206	147						147 88		
5th ''x	16 16	35	64			130 132	24					Ì.	24	·	
6th '' 7th ''	44 19	30 /04	143 71 59			245 194	76 118						76 118		
8th '' 9th ''	10 40	/04 43 /37	59 186			112 363	34						34 203	• • •	
CITY OF NEW BALTIMORE <u>CITY OF ROSEVILLE</u> 1st Precinct	26	50	85			151	84						203 84 30		
<u>2nd "</u> 3rd "	12	65	114			185	26			· ·			26 33		
<u>4th</u> "	49	67	150			273	40		· · · ·				40		
5th " 6th "	27	55	169 114 199 153 240 133 135 139 135 139 135 139 135 139 139 139 139 139 139 139 139 139 139			295 273 273 290 387	333446266409767702445						40 427 67 82 60		Ĺ
7th " 8th "	38	109 87	240 139			381 241	60	• •					60		
9th '' 10th ''	18 48	60 94	183 134			241 261 276	64 60						64 60	· · · · · · · · · · · · · · · · · · ·	
11th " 12th "	250	101	125			251	49						49		
13th " 14th "	42	114	135			291	527				S. 200		57787		
15th "	175	49	123			177	28						28	· · · · · · ·	
<u>16th</u> " 17th "	<u> </u>	101	202			251 202 291 307 307 323 323 238	.40						40	4	
18th " CITY OF ST. CLAIR SHORES	9	65	164			ટરજ									
1st Precinct 2nd "	.55		172			347 366	75 97 70 110	-					75 97		
<u> </u>	NO M	120 139 73 112 99 110 137	121			224	70	:					70		
5th "	15	99	146		•	260	90	* 			 		90		đ
7th "	41 65 32	137	194 171 160 146 193 176 176 176 176 176 176 176 176 178			366 224 306 260 344 398	90 90 101 77 167	ta an An an					75 97 70 110 40 80 101 71		
8th " 9th "	32 43][] 13]	200 185	5 Jan		342	162	484 × -	i e tra			1 1.8	167	an a	
10th " 11th "	223	9/29	123 200			736 377	71						7/ 7/		
12th " 13th "	274	77 98	150			254	61 95 58	••••••					61 95		
14th "	28	90 125	118			254 273 236 357	58	 _			,		61 95 58 69	· · · ·	
16th "	34	114	199 123 146			211	家		<u> </u>			+	157		
<u> </u>	37	81	110			213 213	33	•	 		· · · · · · · · · · · · · · · · · · ·		45		
<u>19th</u> " 20th "	30 39	112 89	132 103			274 231	333461	· · ·					45 86 112		.
21st '' 22nd ''	23	97 95	146			266	90 71	- 					80 71		
23rd " 24th "	27	89	152			268	65 96				ļ		65	· · · · · · · · · · · · · · · · · · ·	
25th "	53	50	50			123 284	115						96 115 82		
20011	47	103	134 Sr			• ,						ļ			
TOTAL SECTION NO. 2 (Totaled in Section 3)	لوجي مر	on By	8192			500	W378		ļ	ļ		ļ	4378		
														· · · · · · ·	
	-														
										·•					,
									<u></u>	+					
											-				
									 		+			Ύτ	-
							r			5					
										-					

•

DECACE ATE PARTY DEPURCAN PARTY i			LI		ANT GOV			LIE		NT GOVERNOR		
2 1/2 3/2 4/2 7/2 1/2 <th1 2<="" th=""> 1/2 <th1 2<="" th=""> <th1 2<="" th=""> <th1 2<="" th=""></th1></th1></th1></th1>			Ξ	LESINSKI				A. REID	REPUBI		TOTALS	TOWNSHIPS AND
(4) (7)		7		12	-	39				· · · · · · · · · · · · · · · · · · ·	12	1st Precinct
3/ 40 33 20 1.55 2.7 1.94 1.55 2.7 1.94 1.95 1.94 1.95		13 29 96	49 23 7 11	30 47 13 16	60	137 209 43 46	14 32 27	59 32 20 30	·		73427	3rd " 4th "
$ \begin{array}{c c c c c c c c c c c c c c c c c c c $			40	.33	30		15				42	CITY OF MOUNT CLEMENS 1st Precinct
$\begin{array}{c c c c c c c c c c c c c c c c c c c $	<u> </u>	20 27	21 17 40	076376	56 36 4	173 103 90	43 19	99 63 13			142	3rd " 4th "
$ \begin{array}{c c c c c c c c c c c c c c c c c c c $		19 72 19	73 27 6	77	35 42 50	2/5 168 99	17 32	623			79	6th '' 7th ''
$ \begin{array}{c ccccccccccccccccccccccccccccccccccc$		78 20	35	49	59 18	102	21	48	·		186 75	9th " CITY OF NEW BALTIMORE
$ \begin{array}{c ccccccccccccccccccccccccccccccccccc$			19	703360	6372	724 130 201	50	12/16/17			62 21 30	1st Precinct 2nd " 3rd "
$ \begin{array}{c c c c c c c c c c c c c c c c c c c $	5	34 61 10 58	77 81 50	60294	10 39 56	199 241 283	5 12 14 29	31 24 44 45			36 58 74	4th " 5th " 6th " 7th "
$ \begin{array}{c c c c c c c c c c c c c c c c c c c $		54	20 68 75	28	86 41 58	190 227 191	18 31 11	379			55 60 47	8th " 9th " 10th "
$\begin{array}{c c c c c c c c c c c c c c c c c c c $		24 39 39	250	6/ 31 40	73 87 56	183 231 210	17 4	27 38 27			44 42 44	11th " 12th " 13th "
$\begin{array}{c c c c c c c c c c c c c c c c c c c $		17 57 53	14 63 100	41 57 30	38 60 103 45	233	10 6 13	16 33			31 26 39 28	14th " 15th " 16th " 17th "
$\begin{array}{c ccccccccccccccccccccccccccccccccccc$				_					- 1		70	CITY OF ST. CLAIR SHORES 1st Precinct
$\begin{array}{c ccccccccccccccccccccccccccccccccccc$		429	129 23 63	89 74 53	63,00	323 206 265	29 32 32	64 29 71			93 61 101	3rd "
46 44 46 $10q$ 345 32 67 844 19th " 57 14 16 116 197 31 71 108 $20th$ " 68 64 42 50 324 37 35 72 $21st$ " 23 58 61 62 304 14 48 62 $22nd$ " 21 9 108 94 232 39 33 67 62 $23rd$ " 58 43 43 118 292 33 57 90 $24th$ " 31 26 22 35 114 56 55 111 $25th$ " 29 35 143 26 444 70 $26th$ "		639 39 77	94 117 41 27	18 100	37 72 127	306 345 304	44 25 36	53 62 57		······	83 78 98	5th " 6th " 7th " 8th "
46 44 46 109 243 32 57 344 $19th$ " 57 14 16 116 197 31 77 108 $20th$ " 68 64 42 50 224 37 35 72 $21st$ " 23 58 61 62 204 14 48 62 $22nd$ " 21 9 108 94 232 29 33 62 $23rd$ " 31 43 118 292 33 57 90 $24th$ " 31 26 22 35 114 56 55 111 $25th$ 29 86 69 57 243 26 444 70 $26th$		9403	86 58 38	71 56 139	56 63 129	307 207 329	77 20 30	76	/		153 68 70	9th " 10th " 11th "
46 44 46 109 243 32 57 344 $19th$ " 57 14 16 116 197 31 77 108 $20th$ " 68 64 42 50 224 37 35 72 $21st$ " 23 58 61 62 204 14 48 62 $22nd$ " 21 9 108 94 232 29 33 62 $23rd$ " 31 43 118 292 33 57 90 $24th$ " 31 26 22 35 114 56 55 111 $25th$ 29 86 69 57 243 26 444 70 $26th$		50	37 65 90	50 60 70	86 66 37	223 235 2/2-	16 32 14	39 50 41	1		502	14th "
46 44 46 $16q$ 343 32 57 344 $19th$ " 57 14 16 116 197 31 77 108 $20th$ " 68 64 42 50 324 37 35 72 $21st$ " 23 58 61 62 204 14 48 62 $22nd$ " 21 9 108 94 232 39 33 62 $23nd$ " 21 9 108 94 232 39 33 62 $23nd$ " 31 96 23 35 114 66 55 111 $25th$ " 31 26 22 35 114 66 55 111 $25th$ " 29 36 69 57 243 26 444 70 $26th$ "		58	38 41 113	37 21	91 53	376 227 252	21	31 84 25			136	16th " 17th "
29 86 69 59 243 26 44 70 26th "	•	46	44	46 16 42	109 116 50	197 243	32 31	52 77			84 108	<u> 19th " </u>
29 86 69 59 243 26 44 70 26th "		23	58 9 43	61 108 43	62 94 118	204	14 29 33	48 33 57			66	22nd " 23rd "
Comparison Comparison <td></td> <td>31 29</td> <td>26 86</td> <td>69</td> <td>30 59</td> <td>243</td> <td>1</td> <td>44</td> <td></td> <td></td> <td>70</td> <td>26th "</td>		31 29	26 86	69	30 59	243	1	44			70	26th "
		"Es	- 9 - 9	ورص	W J	ંગ્રુ	PEH1	૾ૺૼૢૼૺૢ	2		YOSY	TOTAL SECTION NO. 2 (Totaled in Section 3)
											1	

		UNITED STATE DEMOCRAT				ED STATES SENATO EPUBLICAN PARTY	OR	
NAMES OF TOWNSHIPS AND ELECTION DISTRICTS	PATRICK V. McNAMARA		TOTALS	alvin M. Bentley	DONALD S. LEONARD		TOTALS	
CITY OF FRASER 1st Precinct 2nd " 3rd "	36 136		36 136	8 40	642		14 82 66	
3rd " 4th " CITY OF MEMPHIS CITY OF MOUNT CLEMENS	ə11 38 47		36 211 38 47	40 49 12 31	17 14 18		26 49	
1st Precinct 2nd ''	101 143		 101	32 79	9 103		41. 182	
3rd ''	143 149 74 78	· · · · · · · · · · · · · · · · · · ·	 143 149	111	33 44		144	
5th "	78		 74 78	35 16 24	2		79 18	· · · ·
6th '' 7th ''	1698 137		168 137 86	24 84	48 30		72 114	
8th ''	86		 86	8	19		27 185	
9th " CITY OF NEW BALTIMORE CITY OF ROSEVILLE 1st Precinct	761 98 218		261 98 218	139 68 19	46 15 9		43 18	
2nd "	150		 150	15	9 Ej		31	
3rd '' 4th ''	218 150 203 208 223 242 283 283 283 283 283 283 283 283 283 28		218030832230000074452	2025	494 06 399 8421 02 230		40	
5th '' 6th ''	242		242	35	16 3/		40 38 66 80 37	
7th '' 8th ''	283		283	50 40	30		80 39	
9th "	230		 230	44	18		67 56 50	······································
11th "	197		 197	38	22		50	
12th " 13th "	244	·	 244	28	2/		49 45 34	
14th "	252		 252	22	12		34	
16th "	266		 266	21	23		44	
17th " 18th "	197 244 225 252 143 266 267 176		143 266 257 176	25 33	25		29 44 33 58	· · · · · · · · · · · · · · · · · · ·
CITY OF ST. CLAIR SHORES	5						75	· · · · · · · · · · · · · · · · · · ·
<u>1st Precinct</u> 2nd "	255		 255 283 177	67 41	571 23		92	
3rd " 4th "	283 177 214 193		 171 214	46	23		92 69 108 87	
<u>5th</u> " 6th"	193		 2/4 193 259 295 280	71	6/16 34 33 33 37 37 31 31 31 31		87	
7th "	295		 295	74	25		82 99 69 159 68 70	
8th " 9th "	264		280 264 163	34 122	37		69 159	
10th " 11th "	163		163 310	38	30		69	
12th "	194		 194 190	30	31		61	
<u>13th</u> 14th "	202		 202 293	33	23		56	
<u>15th</u> " 16th"	259 295 280 284 163 264 163 310 194 190 202 293 200		 200	45 75	57361695333701313377713		61 93 56 62 57	······
17th "	244		 244	36	13		49 44	
<u> </u>	144	· · ·	 144 189	63	21		84	
20th '' 21st ''	176 204		176 204	19 63 49 59 36	21 64 20 35		113 79	
22nd ''	165		165 209	36 57	35 15		71 66	
2310 24th "	259 96		 259 96	44	57 38		96	
25th " 26th "	76 204		 96 204	44 79 49	38		81	
TOTAL SECTION NO. 2 (Totaled in Section 3)	1 John		 -				4310	
			٩					.
			 					· ·
			 					·····
			 		+			
			 					· · · · · · · · · · · · · · · · · · ·
			 1					

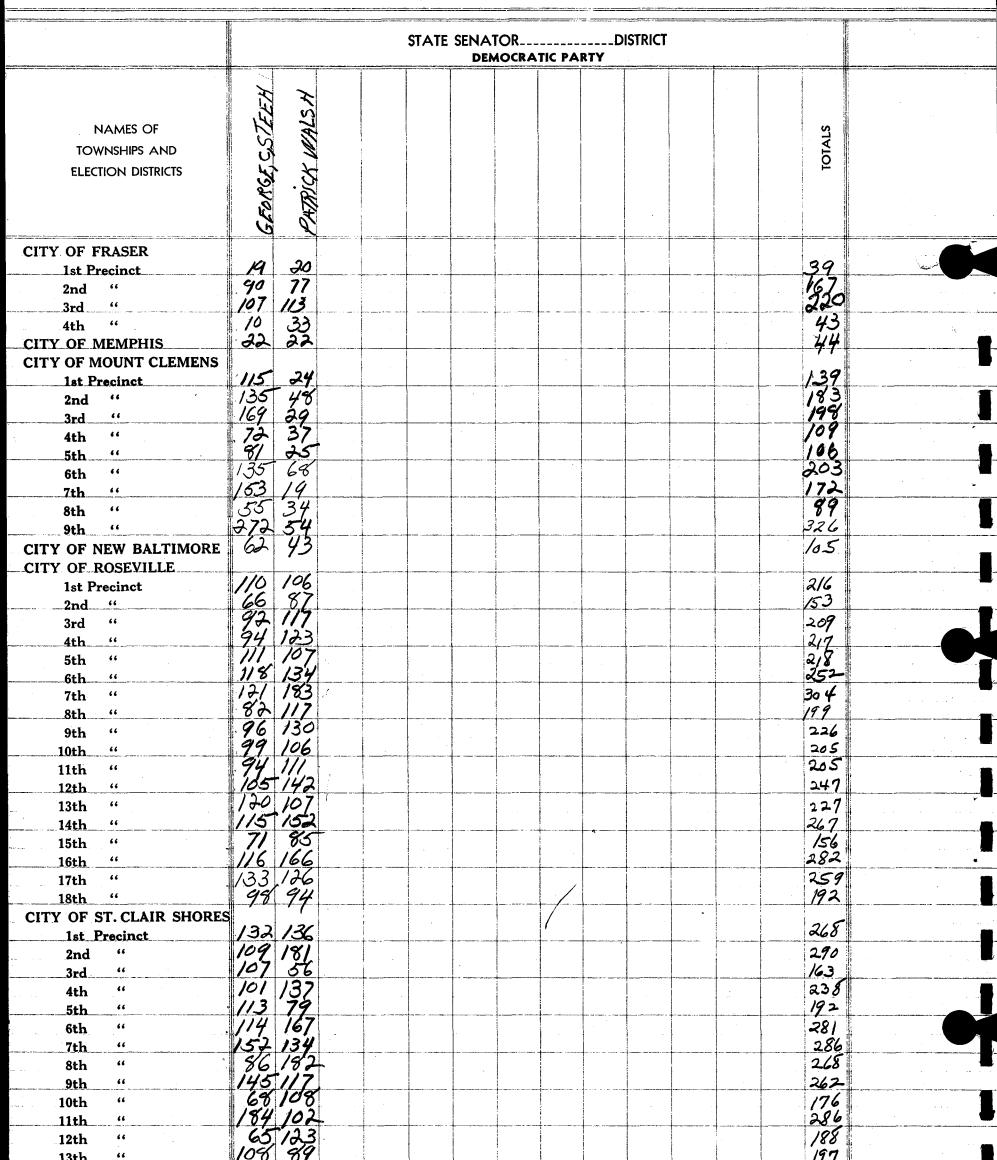
		SENTATIVE IN CONGRESS DEMOCRATIC PAR	1	REPRESENTAT	IVE IN CONGRESS	DISTRICT	
	HENRY J.LESINSKI.S	JAMES, G, O'HARA	TOTALS	RobERT-JMcINDSA		TOTALS	NAMES OF TOWNSHIPS AND ELECTION DISTRICTS
	10		44	12		12	CITY OF FRASER 1st Precinct
	16 35	167 205	183	70 53 24		70 55	2nd '' 3rd ''
	11	4/ 39	44 183 240 57 48	24		24	4th " CITY OF MEMPHIS
				47		<u>47</u>	CITY OF MOUNT CLEMENS
	41 24	91 145 122	132	41		185	1st Precinct 2nd ''
	36 16,	122- 84	158	185 126 82		126 82	3rd *** 4th **
	25 25 36	84 55 174	100	19		14 75	5th " 6th "
······································		174	199 147 88	75 107	ļ	107	7th ''
J	16 88	72	799	29 174		29 174	8th '' 9th ''
	34	80	114	72		72	CITY OF NEW BALTIMORE CITY OF ROSEVILLE
	59	173	232			24	1st Precinct
	39	195	234	27			
	43	178 189	230 232	30		30 37	4th '' 5th ''
•	9954353332617 4357332617 43444569 436	173 148 195 178 189 222 249 176 186 198 181 232 210 240 122 240 122 240 122 240 122 240 1236 167	167 234 230 232 277 232 219 238 224 224 224 224 225 269 267 286 163 296 285 296	2027033477-		27 30 33 4 47 5 4 7 5 7 3 4 1	6th " 7th "
	43	176	219	45		45	7th " 8th "
	52	186, 198	238	43		67 43	9th '' 10th ''
	41	181	222	41		41	11th " 12th "
laipata karitu aran internantiki mangala di anga nagang garang najini yan gana nakan nakan arata. ♥	42	210	202	41		41	13th "
ание станала, полинитали стана с на так анерого. И	46 41	040 122	286	23		23 23	14th " 15th "
	56	240	296	40		35 41 23 23 40 29 44	16th '' 17th ''
	36	167	203	44		44	18th "
	60	2:15	275			61	CITY OF ST. CLAIR SHORE 1st Precinct
	25	287	275 312 179	87		87 62 95 77	2nd '' 3rd ''
	40	2//	251	45		95	4th "
	41	240	281	71		77 71 86	5th " 6th "
	<i>93</i> 30	2/5 287 118 211 133 240 208 244 183 153 163 163 163 182 140 176 205	257 281 301 281 301 280 280 280 280 290 200 200 200 200 200 200 200 200 20	6/ 87 62 45 77 71 86 62 126 61 63 44 74 48 56 117 34 30		62	7th " 8th "
	83	183	266	126	· ·	126	9th "
	129	163	106	65		126 61 65 44	11th "
	28	182	210	44		44	12th '' 13th ''
	26	176	200	48		79 48 56	14th "
n an	39	181	220	36 117		36 117 34	16th "
	94 27	127	154	34		34 38	17th " 18th "
1. 1	52	159	271	77		38 72 67	19th ''
	15	164 131 145	198	58		97 58	21st "
	41 97	145	186	97 58 48 56 89		48 36 89	22nd '' 23rd ''
	42	226	268	89		89	24th " 25th "
	28	90 29	230	<i>101</i> 71		101 71	25th "
	2	82		3	<u> </u>	3 So	TOTAL SECTION NO. 2
	ale for	Seory	13307	Jero Contraction		<u>Š</u>	(Totaled in Section 3)
· ·							
· •							

. |

1

. 5

-



12th ''	80	100	·	ł									180	-	
13th'	109			 ↓									197		
14th "	71	109		ļ									188 197 180 272		
15th	153	119	+	 									272		
16th "	97 148 59	98 64 87 84										4	195 212		
17th "	148	64		 									212		*
18th "	39	01											146	-	· · · 📻
19th	106	84		 ·-·									190		
20th "	63	118											181		
21st ''	109	11		 	÷								186		
22nd "	57	110 80								н. Н		*	167 206		
<u> </u>	126 83 54	167		 ·		<u> </u>									
<u>67111</u>	100	16						-					250		·
	07	45	-	 					•				104		-
26th "	94	100											219		
TOTAL SECTION NO. 2	1449	573	2	 									04		
(Totaled in Section 3)	ן זייט	512				-		·					1/180		·
		1		 	+	<u> </u>					++				
		1													÷ ÷
· · · · · · · · · · · · · · · · · · ·				 											
· · · · · · · · · · · · · · · · · · ·															<u> </u>
-				 										·	
				 		<u> </u>									
				 	ļ	· · ·									
														1 	
				 	ļ										
· · · ·	- 														
		******		 +	+	<u> </u>									

.

			STATE		TOR		D RTY	ISTRICT				
	GARRY THEMBOR										TOTALS	NAMES OF TOWNSHIPS AND ELECTION DISTRICTS
			······································								12	CITY OF FRASER 1st Precinct
	12 73 54									······································	73 59	2nd "
: <u></u>	39	· · · · · · · · · · · · · · · · · · ·				1 1 1. In a second	- Martin Martin - 1 - 1 - 1 - 1		····		25	4th "
	43	maner yanga panapatan ketaran ke ajara		(, , , ,							43	CITY OF MEMPHIS
	29	·····			an - 11 - 12 mil 190 - 16 - 16 - 16			9 PAY 1. 1 Sanahana, chu			29	
	29 117 95			1 1 1 1				11 - 1444 - 1444 - 1444 - 1444 - 1444 - 1444 - 1444 - 1444 - 1444 - 1444 - 1444 - 1444 - 1444 - 1444 - 1444 - 1		1944 - 44 - 1 - 1 - 1 - 1 - 1 - 1 - 1 - 1	29 117 95 46	2nd '' 3rd ''
	46 13 52 73	- 1 2									46	4th '' 5th ''
	52		•		*··						13 57 73	6th " 7th "
	13 19			i				r 1864-00-00-00-00-00-00-00-00-00-00-00-00-00			19 140	7th '' 8th ''
) 	19 140 63		-			e 1 1 2 2 2 2 2 2 2 2 2 2 2 2 2 2 2 2 2		ay laak bahaana yo aang guda			140	9th " CITY OF NEW BALTIMORE
						13 St. chammer.ust. c. page 1	1.5 mm	Pasana at andorrange a		· · · · · · · · · · · ·	24	CITY OF ROSEVILLE
	22										22	2nd '' 3rd ''
	38	and the second s									27 28 38 38 53	4th "
-	53	Man fris - Mingha Fayering and a - and find and a garage					no senterandar - , succes es		Brand- Jacobian a serve	n mel i seven ago-man dari sakato ng Matri dalam u aman	50	5th " 6th "
• .	2428										67 48 58	7th " 8th "
an ann an tar an	58						м (,	anne in Ann Iomraig à la maraigne	a and an		58	9th " 10th "
a (a the embed of decision of the first of the second of the	46 37	and the second						er, erer skernener i oarte.			46 37	10th " 11th "
nga na sa ang ang ang ang ang ang ang ang ang an	40	a nen nen de radio de la composición de cada			i integer profilmation		n maarina (marina a	et a company and a second second			40	12th "
	30	111 MAR -1 -1 1 Kangan - 1 - 2 MAR 197. N					e 1 – Withoused Barry, ages, Tank	gan yan anna a sa			40 30 25	14th " 15th "
	37								n contraction and a		37 37 30	16th "
	46 37 40 40 30 35 30 57										30 57	17th " 18th "
			a for a construction of the second se			1974 : 1974 - 1974 - 1974 - 1974 - 1975 - 19	******		9999 997 97 97 AMBRID 2000 97	 and the property of the property	60	CITY OF ST. CLAIR SHORE
	52	·						N 10., 100, 100, 10, 10, 10, 10, 10, 10, 10,	ang si junya sa sa sa sa sa sa		52	2nd '' - 3rd ''
	91.76	and the second s									79 57 91 76 68	4th '' 5th ''
, and , the second s	68	t and in the set of the second terms of the second terms of the second terms of the second terms of the second					del 1-1 of a phonon of the state of the	dad a - 18		1997 - A.	68	6th " 7th "
	8 79 52 91 76 68 74 55 120 50 50 44 44 74 74 74 74 74 74 74				1 1 1 1		<u>.</u>				74 53 120	7th " 8th "
ן 	120	-						ay 1996 ay 1996 ay 1986 ay 198		Marthart Course and a second state office	120	9th " 10th "
	52	a tang ing ing ing ing ing ing ing ing ing i						anna - V anna Chastaire			52 52 44 74	11th " 12th "
and degree and a start in the start of the star	74	andiga 1 a							4 10-14 10-14 10-14 10-14 10-14		74	12th ** 13th **
						-				,	43 44	14th " 15th "
angel" (1996) - Sangar (1997) -	108 38				1997 - Tana ang ang ang ang ang ang ang ang ang	• • • • • • • • • • • • • • • • • • •			Allen (M. A. Samana and A		108	16th " 17th "
an ann a bhaile an a' bha anns a shu anns a' shu a bhail a bhaile an	36	na di tati tempi ana yang perandeker anakar kan			u p is is series an an e man		n dan se tê merî ye niş e sama sa sa s	1. f gente e ne. 1 f an ant de			36	17th (1)
	36 7/ 89 55 40 55 75 96 62	We Fund a sub-									43 49 109 30 36 71 53 40 53	19th " 20th "
ana ama a ana ana ana ana ana ana ana an	35	1		a			, WM-147, 1, 17-2, perce. (6.10)	* A. 1. APPENDING 1	de		53	21st " 22nd "
nan 1990 - anno non una una como como non estas e como	55										53	22Ha 23rd "
	75 96										73 96 67	24th " 25th "
	62										62	26th "
	37 A.A.					, 19 0 - 2 Mar And And -	ener und enternanten en en	a miniatano - ao (₁₀ , 11 , 1			3299	TOTAL SECTION NO. 2 (Totaled in Section 3)
		-										· · · · · · · · · · · · · · · · · · ·
		, programmer a final star and the second										
ույնացիտություն է հետուց այնպեստելու տես ե		1.500 et es es estas i son a composition de la		[11175 - 14 - 12 - 14 - 14 - 14 - 14 - 14 - 14	-	anton () ay a company			аланан алан талан та 1 1 1 1 1 1 1 1 1 1 1 1 1 1 1 1 1 1 1	
				• • •		, , ,						
			1									
n na sana may kana kata sana sana mana kata sana kata sa				1 Ipange palaa con					1			

STATEMENT O	F	VOTES ,	GENERAL	PRIMARY	ELECTION,	TUESDAY	AUGUST	2nd	. 1960

	Representa			ature RATIC P	ARTY	District			State Legislature REPUBLICAN			_District	
NAMES OF TOWNSHIPS AND ELECTION DISTRICTS	LEO, A, MANTOWSKI	WILLIAM POMANO	JACK.L. WARD	FRANK ZAGAISKY		TOTALS	MELVILLET BAKER	7. 15	•			TOTALS	
CITY OF FRASER								· · ·					
1st Precinct 2nd "							+++++++++++++++++++++++++++++++++++++++			_	-		
	L						1	· · · · · · · · · · · · · · · · · · ·			ļ		
4th "													
CITY OF MEMPHIS CITY OF MOUNT CLEMENS	<u> </u>						++				+	 	E .
1st Precinct		-					ļ						
2nd ''													
<u> </u>									<u> </u>				
5th "	· · ·				<u> </u>		1				 		
6th "							The second secon					:	
<u>7th</u> " 8th "							#	·					
9th "						·						1	
CITY OF NEW BALTIMORE													
CITY OF ROSEVILLE 1st Precinct	ļ		I					·	·		+		_
Ist Precinct 2nd "													ан салан салан Салан салан сал
3rd ''													
4th " 5th "	<u> </u>								·			<u>├</u>	
6th''						·							
7th "													
<u>8th</u> " 9th "	· · · · ·												
<u>10th</u> "	ļ		+~~						(· · · · · · · · · · · · · · · · · · ·				
11th " 12th "		a mana sa						}					
<u>12th</u> " 13th "	├ ──							1	۱ <u>ـــــ</u>		+		
14th "						·		i					
15th " 16th "									1				· · · · · · · ·
16th " 17th "	 					 			 		+		•
18th "													
CITY OF ST. CLAIR SHORES 1st Precinct						: :	and the second second second	1					
2nd "									<u>├</u>				
3rd ''								l			+		
4th " 5th "		a to a dealer of	8-1 					t l					
6th "	¥							+1	├		-+		
7th "													
8th " 9th "	a na serie de la constante de la c	Anno John Mar				, Z							
9th " 10th "	+							<u>├</u>	├ ┿────┤			++	t diama di tanàna diama
11th "	· · · · · · · · · · · · · · · · · · ·								·			: 	
12th "	y	1		1	i		-1 i	' I	•		ł .	1	Ni la

11611					
12th "					
<u> </u>		 	· · · · · · · · · · · · · · · · · · ·		4
14th " 15th "					
16th "		 			
17th "					
18th "					
<u>19th</u> "	· · · · · · · · · · · · · · · · · · ·	 	1 1		
20th "					
21st "		 		·····	
22nd "					
23rd "	· ·	 			
24th " 25th "					
		 +			
26th "					
TOTAL SECTION NO. 2 (Totaled in Section 3)					
					· · · · · · · · · · · · · · · · · · ·

V V 8 6	2 2 2 2 2 2 2 2 2 2 2 2 2 2 2 2 2 2 2	PHILIP PIZZO	# 1 FAMK D.SPYBROOK	RATIC PART	TOTALS	ROBERT, GRWEN	REF	Legislature PUBLICAN	PARTY	TOTALS	NAMES (TOWNSHIPS ELECTION DIS	AND
	- 28 - 69 - 162	0.1.40 0-1.0	7 71 44	· ·	44					TOTALS	TOWNSHIPS	AND
	28 69 142 27	9 37 30	7 71 44			1	1					
¥\$6	27				. 177	12				12 72 59	CITY OF FRASER 1st Precinct 2nd "	
N 86			17		236 52					24 26	3rd " 4th "	
											CITY OF MEMPHI CITY OF MOUNT (1st Precinct 2nd ''	
											<u>3rd ''</u> 4th ''	
											5th " 6th "	
											7th "	
· · · · · · · · · · · · · · · · · · ·											8th " 9th " CITY OF NEW BA CITY OF ROSEVIL	
	165	- 44	44	r .	253	26 .	F			26 22	1st Precinct	<u>, 1, 2, 1, 2</u>
· · · · · · · · · · · · · · · · · · ·	192	35	47890 522711 866 6551 437 1250		256	2629967702009119449713000				29	3rd "	
	90	86	85	•	245	37				36 37 51	5th "	· · · ·
. <u></u>	254	46	71		37/	5770				31 70 57	6th " 7th "	
	157	55	78		254	60				60	8th " 9th "	· · · · · · · · · · · · · · · · · · ·
	177 \$3	35 38	56		268	49				60 49 41 39 44 29 47 41 30 50	10th " 11th "	
	141. 161	15 44	135 81		29/ 286	39				39 44	12th " 13th "	
	101	64 19	124 83	4 ed e e - e - e - e - e - e - e - e - e	247 29/ 286 289 /67 342 308 211	29 27				29 27	14th " 15th "	
	232	33 47	77		342	4/				41 30	16th " 17th "	
······································	154	7	50				1			1	18th " CITY OF ST. CLAI	R SHOR
.* 					284	37091723803956599791				63 79 60	1st Precinct 2nd "	
	134	38	61 31		203	60				60	3rd ''	
	100	60 59	31		267	772				71 72	4th " 5th "	
	207 148 134 150 107 214 197 115 160 954 124 124 124 124 124 124 124 124 124	3836536252997776	43717619673744352472	· · · ·	309 318	73 78				91 72 73 78 60 123	6th " 7th "	
To balance and the second s	115 160	128 65	68 77		311 302	60				60 173	8th " 9th "	
	95 124	72	23		190 370	59				595529	10th " 11th "	
	124	34	44		207	50				52 79	12th '' 13th ''	
	94	67	33		194	47				47	14th " 15th "	
un un de la companya	144	42	32		2/3 2/8 23/	37 112 35	_			47 43 113 35 87 58 7 58 7 58 56 7 58 56	16th " 17th "	
	110 107	57 35	27		164	35				20 35	17th " 18th "	
	154 73	35 67	32 52 27		221 192	35 68 87 58				68 87	<u>19th</u> " 20th "	
	135	58 44	27 39		220	58	· · · · ·			58 48	21st " 22nd "	angeningangan pangangan kati yang mangangan
	77 184	104 50	39 40 43 21	· · · · · · · · · · · · · · · · · · ·	189 221 277	48 56 79				56 79	23rd '' 24th ''	
	131	11	21 47		239	99				79 99 64	25th " 26th "	
4		61 2 ²⁹⁶			~ 59 . nt	2004				2	TOTAL SECTION (Totaled in Section	
			·' / `		1/4-rt	<i>₽</i>				Ş	• •	
												·
ana ana sina na manang ang sina ang sin				278,297,207,007,007,007,007,007,007,007,007,00			nund 1 Varia biologisti		a dana di ar indi kanangan da sa sa sa sa sa sa sa	992		-
n an											r.	

.

	Represen		State Legis		3		District	Represei			slature=			District	
NAMES OF TOWNSHIPS AND ELECTION DISTRICTS	RAMONDJ. APLEX P	i	DEMOC		PARTY		TOTALS	TAMES.P. ROSSO	N. SANBORN	5		PARTY		TOTALS	
CITY OF FRASER								<u>'3</u>	<u> </u>	1					
<u> </u>			-	••••••••••••••••••••••••••••••••••••••											
3rd " 4th "	· · ·										· · ·				
CITY OF MEMPHIS CITY OF MOUNT CLEMENS	_36						36	7	29					47	
<u> </u>	43 137 138						<i>43</i> 137	20 55	27 47 67	4				51 219	
<u> </u>	138 71			•			137 138 71	20 55 64 18	67 48	4 117 33 24				164 90	7
5th " 6th "	61 144					· · ·	61 144	7 32	14	6 34				27 83	
7th '' 8th ''	116						116	63	52	17			 -	126	÷ •
oth 9th "	116 84 272 68			,			84 272	62 35	16 67 35	10	•			32 211 87	
CITY OF ROSEVILLE	00			•			68			17.			· ·	07	
1st Precinct 2nd "				-	<u>.</u>							· · · · · · · · · · · · · · · · · · ·			· · · · · · · · · · · · · · · · · · ·
3rd		s.	· · · ·	,	v									1	
5th " 6th "															į.
7th " 8th "			•								· · · ·				· · · · · · · · · · · · · · · · · · ·
9th " 10th "					.•.										
11th " 12th "									:	s.					
13th " 14th "			ل ور` 		•		-						·		
15th " 16th "	• -	-		,										1	
17th "					· · ·					- *		· · · · ·			· · · · · · · · · · · · · · · · · · ·
CITY OF ST. CLAIR SHORES					-						· · ·	-			
1st Precinct 2nd "								<u>.</u>				 			
<u> </u>					· · · ·			· · · · ·							• • • • • • • • • • • • • • • • • • • •
5th " 6th "		 													
7th " 8th "		· · · ·													J
<u>9th</u> " 10th"			· · · · · ·				-								
<u> </u>											 				
<u> </u>		,								5 					
<u> </u>													<u> </u>		
17th " 18th "			- 	·	· · ·				· · · · · · · · · · · · · · · · · · ·						A D
19th " 20th "															
20th 21st '' 22nd ''			· · · · · · · · · · · · · · · · · · ·			; 	· · · · ·							1	
22nd ** 23rd ** 24th **							-			 			· ·		
25th "							• •								· · · · · · · · · · · · · · · · · · ·
20011					ļ		0	210		• • •	·				
TOTAL SECTION NO. 2 (Totaled in Section 3)	en V	· · ·					20 20	369	419	349				1131	
	Voi -					_			· · ·	- v-					
									· · · · · · · · · · · · · · · · · · ·			· · · ·			
· · · · · · · · · · · · · · · · · · ·							:							•	· · · · · · · · · · · · · · · · · · ·
· · · ·			 				•				-			· ·	· · · · · ·
							· · ·		-		ļ				
			: 	<u> </u>	 -		• • •								

	PROSECUTING ATTORNEY DEMOCRATIC PARTY							G ATTORNEY An party			
	TEHN B. BRUFF	50	KPARRIS	\$	IOIALS	FRANKL.LANSON			TOTALS	NAMES OF TOWNSHIPS AND ELECTION DISTRICTS	
	29 81 118 32 16	53825	60 45 1 18	12 38 72 17 6	52 192 243 52 45	11 74 60 26 48			11 74 60 26 48	CITY OF FRASER 1st Precinct 2nd " 3rd " 4th " CITY OF MEMPHIS	
· · · · · · · · · · · · · · · · · · ·	131	1	28	31	216 211	37		· · · · · · · · · · · · · · · · · · ·	37 158	CITY OF MOUNT CLEMENS 1st Precinct 2nd ''	
	53254	262607869	221233923	68 100 47 18 72 77 39 98 28	201 126 176 245 189	15 66 13 56 93			115 66 13 56 43	3rd '' 4th '' 5th '' 6th '' 7th ''	
	46 47 112 45	20	9 23 31	39 98 28	115 358 116	22			22 158 62	8th ''	
	121 32 71 77	2203	83104 127 127	29 21 56 90	253 169 262 250	25 27 37 37	· · · · · · · · · · · · · · · · · · ·		25 2-1 27 39	1st Precinct 2nd ''	
	23773468440871607	28 14 27	30 161 205 81	31 37 71 56	251 275 355 225 747	37 57 70 48			31 70 48 60	5th " 6th " 7th " 8th " 9th "	
	50 38 137	300 000	113 136 46 61	47 51 830	245 237 27/ 257	45 41 41 412			45 41 41 42	10th " 11th " 12th " 13th "	
	76 30 107 119 39	20368442565656327	107081017366125703	29 27 59 37 37 75 29 47 58 53 39 7 58 53 19 39 7 36	/69 262 250 251 275 355 225 242 242 243 245 237 27/ 257 257 257 257 257 284 770 334 290 205	2797770805444232335		· • • • • • • • • • • • • • • • • • • •	2797 233570 40 40 41 41 42 25 31 52	14th " 15th " 16th " 17th " 18th "	
								•		CITY OF ST. CLAIR SHORE	
	107 129 128 79	121166	90 48 123 166	76 59 67 113	285 247 304 384	48 71 73 83		· · · · · · · · · · · · · · · · · · ·	63 85 57 98 71 73 83 59 131 61 59	4th " 5th " 6th " 7th " 8th "	
	140 950 799 1299 707 588 44339 81 48	18 15 10 11 23 14	706508367220055213	108 83 71 76 59 67 113 128 98 82 122 122 124 129 124 129	3/8 333 2/7 360 244	6357 987123359 131 61 95 45 2 47 2 120		· · · · · · · · · · · · · · · · · · ·	- 09 131 61 59 45	9th " 10th " 11th " 12th "	
	63 33 81 81	23 14 8 12 24	65 107 91 37	20	245 2/8 334 259 264				457247752038	13th " 14th " 15th " 16th " 17th "	
	32 86 80	1510916134	41 71 55 23 58	57 68 94 94 59 59 84 77	186	38 78 95			38 78 95 63		
	67 45 72 39	11 9	69	84 77 276 67 67	228 243 330 121 268				55 60 80 49	22nd " 23rd " 24th " 25th " 26th "	
	90 4501	13 51		61 1 ³ 4	~68				68 19 28	TOTAL SECTION NO. 2 (Totaled in Section 3)	
		X.	N			•					
				-							

		NA		ERIFF						HERIFF					
	_	<u> </u>	EMOCR		ARTY		REPUBLICAN PARTY								
NAMES OF TOWNSHIPS AND ELECTION DISTRICTS	HARLEY ENSIGN	LAW RENCE ON				TOTALS	WILLIAM S. SUMMER						TOTALS		
CITY OF FRASER	36					36	15						12	· · · ·	
1st Precinct 2nd "	160					160	13 66			· · ·			13 66		
<u> </u>	707 40					20T 40 44	60 25						60 25		······································
CITY OF MEMPHIS CITY OF MOUNT CLEMENS	44						46						46		
1st Precinct 2nd "'	110					110	34 141						34		. 1
<u>3rd</u> " 4th "	123 187 112					173 187 112	141 105 54						141 105 59 18		
5th "	112 69 203					112 68 203	18						18	· · · · -	
7th ''	170					171	78						54 78		
8th '' 9th ''	3/5		· · · ·			97 315	78 26 159						26 159		······
CITY OF NEW BALTIMORE CITY OF ROSEVILLE	131					131	55		-				53		
1st Precinct 2nd "	201 130					201 130	25	-					25		
3rd '' 4th ''	173	ang a na 2000 - 1 600 1 1 1 1 1 1 1 1 1 1 1 1 1 1 1 1 1				173 199	26						26		
5th "	130 173 199 197 211 292 197 198 195 194 217 217 217 240 136 277			· · · · ·		130 173 199 197 211 292 199 199 199 199 194 217 240 136 233 185	3Z						19 23 35 64 5 3 34 42 5 7 3 5	· · · · · · · · · · · · · · · · · · ·	
7th "	292					292	61						61	······	
<u>8th</u> " 9th "	198				······	198	38			Free-management and only only on the Re-	· -		58		
<u> 10th " </u>	195					195 194	50 37						38 37	· · · · · · · · · · · · · · · · · · ·	
<u>12th</u> " 13th "	217					217 217	42 43						42 43		
<u>14th</u> " 15th "	240					240	26						26		
16th "	277			n		277	37						37	· ·	· · · · · · · · · · · · · · · · · · ·
18th "	233					185	51						51		
CITY OF ST. CLAIR SHORES 1st Precinct	225	•				225	61		· ·				61	· · · · · · · ·	/
2nd " 3rd "	269 161 218 171				n	269 161 218 177 234	61 79 59 91 68 68 77			-			79. 5 9		
4th " 5th "	218 177					218 177	91 68	an .					91		
6th " 7th "	234 258 262					234	68	· ·· ·					68		
8th " 9th "	262			· ·		262 247	58						799667032788883047032		
10th "	247 158 283			· · · ·		158	58 133 67 59	;				19 m	62		·····
<u> 11th "</u> 12th "	184					184 175	59 48 68		· · · .				48		
<u>13th</u> 14th "	184 175 178 243		1 0 1			175	68 48				· · ·		68 48		
<u> </u>	185					243 185	48 53 110				<u> </u>		53 110	•	<u> </u>
<u> </u>	213					2/3 122	34						34 37		
<u>19th</u> 20th "	145 213 122 161 166 162 142 208					161 166	70 93						70		
<u>20111</u>	162					162	62						62		
23rd "	208					142 208	62 44 59						44 59		· · · · · · · · · · · · · · · · · · ·
24th " 25th "	J23 82 185			-	•	223 82 185	78	-					78	-	
26th "							65	-					65		
TOTAL SECTION NO. 2 (Totaled in Section 3)	10638	1	· · · · · · · · · · · ·			12 A	3410						3410		
									·			· · · · · · · · · · · · · · · · · · ·	· · · · · · · · · · · · · · · · · · ·	,	
										-				-	• • • •
· · · ·															·····
1 	#										+				

12

.


.

		OUNTY CLERK OCRATIC PARTY		COUNTY CLERK		
A PUTHUR I MILLER	en al color de la color de La color de la c	IOIALS	MINNA GINGRICH		TOTALS	NAMES OF TOWNSHIPS AND ELECTION DISTRICTS
21 90 127 22 12	22	42 17 0 225 44 48	9 60 47 21		4 60 47 21	CITY OF FRASER 1st Precinct 2nd " 3rd " 4th "
67	36 60	. 127	36		44 36	CITY OF MEMPHIS CITY OF MOUNT CLEMENS 1st Precinct 2nd ''
65 63 39 41 44 60	76 42	198 182 115 83 221	139 106 62 15 41	· · · · · · · · · · · · · · · · · · ·	139 106 62 15 41	3rd '' 4th '' 5th '' 6th ''
24 150 44	177 117 69 180 63	177 93 330 107	75 23 146 54		41 75 23 146 54	7th '' 8th '' 9th ''
		224 /62	· · · · · · · · · · · · · · · · · · ·		17	CITY OF ROSEVILLE 1st Precinct
111 104 121 117 152	95 95 94 10 134 169 101 100 125 107 100 127 110 149 64 167 119 120	205 222 222 251 321	17 16 23 24 24 36 57 36 57 36 57 36 37 43 30 29 29 24 27 24 30 29 29 27 21 31 18	τ	12223534333223	4th " 5th " 6th " 7th " 8th "
96 130 86 113	101 100 125 103 127	197 230 211 216 243	37 46 30		3462030	8th " 9th " 10th " 11th " 12th "
157 96 130 86 113 116 121 127 89 123 140 66	110 149 64 167	251 321 197 230 211 216 243 231 271 153 290 259 186	27 21 31		1921182	13th " 14th " 15th " 16th "
	1 1		42		60	17th " 18th " CITY OF ST. CLAIR SHORES 1st Precinct 2nd "
117 95 140	176 67 145 54	268 295 184 240 194	14 51 72 72		741920431	3rd " 4th " 5th " 6th "
171 78 148 65	110 176 67 145 54 124 181 126 181 126 181 126 133 95 123 100	295 - 259 273 /83	60 14 51 99 70 74 53 70 74 53 70 74 53 70 74 53 70 74 53 70 74 53 70 74 53 70 74 59 74 59 74 59 74 59 74 59 74 59 74 59 74 59 74 59 74 59 74 59 74 59 74 59 74 59 74 59 74 59 74 59 74 59 74 59 74 75 75 75 75 75 75 75 75 75 75	· · · · · · · · · · · · · · · · · · ·	74 53 131 60 59	7th " 8th " 9th "
197 58 103 63	100 133 95 123	297 191 198 186	59 42 67 48		59 42 67 48 50	12th "
. 190 96 165 73 134	122 57 80	270 2/8 222 153 208	00 110 34 33 71		110 34 33 71	16th " 17th "
58 125 85 143 88	118	169 205	39 54		40 7 99 5 99 5 80 80 80 80 80 80 80 80 80 80 80 80 80 8	20th " 21st "
53 96	47 121	256 102 217	80 98 65	······································	80 48 65	24th " 25th " 26th " TOTAL SECTION NO. 2
5 CARA	Le 21te	[29 ^{[2}	31 31		n) ((Totaled in Section 3)
n 						
					a (1997)	

							COU				
NAMES OF TOWNSHIPS AND ELECTION DISTRICTS CITY OF FRASER	LYNN WUALEN	EDWARD BREITE	HARRY DIENL		TOTALS	WILLWAM, H. Col.BX	- V			TOTALS	
	<u>35</u> 151			· · · · · · · · · · · · · · · · · · ·	35 157	31	3			13 79	
3rd " 4th " CITY OF MEMPHIS CITY OF MOUNT CLEMENS	204 40 47				204 40 47	40 7 28	21 18 16			61 25 44	
1st Precinct 2nd '' 3rd ''	97 166 153				97 166	20 32 81 11	16 132 39 53			44	
4th '' 5th '' 6th ''	93 64 174				166 153 93 64 174 130 96	11 1155	50			120 64 15 65	
<u>7th</u> '' 8th '' 9th ''	127 86 293				130 96 293	63	21 19 45			86 24 162	
CITY OF NEW BALTIMORE CITY OF ROSEVILLE	91 204				293 97 204	45	19			64 28	
<u>2nd</u> " 3rd "	145 191 191				145	17 20	16			21 30	
4th " 5th " 6th " 7th "	202 234 290 183 218 209				145 191 191 202 234 202 183 290 257 207 207 207 207 207 207 207 207 207 20	12123936216640	40,915,222,03,94,462			37 38 57 75	
<u>8th</u> " 9th "	183	- · · · · · · · · · · · · · · · · · · ·			183 218	26	2/			47	
	207	•.			207 225	26	33 19 26			54 45. 42	
13th " 14th " 15th "	251				220 251	24	16			40 32	
16th " 17th "	140 275 746 185			· · · · · · · · · · · · · · · · · · ·	275	14 21 21 29	1320		· · · · · · · ·	27 41 3.5	
18th " CITY OF ST. CLAIR SHORES		•								3.5	
2nd " 3rd "	225 263 149				225 263 149 205 163 227 241 241 241 225	52499128749	12 573 635 49			66 81 62	
4th " 5th " 6th "	205 163 227		···	-	205 163	36	63	-		81 62 99 76	
7th " 8th "	249				241 248	17	47 10 41			77 84 60	
9th " 10th " 11th "	225 146 269 170 171				275 146 369	110 17 49	41 25 45 10 34	·		60 135 62 59	· · · · · · · · · · · · · · · · · · ·
	170				170	18 64				52 71	
14th " <u>15th "</u> 16th "	165 246 190				165 246 190	5230	35 97 87			50 51 130	
<u> </u>	204 116 169				204 116 169	15	12 20			130 42 35 77	
<u> 19th ''</u> 20th '' 21st ''	148		·		169 148 156	52 35	25			77 96 58	J
22nd '' 23rd ''	156 136 188				136 188	46 71 48	29			50 55	
24th '' 25th '' 26th ''	222 79 177				222 79 177		58 23 47			79 102 67	
TOTAL SECTION NO. 2 (Totaled in Section 3)	s x l		3							3670	
			· · · · · · · · · · · · · · · · · · ·							-	
		No. 199									
											· · · · ·

.

		REGISTER OI				STER OF DEEDS		
	AR POR BURR		TOTALS	BERTHA.M. BREW	EARL A. M.TCHELL		TOTALS	NAMES OF TOWNSHIPS AND ELECTION DISTRICTS
								CITY OF FRASER
	30	14	44	- 8 - 19]		15	1st Precinct
-	<i>30</i> <i>138</i> <i>151</i> <i>26</i> <i>31</i>	48 25	186 226	19	52 34		71	2nd '' 3rd ''
	131	D H		27 6	20		61 26	4th "
	31	13	47 44	16	29		45	CITY OF MEMPHIS
								CITY OF MOUNT CLEMENS
and a fair, in the region of the second s	95 134	30	125	36	6		42	1st Precinct
	134	45 37	179	48 91	10		120	2nd '' 3rd ''
	144 83	31.		24	29 42		66	4th "
	64	28	11/1 / 2	14	3		/7	5th "
	114	28 25 20	189	17	41/27		58	6th ''
• · · · · · · · · · · · · · · · · · · ·	114 144 52 264	20	164	66	27			7th "
	52	40	9,2	99	20		27 157	8th '' 9th ''
	88	52 24	11 2	48	14		62	CITY OF NEW BALTIMORE CITY OF ROSEVILLE
	182	47	229	14	11		as	1st Precinct
·	104	46	150 226 219 225 263	5	14			2nd "
	104 148		.226	536	14690644093332222143246		04000000000000000000000000000000000000	3rd "
		64	219	6	29		33	4th " 5th "
	153 171 189 256 134 167 161 173 184 190 114 202 134	39	225	10 11 26 10	0-0 46		54	6th "
an a	256	64	320	26	44		70	7th "
	134	75	320 209	10	36		46	8th "
	167	58	225 22/	21	39		60	9th " 10th "
n an ann an talain an talain talain an ta	161	60	22/	29647015	33		40	10th " 11th "
	15	47	222 238	10	24		IS	12th "
ĸ	184	49	233	17	22		.39	13th "
	190	81	233 271	10	21		31	14th "
	114	38	152 297	11_	14		25	15th " 16th "
	220	77	297	5	37		<u> </u>	16th '' 17th ''
	124	6	269 195	11 6	46		33	18th "
					70			CITY OF ST. CLAIR SHORE
	204	58	262	53	11		64	1st Precinct
	139	139	262 278 166	10	72		82	2nd " 3rd "
1996 - Mariel Marine, and an and a second state of the	130	36	166	39	22		0	3rd '' 4th ''
	177	31	250	10	The second		64 801 961 971	5th "
	139	58 139 36 86 31 107 60 117 69 80 46 88	230 196 266 275	109158607869	72281285354534		72	6th "
	215	60	275	50	31		Z7	7th "
	135 197 92 243	117	2.52 266 172 289	7.	57		64	8th "
	197	67	266	88	42		130	9th " 10th "
	74	46	172	20	27		59	10th "
an a	010	88	183		48		1-2	12th "



		AUDITOR					
	DE	MOCRATIC PAP	RTY	REP	UBLICAN PARTY		
NAMES OF TOWNSHIPS AND ELECTION DISTRICTS			TOTALS			TOTALS	
CITY OF FRASER 1st Precinct							
2nd " 3rd "							
4th " CITY OF MEMPHIS CITY OF MOUNT CLEMENS							
<u>1st Precinct</u> 2nd ''				•			
<u> </u>							
5th " 6th "							
7th '' 8th '' 9th '' CITY OF NEW BALTIMORE CITY OF ROSEVILLE							
1st Precinct 2nd " 3rd "						5,	
4th " 5th " 6th "							
7th " 8th "							
9th " 10th "							
11th " 12th "						· · · · · · · · · · · · · · · · · · ·	
13th " 14th " 15th "					· · · · · · · · · · · · · · · · · · ·	•	
<u> 16th " </u>							•
18th " CITY OF ST. CLAIR SHORES 1st Precinct	· · · · · · · · · · · · · · · · · · ·						
2nd " 3rd "							
4th " 5th "						-	
6th " 7th "				-			
8th " 9th "					· · · · · · · · · · · · · · · · · · ·		· · · · · · · · · · · · · · · · · · ·
10th " 11th " 12th "		· · ·					
12th " 13th " 14th "							
14th 15th " 16th "							
17th " 18th "							
19th " 20th "						•	
21st " 22nd "							
23rd " 24th "							
25th " 26th "							
TOTAL SECTION NO. 2 (Totaled in Section 3)							
						· · · ·	
					. گ		

	FRANK.E. LOHR	EDWARDA.RicKEY	5. W/ELSH	TOTALS	T. Bollic		TOTALS	NAMES OF TOWNSHIPS AND
		EDU	Thomas S. W.		DAVIELI		2	ELECTION DISTRICTS
	15	15	18	48	12		12	CITY OF FRASER 1st Precinct
	42	37 32	105	184	74		74	2nd "
	42520	50 10	17	241 47	57 24		57	3rd " 4th "
	19	6	20	45	24 42		42	CITY OF MEMPHIS CITY OF MOUNT CLEMEN
	79	16	42	137	36		36	1st Precinct
	79 112 118	16 33 10	57 70	202 198	151		151	2nd '' 3rd ''
	70 27	12 27	37	119	66		66	4th "
	152		40	74 235 175	57		17 52	6th "
•	152 112 118 188	16 21 29	42	175	86 20		86	7th '' 8th ''
		.52	105	345	151		151	9th ''
	42	16	60	//8	59		59	CITY OF NEW BALTIMOR CITY OF ROSEVILLE
	61		103	241	19		19	
	6265795426212664855938	763783303597774069603	81 145 109 137 153 122 93 149 149 160 90 126 91 111 165 95	24/ 167 235 242 254 254 254 254 254 244 236 237 250 264 290 165 328 288 288 206	190723259262933949222		1072929999427914022787	2nd '' 3rd ''
	55	78. 88	109 137	242	32		32	4th " 5th "
	95	30	153	278	52		52	6th "
	742	155	93	220	57		42	7th " 8th "
	56	39	149	244	52		52	9th '' 10th ''
	46	87	104	237	31		31	10th " 11th "
~	86	24	160 90	2-70 2/2	34		34	12th " 13th "
· · · · · · · · · · · · · · · · · · ·	58	106	126	290	32		32	14th "
~	45	6%	71	165	37		37	15th '' 16th ''
	43	80	165	288	2-8 47		28	17th " 18th "
						· · · · · · · · · · · · · · · · · · ·		CITY OF ST. CLAIR SHOR
•	26	66 79	267 263	359 365 230 308 254 339 410	65		65	1st Precinct 2nd "
	41	57	132	230	61		61	3rd " 4th "
	06 17	81	013	254	45		77	4th " 5th "
	224315638040613139	69759195655948	267 263 132 213 156 186 271 229 239 239 239 170 192 154 190 141 275	339	637 61475 6625 1391 6625 1391 6160 1748		65 72 975 66 75 66 75 53 59 61	6th " 7th "
	28	85	229		100		53	8th "
	70 24	56	239 170	363 246	130		130	9th '' 10th ''
	18	159	192	369	61		61	11th " 12th "
	16 31	48	190	344 365 369 354 254 254 234 361	46 70		46 70 47 48	12th '' 13th ''
	12	81 U 7	141	334	47		47	14th " 15th "
	40	47	173	760	105	1977 - 19	105	16th "
	40 20 16 38	47 57 35	016 159	295 710	33		336	17th " 18th "
	38	28	202	268	36		68	19th "
	16 21 25	35 62	176 182	227 265	62		62	2011 21st ''
	25 14	28	178	831 258	45 57		45	22nd '' 23rd ''
	34		173 263	338	77		77 99	24th "
	17 17	25 50	79 217	121 284	99 65		99 65	25th '' 26th ''
				•			لى كىرى	
1	<u> </u>				h			
· · · · · · · · · · · · · · · · · · ·		1 1 1 1 1 1 1 1 1 1 1 1 1 1 1 1 1 1 1	- m · · · · · · · · · · · · · ·			······································		
			· · · · · · · · · · · · · · · · · · ·					

CORONERS DEMOCRATIC PARTY														
				À	DE	MOCRA	TIC PA	RTY						(
NAMES OF TOWNSHIPS AND ELECTION DISTRICTS	HARDLD, G. LADCKINAND	GERALLA, GARES	CAYMONING MARKLE	WALTER V.SKUPNY									TOTALS	
	WV//	GER	Paki -	NØ1			 							
CITY OF FRASER	20	911	المرز										64	
1st Precinct 2nd ''	29 48 65	14 40 28	15 113	6 30								<u>د</u>	3/	
3rd "	65	28	124									3	3 [16	
4th "	17	4	14	99 25			ha					6	60	······································
CITY OF MEMPHIS	17		14 29	14								6	;7	
CITY OF MOUNT CLEMENS		7.									-	مر ا	*~	
1st Precinct	71	33 90 54	70 122 150	817			·	<u> </u>				/	83- (83	
2nd '' 3rd ''	53 55	90	100	17		-				ł		0	80	• • • • • • • • • • • •
<u> </u>	1/2	24	730	29 18			l 	<u>├</u>	·+				100	•
4th ** 5th **	42 28	43 32	48	14									22	· · · · · · · · · ·
6th ''	44	110	129	17			<u> </u>				• •		00	
7th ''	46	76	131	19								2	-72	· · · · · · · · · · · · · · · · · · ·
8th ''	44 46 47	110 76 36 126		15 39								1-	54	
<u>9th</u> ''	134	126	56 1 <u>93</u>	39.			ļ	ļl					92	.
CITY OF NEW BALTIMORE	48	33	37	24								1	62	······································
CITY OF ROSEVILLE	+ 17 +		di	<u>, , , , , , , , , , , , , , , , , , , </u>		++	ļ							
1st Precinct	165	46	86	54								7	357	
<u>2nd</u> '' 3rd ''	58 67 129 169 89	4439996220	Ph	23 74		+	 	 	L			2 2	00	
3rd " 4th "	120	39	140	105	-						ł	4	53	
4th ** 5th **	169	59	61	40		-	ļ		<u></u> ⊦			J 	53	
6th "	89	76	61 136	466733			· · ·	Ľ			-	3	67	
7th "	184	22	157 49	107					1			4	170	
<u>8th</u> "	138	12	49	83			ļ	<u> </u>				ð	182)
9th "	153 97	50	56	52			-					3	18	· · · · · · · · · ·
<u>10th</u> "		54	116	37	·	+	ļ	<u> </u>					04	
11th "	88 133	12	106	98				-	-			Do Do	304 354	• • • • • • • • • • • • •
12th " 13th "	142	22	51	94			ļ	<u> </u>	+			<u>ہ ا</u>	~	
13th "	142 90 57 154	22 25 20 34 5	78 147	150 99 88 84								2	54	
14th 15th "	57	R	78	84			ţ	<u> </u>	<u> </u>			2	.27	
16th "	154	30	78 110	1657	,							4	159	
17th "	197 59	41	70	58			Γ.						66.	
18th "		50	126	43			ļ	 				J	78	
CITY OF ST. CLAIR SHORES													100	
1st Precinct 2nd ''	158	56 73	141	49 38			ļ,	 	ļ			- 2	104	·
2nd " 3rd "	112 63	13	184	38 57	· · · ·	-	<u> </u>		ļ ļ.			4	X	
<u> </u>		34	105	59			<u> </u>	<u> </u>				3	50	
5th "	136 130	56	76	39					· · · · ·			2	7 57	
6th "	115	87	158	52			[4	112	
7th "	121	61	157	64								4	103	
8th "	168	33 70 50	88	96								ંગ	385	
9th "	154	70	112	49				ļļ				3	86	- بالمحمد ،
10th "	72 35	30	91 89	46		, .					· . ···· +	d'	65	
11th "	ill in the second second	42 34	189	113			ļ	┝────┤				4	34	
12th "	10/	34	11	64		-			I		·	đ	.70	

			-		+		4		1.1.2	1	· · · · ·			•••• · · · · · · · · · · · · · · · · ·	-
13th "	95		108	141		 		ļ					274		
14th "	63	69	105	129	1								265		✓ ♥♥ :
<u> 15th "</u>	122	36	186		+	 	+						394	· · · · · · · · · · · · · · · · · · ·	
16th "	114	46	108	49	-							ŕ	311	· · · · · · · · · · · · · · · · · · ·	
17th "	138	59	84	19		 +	+		+		<u> </u>		373		<u> </u>
18th " 19th "	114	43 30	82 91 130 64 77	2353380594								-	204		
20th "	115	14	64	50		 -	+	+		+			343		
21st "	130	42	77	37						ł			286		
22nd "	115 130 79 62	38 38 25	97 134 94	38		 	+	+	1	1		<u> </u>	252		
23rd "	62	. 25	134	80		 					ļ		301		
24th "	144	135	94	85	T							-	350		
25th "	57 19	16 64	54	19	ļ	 	ļ	<u> </u>					746		
26th "		1											313		
TOTAL SECTION NO. 2 (Totaled in Section 3)	50	003	60/5	رمی جو بح									1403		
	0				-								ె	· · · · · · · · ·	
													-		
											4				
															· · · ·
									-		-				
		_		1		 			+			ļ			
			1		<u>.</u>	 1	-				<u> </u>				

			್ ಸ್ಮಾರ್ ಸ್ಥಾನಿಯ ಸಂಗಾಧವರ್ ಬ	RI	COROI PUBLICA	NERS N PARTY	ann a bha an bha ann a bha ann ann ann ann ann ann ann ann ann a					
	PRILIE MULLIGAN	A 1							· · · ·		TOTALS	NAMES OF TOWNSHIPS AND ELECTION DISTRICTS
	フ										2	CITY OF FRASER
	46	69	··· / ··· ·· · · · · · · · · · · · · ·								8	1st Precinct 2nd "
· 	46 44 14 32	69 41 22 31								2	15	3rd "
_	14	22								Ĵ	16	4th "
	32	3/					·			6	3	CITY OF MEMPHIS
	27	12									7	CITY OF MOUNT CLEMENS 1st Precinct
· · · · · · · · · · · · · · · · · · ·	37 169 113	22 115 75		· · · · · · · · · · · · · · · · · · ·					· · · · · · · · · · · · · · · · · · ·	2	79 84 88	2nd "
	113	75		-						19	18	3rd ''
	67	47								11	4	4th "
	670 71 98 27 174 69	499						ļ			14 29	5th "
	1	3%		aaring, Vange .							0	6th "
	97	60						+		/	66	7th "
	174	17 92 34		940 - "Ale				l		2	44	8th '' 9th ''
e san ann a stàitean san san ann an 1940. 	69	24	·····		1				<u>├</u> <u></u>	10	13	CITY OF NEW BALTIMORE
		57										CITY OF ROSEVILLE
	23	13								2	36	1st Precinct
• • • • • • • • • • • • • • • • • • •	18	13								3	2/	2nd ''
	3	18				1				4	3	3rd ''
	20	24	· · · ·							<u> </u>	<i>9</i> -2	4th " 5th "
	34	34								70	ろ	6th "
	58	41	· ••• •••					+		9	4	7th "
	34	31		· . · · · · · · · · · ·						6	5	8th "
	49	35								8	4	9th "
· · · · · · · · · · · · · · · · · · · ·	28	30								3	8	10th "
	36	26								6		11th " 12th "
	Un Un	25						<u> </u>			5	13th "
•	19	24								4	3	14th "
· · · · · · · · · · · · · · · · · · ·	222 23 53 49 20 4 9 2 0 3 4 9 4 9 2 3 3 3 4 9 7 8 9 3 4 9 2 9 3 4 9 2 9 3 4 9 2 9 3 4 9 4 9 2 3 4 2 3 4 2	28944 500 00000 1313			· • • • • • • • • • • • • • • • • • • •					3	6-34374 5481 0532853	15th "
7	30	38			·				-	6	8	16th "
	28	12								4	ら	17th " 18th "
	46	3/									1	CITY OF ST CLAIR SHORES
	55	47								10	22	1st Precinct
	65	68						1		1	33	2nd "
	46	42			·						88	3rd "
	80	66							1 1 1 1 1 1 1	1	46	4th " 5th "
	564000000000000000000000000000000000000	47 649 649 55472 444 32						+			233846	5th " 6th "
	37	51							·		20	7th "
	60	47			-+		-				92	8th "
	109	42										
• • • •	49 49 40	47									96 93	10th "
<u>}</u>	49	44			-			+			93	11th "
	40	32									72	12th "

118 74 787 169 50 57 116 142 86 142 86 142 86 129 154 114 " 13th 6.6 14th " 15th " 16th " 17th " 18th 66 19th 20th 66 " 21st 66 22nd 23rd " 66 24th 66 25th 66 26th 2522 TOTAL SECTION NO. 2 (Totaled in Section 3) e

			NTY SUR							VEYOR			
			OCRATIC					REPUBL					
NAMES OF TOWNSHIPS AND ELECTION DISTRICTS					TOTALS							TOTALS	
CITY OF FRASER					 	.							
<u>1st Precinct</u> 2nd ''					 		·						
<u>3rd</u> " 4th "													
CITY OF MEMPHIS CITY OF MOUNT CLEMENS 1st Precinct					2 	•							
2nd '' 3rd ''												• į	
4th " 5th "													
6th '' 7th ''													
8th ''													
CITY OF NEW BALTIMORE								<u> </u>					
<u>CITY OF ROSEVILLE</u> 1st Precinct	<u> </u>			-	 					-			
<u>2nd ''</u> 3rd ''							L						-
4th " 5th "		·											
6th " 7th "					 								.
8th " 9th "					 								
<u> 10th " </u>					 								
<u>12th</u> " 13th "					 				-				
14th "					 								
15th " 16th "													
17th " 18th "													
CITY OF ST. CLAIR SHORES 1st Precinct													
2nd " 3rd "													
4th " 5th "									-				· · · · · · · · · · · · · · · · · · ·
6th "													
8th "													
9th " 10th "													· · · · · · · · · ·
<u> </u>													
<u>13th</u> " 14th "													
<u> </u>													
<u> </u>					 								
<u> </u>								· 					
20th 21st "				+			 						
23rd "				+	 								
25th "					· · · · · · · · · · · · · · · · · · ·							·	
26th "							ĺ						
TOTAL SECTION NO. 2 (Totaled in Section 3)													
											1	1 1	
										-	<u> </u>	• •	
· · · · · · · · · · · · · · · · · · ·										·		:	
					 +								· · · · · · · · · · · · · · · · · · ·
	 				 -	<u> </u>	 			+			

-


														#
							S						Ś	NAMES OF
							TOTALS						TOTALS	TOWNSHIPS AND
							Ĩ						Ē.	ELECTION DISTRICTS
				• •			Bayloy Primano and							
				L:										CITY OF FRASER
				1 7 9 10 1 1 1 1 1										1st Precinct 2nd "
			• •										• • • •	3rd " 4th "
													·	CITY OF MEMPHIS
U				4 4 4 4									1	CITY OF MOUNT CLEMENS 1st Precinct
			and a manufacture of a second										and the second	2nd '' 3rd ''
		, and a second						· ·						4th " 5th "
														6th "
		********												7th '' 8th ''
														9th " CITY OF NEW BALTIMORE
					a. 1 - 1 - 1 - 1 - 1 - 1 - 1 - 1 - 1 - 1				ta vezi ta ta se seconda parte	adat afragging yn boerlânhigt op			;	CITY OF ROSEVILLE
						•		7 1	and definition (for a finite start)	ana an				1st Precinct 2nd "
			1										:	3rd " 4th "
					,									5th " 6th "
a y manamananananan kana y mana y manamangka y		ng talan (alak , an alan (analasi	<u>.</u>		fagyad namining, da i a administra				19 1 arrandir (), ()	***			a	7th "
		1 - 1 - 10 Million - 1 - 10 Million - 1 - 1												9th "
				• • • •	- Vanis - 1847									10th " 11th "
													•	12th " 13th "
		un maai da aya maga kaya sa 1		-					·····	n herman for 1.14 million erander forde		an a	· · · · · · · · · · · · · · · · · · ·	14th "
													** •	16th "
														17th '' 18th ''
														CITY OF ST. CLAIR SHORE 1st Precinct
				<u> </u>	,									2nd "
·		a any interaction of the second s]		arma Aribady skaradore a visra					and de site a mana and de la capacita para sen sen				4th "
		ala aliyodh, diyogan agalannya yayi t		1 1 1 1						n a ta <i>Adapterin As</i> aya ayan yang kasa			-	5th " 6th "
					·····								· · · · · · · · · · · · · · · · · · ·	7th " 8th "
		1												9th "
							0 - 1 - 40						•	11th "
														12th '' 13th ''
¹ N		1999 a Tott of State - 1993 of State - 1993								n-mannanhail - haoranhar air	•			14th " 15th "
										79-7-98-89-97-97-9-98-88-88-88-7-9				16th "
			•						1710 (19-1) <u>- 18 AN</u>				- - -	18th "
			 		· · · · · · · · · · · · · · · · · · ·	**************************************							- 	19th " 20th "
										ita ma kari i karaktara akara na				21st '' 22nd ''
	 		 						· · ·				1	23rd " 24th "
			1							nation and a subscription on a subscription of the				25th "
														26th ''
										···· ···		·. · · · · · · · · ·	n	TOTAL SECTION NO. 2 (Totaled in Section 3)
		. Pris i Gunni i Katoli da na			•••• •• ••• •			• • • • • • • • • • •						
			; 											
													·	
				1 1 1 1 1									. <u>1</u>	
			4 1 2 2			,				•			·	
			- - -											
			9	· · · · · · · · · · · · · · · · · · ·										
	1		1	{										51) ·····

18 (B) (B)

		STATI	EMENT	OF VOT	ES, GENER	AL PRIMAR	Y ELECT	ION, TU	ESDAY,	AUGUST	2nd, 196	50		
						PROBAT	e judo	GE						
NAMES OF TOWNSHIPS AND ELECTION DISTRICTS	CECIL, A. BYERS	JOHN, H, KESSEL	FRED NICHOLSON	DONALD J. PARENT	JOSEPH. V. TROMBLY							TOTALS		
CITY OF FRASER 1st Precinct	19 71	5- 36	12 48	22 85	19							. 77	an — S antigues — — — — — — — — — — — — — — — — — — —	
2nd " 3rd " 4th " CITY OF MEMPHIS CITY OF MOUNT CLEMENS	11 17 23	36 55 5 4	48 59 11 23	85 112 16 74	19 74 74 16 51							314 38 2 65 180		
1st Precinct 2nd '' 3rd '' 4th '' 5th '' 6th '' 7th ''	48 158 56 39 89 89 848	70 200 159 503 4 50 0 330 330 330	16132132	100 254 107 138 79 184 199 75 291	135							335 808 312 373 271 570 532		
8th " 9th " CITY OF NEW BALTIMORE CITY OF ROSEVILLE		•		91	14							238 902 301		
1st Precinct 2nd " 3rd " 4th " 5th "	050772336876346734	227	445336855455674694	9427159022218736119284	7365891358935999151353337				-			343 253 241 334		
5th " 6th " 7th " 8th " 9th "	10233	3273444	768736	120 172 102 131	103 125 86 93							346 422 564 350 410		
10th " 11th " 12th " 13th " 14th "	68 71 66 73	29 23 46 35	45 51 56 69	78 97 113 106	199 99 115							325 341 378 398	- -	· · · · · · · · · · · · · · · · · · ·
		20 31 29 36	47 66 49 64	94 26 84 104	85 13 93 77		· · · · · · · · · · · · · · · · · · ·					410 325 341 378 398 505 319 453 318 355		
CITY OF ST. CLAIR SHORES 1st Precinct 2nd " 3rd " 4th "	183 171 108	ļ			164 147 141 159							674 645 485 589		
5th " 6th " 7th "	144 158 158 169 179	136 67 3	900 0000000000000000000000000000000000	152 194	11.0%							645 485 589 544 637 687 569 585 396 742		C
9th " 10th " 11th " 12th " 13th "	148 123 175 140 140 147 121	58 41 51 48	63875071	164 100 219 165 156	157 189 125 155 155 154 170 114							570 592		
16th " 17th "	121 199 168 141 86	2567	3798	126 156 145 108	114 183 138 134 81							423 663 576 493	1	ş
19th " 20th " 21st " 22nd "	06 171 136 168 113 103	246125	47 50	107 84	125 109 108 100							328 481 450 521 469		
23rd '' 24th '' 25th '' 26th ''	190 190 73 123	55764452	63 37 16 44	128 158 77 148	140			•				452 596 286 495	-	
TOTAL SECTION NO. 2 (Totaled in Section 3)	the state	3/08	4.4	25%	e's X e							2. 2. 2. 2. 2. 2. 2. 2. 2. 2. 2. 2. 2. 2		
						-					•	· · · · · · · · · · · · · · · · · · ·		
					· · · · · · · · · · · · · · · · · · ·									

<text>

By the use of this Canvass Book much time and labor is saved. It completely covers the canvass of the Election Returns by the Board of County Canvassers, and when signed by the members of said Board and County Clerk makes a perfect Election Record.




			<u></u>	<u></u>	· · · · · · · · · · · · · · · · · · ·									
				ERNOR ATIC PARTY					DVERN					
NAMES OF TOWNSHIPS AND ELECTION DISTRICTS	EDWARD CONNOR	JAMES M. HARE	JOHN B. SWAINSON		TOTALS	PAUL D. BAGWELL					TOTALS			4.
CITY OF UTICA CITY OF WARREN	.17	46	54		117	94					9	4	· · · · ·	
" No. 2 " No. 3 " No. 4 " No. 5 " No. 6 " No. 7 " No. 9x " No. 10 " No. 10 " No. 11 " No. 12 " No. 13 " No. 14 " No. 15 " No. 16 " No. 19 " No. 20 " No. 21 " No. 23	2011745575333561298710678	84733332071389949913373548	143 148 245 151 170 139 148 137 261 167 191 65 163 191		283 307	578					5 2 2 m m m 4 4 m m m m m m m m m m m m m	59228		
" No. 24 " No. 25 " No. 26	29	29 64 36	62		168	24	-		Му) 			457		
" No. 26 " No. 27 " No. 28 " No. 29 " No. 30 " No. 31 " No. 32 " No. 33	23752323	47 75 111 139 169 115 73	81 143 110 343 204 198 115		145 2364 2364 246 246 246 219 219	98 65 81 98 78					9-69-0	+38318		
TOTAL SECTION NO. 3	773	2873	5235	ok	8881	156	7 -10		e sort Sort	10 - 1 2 1	126	>7		
TOTAL SECTION NO. 2	1632	2183	8192		15007	437	8		- 1 - 1 - 1 - 1 - 1 - 1 - 1 - 1 - 1 - 1		43	78	· · ·	
			7020		12745	5003					500	ی د		
GRAND TOTAL—Sections 1, 2 and 3	3680	12506	20447		36633	109	50	٣	- ×80 	i t	109:		edered Boold adria	
	-											1	i terres locas di s	

						- · · · ·					
									•		
								-			
										1	
		9		1							
5											
							1			:	
			-								
					÷						
	 	 · · · · · · · · · · · · · · · · · · ·									
	 										-

3

									2			······
		L		ANT GO		OR			UTENANT REPUBLICA		IOR	
	WILLIAM J. COUGHLIN	GEORGE H. DOUGHERTY	T. JOHN LESINSKI	RICHARD F. VANDER VEEN		TOTALS	Edward Hutchinson	clarence a. reid			TOTALS	NAMES OF TOWNSHIPS AND ELECTION DISTRICTS
	21	24	23	24		92	29	57			84	CITY OF UTICA CITY OF WARREN
	48 9 33	579	64 65 210	56 42		227 212	16	16			32 34	Precinct No. 1 '' No. 2
	33	37	210			463	20	24 33			53	" No. 3
	20 42	16	16 75	25		77 159	5	12 13			24	<u> </u>
-	449	72 84 42	146 90	43		322	5	23			28	" No. 6
	65	23	34	91		251 222	22	16			3 2 2 2 2 2 2 2 2 2 2 2 2 2 2 2 2 2 2 2	" No. 7 " No. 8
	90	23 81 74	74	78		323 228	18	29			438	" No. 9 " No. 10
	18	15	71	78		209	14-16	15			31	" No. 10 " No. 11
-	45	22	27	96		190	IZ.	20			27	" No. 12
	48 18	71 79,	58 63	53 54		232	8	23			31	" No. 13 " No. 14
	37	28	101	103		349	27	41			68	" No. 15
here a state of the latter of the state of the	46	41 127	43	68 40		178	6 22	19 26	Allahor Vanish Samu Manaka akan Manaka		48	<u> </u>
	72	31	64 24	26		88	Z	10			· · · · ·	" No. 18
	34 29	47	92	79		252	15 4	19/8			34	" No. 19 " No. 20
	34 8 31 34 8 31 39 3.8 3.8	47 25 5 5 35 203	53 37	79 131 35 25	101.000 and a contract of the second s	174	16	17,3			32 35 07 32 35 07	" No. 21
	17	35	37	25		114	12	13			25	<u> </u>
	39	23	1120 336 32 336 542 43	104 63		259	161226	21			27	" No. 23 " No. 24
	32	35 40	33	27 13 47 70 31		127 97	21	22			43	" No. 25
	and the second second second second	11	55	47			<i>T</i> . 12	11 10	an dist" sang sang si sa panganang apisan ing	nan (- ', halan (), i i i i i i i i i i i i i i i i i i i	22	" <u>No. 26</u> " No. 27
ониции и политически политически политически и политически политически политически политически политически поли наприменти политически политически политически политически политически политически политически политически полит	41	11 42 71	42	70		125	12540	10 16			21	" No. 28
	1213984	126	43 217	31 95		204 467	25	48 40			88	" No. 29 " No. 30
	48	40	176 64	104		368	43	30	We defend a solar control of a second s		73	" No. 31
	84 58	41 40	64 50	112-45		301	38 32	66	nem en en esta esta esta esta esta esta esta esta		104 74	" No. 32 " No. 33
			İ									
1	322	1679	2381	12268	on	7650		1	ox		1437	TOTAL SECTION NO. 3
2	258	3108	327	13744		12383			2		4054	TOTAL SECTION NO. 2
1-	719	2564	3569	3186		11038	1543	3101	antenden v _{ande} anderen de antenden de serveren en e		4644	TOTAL SECTION NO. 1
5	299	7351	922	19200	ملا	31071	3540	6593	2	orc	10135	GRAND TOTAL—Sections 1, 2 and 3
tina and a second and a second se	and a second	Antonio Anti-Apartication april 1	a					-				




ು ಂದ ಮಾತ್ರ

		STATE	MENT (DF VOT	ES, GEN	IERAL	PRIMARY	ELECT	ION, TL	JESDAY,	AUGUS	T 2nd,	1960		/	
					SENAT PARTY				1U	NITED S REPUB	TATES LICAN		OR			
NAMES OF TOWNSHIPS AND ELECTION DISTRICTS	PATRICK V. McNAMARA					-	TOTALS	ALVIN M. BENTLEY	DONALD S. LEONARD					DI TOTALS		
CITY OF UTICA CITY OF WARREN	70						70		17					87	· · ·	
Precinct No. 1 <u> " No. 2</u> " No. 3 " No. 4	192 185 395 66 144 261						192 185 395 66 144	18	うちんししな					29 376 127		
" No. 7 " No. 8 " No. 9 " No. 10	202 174 262 192 202			<i></i>			261 202 174 282 192 202	3034	102163					+2		-
" No. 16	170 188 188 305 157 287						170 188 188 305 157 287	8 27 11 52 7	17 20 19 17 10				2 1 M	54 51 71 -4		
"No. 18 "No. 19 "No. 20 "No. 21 "No. 22	61 209 245 143 93 237						61 209 245 143 93	7 24 10 28 12	11 10 17				- m J m J m J m	48-47-97-43		
"No. 23 "No. 24 "No. 25 "No. 26 "No. 27 "No. 28 "No. 29	131 111 90 112 157 185						237 131 111 90 112 157 185	10 30 8 17	13 10 9 2				4	3079-M		
" No. 30 " No. 31 " No. 32 " No. 33	391 317 269 165						391 317 269 165 6506	29 64 44 61	Ø		চন		2 	052 07 09 09	•	
TOTAL SECTION NO. 2 11 TOTAL SECTION NO. 1	34 2 7434					1	1 342 9434	262 2955	1814		-		⁻ 42 47	-10	: 	
GRAND TOTAL—Sections 1, 2 and 3 2	17287		ox			2	7282		392	-6	010		104	43		
												· · · · · · · · · · · · · · · · · · ·				
												-				

1

	REPRI		IN CONGRESS EMOCRATIC I	DISTRICT PARTY	REPRESENT	ATIVE IN CONGRESS	7DISTRICT rty	
	HEWRY, J. I. FRINKER' CR.	TAMES, & O'HARA		TOTALS	ROBERT. T. McimTas#		TOTALS	NAMES OF TOWNSHIPS AND ELECTION DISTRICTS
	18	70		88	85	······	85	CITY OF UTICA CITY OF WARREN
	64	125 164		189 176	27 30 34		27. 30.	Precinct No. 1 " No. 2
	176	2/7		393	24		39	" No. 3
	12	58		70	19		Ĩ9.	" No. 4
	86	52		138	. H_		21-25	" No. 5
	61	224		285	25		25	<u>" No. 6</u>
	74	145		219 202	33 22		33 22	" No. 7 " No. 8
	123	175		290	40		40	" No. 9
	123 41	169		210	27 33		27	" No. 10
—	63	98		161	33		33	" No. 11
	10	154		171	2/		21	<u> </u>
	68 24	139 170		201	25		25 21	" No. 13 " No. 14
	157	136		293	58		58	" No. 15
	38	141		179	19		19	" No. 16
	125	144		269	44,		44	" No. 17
	14	59		73	18		18	" No. 18
	16	104		430	24		~4	" No. 19 " No. 20
	75	54 233 84 190 100		230 250 159 97	24 20 30		24 20 30	" No. 20 " No. 21
	13	84		97	24		24	" No. 22
	98	119		217	75		75	" No. 23
	27	100		127	23		7523	<u>" No. 24</u>
	41	79 85 65 142		126	36		36	" No. 25
	6	65		91	18		16 18	" No. 26 " No. 27
	35	142		177	21		21	" No. 28
	66	116		182	16 18 21 83 56 69		21 83 56	" No. 29
	91,	347 199		182 438 337	56		56	" No. 30
	138	199		337	69		69 95	" No. 31
•	43 68	235 107		218	95 57		57	" No. 32 " No. 33
	047	4750	072		1254	070	1254	TOTAL SECTION NO. 3
		9684			13650			TOTAL SECTION NO. 2
		7927		10525			4256	TOTAL SECTION NO. 1
	·	2236	1 070	29629	1	072	9160	
		+	·····			····		k

5




į - ł

•

			STATE S	ENATC DEMO				STRICT					
	1 7	7					1						
	E.	MALSH											
NAMES OF	STEE	41										s	
TOWNSHIPS AND		i i		-								IOTALS	• •
ELECTION DISTRICTS) 4	*										2	
	EORGE	· ě											
	Š.	24Trict											
			 									01	
CITY OF UTICA CITY OF WARREN	52	29							1			81	
Precinct No. 1	79	82										161	
<u> </u>	32	116	 									148	
" No. 3	202	145		ļ						÷.,		347	······································
<u> </u>	36	44 30	 		· · · ·							61	
" No. 5 " No. 6 X	53	16.4										217	
··· No. 7	107	90	 								9	197	_
<u> </u>	54	110	 ļ				·				 	164	
" No. 9	559563	40 114						n a selection de la companya de la c				247	
<u> </u>	07	54	 									173 149	
······································	itte											1.59	
" No. 13	93	113 84							2			177	
" No. 14		122	 									183	
" No. 15	124	116		l								240	
" <u>No. 16</u> "No. 17	61 138	90 91	 									151	
" No. 18	20	40							-			229	
" No. 19	97	119									d	216	
<u>" No. 20</u>	62	163	 · · · · ·									225	
" No. 21 " No. 22	10	54										124 91	
<u> </u>	20 97 67 70 70 70 70 70 70 70 70 70 70 70 70 70	40 119 163 54 80 80										07	
	28	93	 ļ									121	······································
" No. 25	49	66	-									1150 97	
<u>" No. 26</u>	35	33	 	·			-*					80	
" No. 27 " No. 28	00	106										162	
" No. 29	92	70	 <u> </u>								↓	162	~
" No. 30	102	258	 									360	
" No. 31	133	93 66 53 42 106 70 258 151						ļ			9	162 360 284 246	
" No. 32 " No. 33	45	182-61	 <u> </u>									146	
	1											· 7 · 9	
1		3284		:				61	\leq		5	896	
	0047	· ·										780	
		54480									9	695	
GRAND TOTAL—Sections 1, 2 and 3	174	3497						075			273	71	

			377							L	
-											
											. .
										1	
,											
				· ·							
			 								-
		• .				. *					1
											ι
									4		
				· ·	3						
1				1			Ì	1			



7

8

·

											,		1700	·	
	Represe	entative in	-	slature CRATIC	/ PARTY		_District	Represe	entative in		gislature BLICAN	/ PARTY		_District	
NAMES OF TOWNSHIPS AND ELECTION DISTRICTS	LEO.A. MANKOWSKI	Ŋ	JACK, L. WARD			,	TOTALS	W MELVILLE J. BAKER	ROSE, T.F.J.K	·				TOTALS	
CITY OF UTICA	14	47	21	//			93	35	49					84	
CITY OF WARREN Precinct No. 1	51	130	27	35			243	20	7			-	+	27	
" No. 2 " No. 3 " No. 4	51 3 98 8	130 150 162 49	56	35 8 108 13)		243 217 466 81	17 43	16 10					23355	
" No. 5	61	94	11	13547203			179	19	4					23	
<u> </u>	28 57	241 94	4 <u>3</u> 58	35			367 255	19 24	13 11			1		334 mm	
<u> </u>	57 29	119	30	72		a	255	12	14					26	
" No. 9 " No. 10	127 17	157 153	40 43	53			353	30 23	14 13 10					433	
" No. 11	13	107	67	48			235	24	7					31	
<u> </u>	34 28	71 167	23 31	53 26			181 252	21	12				+	31384	
··· No. 14	10	178	71	16	*		225	114		ļ				24	
" No. 15 " No. 16	110 26	45 145	<i>41</i> 25	82 39		-	368	<i>43</i> <i>13</i>	10 24					64	.
" No. 17	26 91	184	43	12			3685	41	3				+	44	
<u> </u>	8 54	51 46	21 58	94885336			256	10 20	7					17 27	F
<u> </u>	57 56	46 1392	16 19 29	68			250	16	6					22	
" No. 21 " No. 22	36	55	19	23 13	-	*	182	25 15	6410					295	
" No. 23	19	85	96	56		<u> </u>	256	53	27					80	
<u> </u>	6 19 30 27	555	19	71	·		142		27 14 17					8050	
<u> </u>	1	62	32 41 24	5 37			100	11	4					15	
" No. 27 " No. 28	27	41 12-8	24	36	-		128	9	112			MANN		2021	
" No. 29	37	104 334 152	56	24			221 480	63	4/1/2/18	¢	-		<u> </u>	21 81	
" No. 30 " No. 31	34 56	334	62	240			480	30	25				_	55	
" No. 32	67	111	42	89			368	43	37			ļ		69	
" No. 33	49	96	27	20			192	38	23					61	
TOTAL SECTION NO. 3 /	337	3951	1407	1365	07	<u> </u>	7060	854	471	 	orc		1	22	
TOTAL SECTION NO. 2	ſ														
	298						2148							528,	
GRAND TOTAL—Sections 1, 2 and 3	1635	5068	1782	. 1723	s orc	10	208	1135	718		ore		1	853	
	-	<u>.</u>										+			
an anna anna an an an an anna an an anna an an						 						 			· · · · · · · · · · · · · · · · · · ·
	-												ļ	1 .	
		-				 	i.								
						ļ	+					<u> </u>			
						ļ	2 1 								
•v					-										
	-					 			ļ			+			
				 			· · · · · ·		 						
														1	
		-	, <u></u>				<u>+</u>					+	<u>+</u>		
										ļ		<u> </u>			
								·		<u> </u>		<u>+</u>			
						 				 					· · · · · · · · · · · · · · · · · · ·
							;					1			•
			<u>.</u>				<u> </u>			 		<u>+</u>			
				· ·						 	- <u>-</u>	ļ 			
						<u> </u>			-						

	Repres			slature	2 ARTY		District	Represe	ntative in	State Leg REPUB	islature LICAN	2 party		District	
	John T. BAWMAN	PHÌLIP R'ZLO	ERAM.D.SPYBROOK				TOTALS	ROBERT, G. POWELL						TOTALS	NAMES OF TOWNSHIPS AND ELECTION DISTRICTS
														-	CITY OF UTICA CITY OF WARREN
									anna a' fair an tha						Precinct No. 1
······································			ar a mara dina a					· · · · · · · ·							" No. 2 " No. 3
									19 1 - 19 19 19 19 19 19 19 19 19 19 19 19 19 					<u> </u>	<u> </u>
															·· No. 6 ·· No. 7
		-								and value where a survey ball of a sure					" No. 8
															" No. 9 " No. 10
															" No. 11 " No. 12
									99 - 1 - 100 - 200 - 201	e of American Constant of States and					" No. 13 " No. 14
								· · · ·							" No. 15
		alahartu etat - Atmahamar I		(* ===== and a submary state of a set					nany mising constants	- 101 maaalaa yaa gaa dhaayyaa					"No. 16 "No. 17
		• • • • • • • • • • • • • • • • • • •		genera na gya gantuna pu minimumanga artera u					a an tao ing ang	t a s Researce arrange og system styrter					<u> </u>
			1997, 11 P.1 Pad & Base 197, 110, 1	·					er/ taun, the low hole on ingenity in so						" No. 20
1								n martin ala Man I. In cha marina ana							" No. 22
						-				1					" No. 23 " No. 24
●.															" No. 25 " No. 26
									and to the Arm of a	1	in and a second s		rigene i ge a ne filedition fran de fi		" No. 27 " No. 28
			*** ****		•										" No. 29
		n na ang ang ang ang ang ang ang ang ang	n in an	alana kati di kana kati kati kati kati kati kati kati kat									1		" No. 30 " No. 31
ν 			an - 1999 - 1999 - 1 - 1999 - 1 - 1997 - 1	ine - to an advect a second particular state				n andreas anna statistica an an a		nink etai vetekee, aaroo oo					"No. 32 "No. 33
			· ·	Maada ah 19 - 19 - 19 - 19 - 19 - 19 - 19 - 19	····			-		-	er den som den som i som eller				TOTAL SECTION NO. 3
••••••••••••••••••••••••••••••••••••••	00-	2296	270		· · · · · · · · ·				74					2689	
							474							•	
	Ĭ.	820					735		93	Nama atara parte da Troducio da ante		a a station and the state of the		993	· · · · ·
8	546	3116	354	7 0	ĸ	15	209	36	82		ore		3	682	GRAND TOTAL—Sections 1, 2 and 3
										- 16 6 6 1 1 1 1					
		A								1	1	1	1		

9

.

10

STATEMENT OF VOTES, GENERAL PRIMARY ELECTION, TUESDAY, AUGUST 2nd, 1960

	Representative	e in State Legis DEMOCI	islature		_District	Represer	atative in S	State Legislatur REPUBLICA	ure AN PARTY	District	
NAMES OF TOWNSHIPS AND ELECTION DISTRICTS	BAYMOND, J. APLEY, B				TOTALS	TAMES, P. NOSSO	SANBORN			TOTALS	
CITY OF UTICA CITY OF WARREN											
Precinct No. 1	H						1				
" No. 2			·····		+ [#]				'	·	
···· No. 3 ··· No. 4					1		(-			
" No. 5							1.			1	
" No. 6 " No. 7			 							() 	
·· No. 7 ·· No. 8				- 4	ļļ		·			· · · · · ·	
" No. 9					i P						
<u> </u>					 /				·	+ [!]	
" No. 12							· · · · · · · · · · · · · · · · · · ·		······································		
" No. 13 " No. 14		-			ľ		-	anna di s			
" No. 14 " No. 15					ľ	++			·)	J	
" No. 16					1		↓				
" No. 17 " No. 18			1 ···			4	(* · · ·		↓ ↓		· · · · · · · · · · · · · · · · · · ·
··· No. 18 ·· No. 19		+			ļ,	1				+	
" No. 20					<u> </u>	4	·			· · · ·	
" No. 21 " No. 22				. 1	ł.						
··· No. 22 ·· No. 23					1		I .				
			+				t+			· · · · · · · · · · · · · · · · · · ·	
" No. 25 " No. 26				1	;						
" No. 27					1					<u>.</u>	
" No. 28)			÷)'		<u>├</u>			· · · · · · · · · · · · · · · · · · ·	
" No. 29 " No. 30		1		a a	1	f I		1			1
" No. 31							1				-
<u> </u>]	+		<u>; </u>						
" No. 33					} · _₽						· · · · · · · · · · · · · ·
TOTAL SECTION NO. 3					ļ				·		
TOTAL SECTION NO. 2	1220				220	369	419	349			
TOTAL SECTION NO. 1	4004			4	1004	1034	1563	634		323.1	1
GRAND TOTAL—Sections 1, 2 and 3	5224	0	10	5	224	1403	31982	983	075	4368	,
· · · · · · · · · · · · · · · · · · ·								· ·-			
· · · · · · · · · · · · · · · · · · ·					1						
			- +)			1 1	. i	1	-	

· · · · · · · · · · · · · · · · · · ·										ч.			
						- 1.440 (Martino 1.47	1						
										· .			· · · · · · · · · · · · · · · · · · ·
farma													· · · · · · · ·
				· ·									
	-	:											
						5							
						-							
			-				 					1 1 1	· · · · · · ·
				· · ·							······································		
				· .				 					• · · · · · · · · · · · · · · · · · · ·
· · · · · · · · · · · · · · · · · · ·										ļ			· · · · · ·
									,				

			·····		-		<u> </u>	·	·		
			DEMOC	ING AI		Y		PROSECUTING REPUBLICA			
N	JOHNB. BRUFF		GEORGE W. PARRIS	POXW. POGENSUES		TOTALS	FRANK, C, LAWSON			TOTALS	NAMES OF TOWNSHIPS AND ELECTION DISTRICTS
	33	15	31	28		107	81			81	CITY OF UTICA
(274)	575	31	120 128 274	31 244	· · · · · · · · · · · · · · · · · · ·	234 221 477	26 31 38	·····		2631	CITY OF WARREN Precinct No. 1 " No. 2 " No. 3 " No. 4
	459 2635 490	35	35 66 219 167 189	9 41 23		173 344 259 254	20 24 30			2024	No. 4 "No. 5 "No. 6 "No. 7
•	94 59 19	41 14	190 151	33		2549 349 263 263 203	24 45 33 29			2453	" No. 8 " No. 9 " No. 10 " No. 11
	63 64 52	10 m 10 m 10	198, 68 123 117 283	40945755		203 258 239 392	27 25 58			21 27 25 58	"No. 12 "No. 13 "No. 14 "No. 15
	28 16 23 39	13	138	25 20 7		237 329 90	17			17 41 12	" No. 16 " No. 17 " No. 18
	577 439 409	333	15151998743737377377	47 71 17 24 92 37		265 292 172 114	20 32 22			28022	" No. 20 " No. 21 " No. 22
	26	10 10 11	137 54 73 74	92 31 28 14		279 151 147 113 133	74			5050 52050	 " No. 23 " No. 24 " No. 25 " No. 26
	14 15 33 53 53	14	73 121 77	37 36 56		133 224 214 521	16 18 22- 84 57			18 22 84	" No. 27 " No. 28 " No. 29
P	53 65 111 70	うちんし	54 7374 7377 1277 1277 1277 125 199 118 68	344 34		2002	69 91 57			57 69 91 52	"No. 30 "No. 31 "No. 32 "No. 33
Y 	772			1350	070	8306				1241	TOTAL SECTION NO. 3
4	501	12:57	4277	4075		14110	3525			3525	TOTAL SECTION NO. 2
3	540	13.85	4191	2798		11914	3984			3984	TOTAL SECTION NO. 1
9	813	33146	12948	8223	or	34330	8750			8750	GRAND TOTAL—Sections 1, 2 and 3

11

. 1 · · · . . -· , 1 -----1 en ere manageren er sempere and a angemen ander . . . • ÷ لأعبر عرب بتبسية والإدبر بموتسانيت الأوياد والمحاف عسنا . - - -. · • i. e e e e e e fe a second contract of the second contract of the a and the second se -----i i ana an ana -----. . . -----~ ~ ~ ~ CONTRACTOR CONTRACTOR CONTRACTOR . . ••••

1 -5 The second è. .

-----: -----

1.757.7

and the second
.

		Y								SHERIFF					
NAMES OF TOWNSHIPS AND ELECTION DISTRICTS CITY OF UTICA	A HARLEY ENSIGH	Laurence Och				A TOTALS	WILLIAM, S. SUMKER						TOTALS		
CITY OF WARREN					 		•								<u>```</u>
Precinct No. 1	165 151 308 57 115 228 188	· · · · ·	· · · · · · · ·			1651 3575 128 188	14 21 23	-		-			22864129	,	
" No. 8	177					177	25						29	· _ • · · ·	
" No. 9 " No. 10 " No. 11 " No. 12 " No. 13 " No. 14	234 170 179 143 181 184					181 184	370227	• • • •					308123		
" No. 16 " No. 17 " No. 18	254 153 195 65					254 153 195 65 207	58 21 43 15						521350	· · · · · · · · · · · · · · · · · · ·	.
"No. 19 "No. 20 "No. 21 "No. 22 "No. 23	207 205 119 84 204					2 - 5	22/2374 23						222224		
"No. 24 "No. 25 "No. 26 "No. 27	114 106 102 155 157					114 106 102 155 157	14						24		
" No. 29 " No. 30	157 349 252 251					349	676792	-				· · · · · ·	76 57 69 54		
" No. 33	135														
	757						1210					-	210		-
	838		10 M	·			3410 4069				·		3410		
GRAND TOTAL—Sections 1, 2 and 3 2	294 5889	1	-	ok		4	868		01	*			689		
										-					-
															8-
		. ,													-
		-				7 7 7 8								•	
							<i>.</i>						1		·
									· · · · · · · · · · · · · · · · · · ·						
		 ,			 	i						<u> </u>			
					· ·	•									
					 						-				
					 				+				,		

	C	COUNTY CLERK			COUNTY CLERK REPUBLICAN PARTY		
	Y ARTHURJ MILLER		TOTALS	NINA GINBRICH		TOTALS	NAMES OF TOWNSHIPS AND ELECTION DISTRICTS
<u>ه.</u>	2 46		98	69		69	
21. 12.	4 81		259 205 484	24		24 24	CITY OF WARREN Precinct No. 1 " No. 2
4/	6 66		85	10		31	" No. 3 " No. 4
16	1 59		370	18 24 31		1824	" No. 5 " No. 6
191 21: 31:	8 64		272	31 24 39		3124	" No. 7 " No. 8
6	8 61		356 269 252	39- 25 29		39529	" No. 9 " <u>No. 10</u> " No. 11
	3 29		<i>191</i> 273	19 18		19 18	" No. 12 " No. 13
20 17 32	8 65 1 68 8 57	······································	239 385	22 54	· · · · · · · · · · · · · · · · · · ·	22 54	" No. 14 " No. 15
190	0 46		236 325 88	1'8 40		18 40	"No. 16 "No. 17
27 66 20	3 52 22 22 62		88 264 282	13 24	· · · · · · · · · · · · · · · · · · ·	13	" No. 18 " No. 19 " No. 20
180	2 100 9 28 5 42		177.	13 24 17 26 20		17 26 20	" No. 20 " No. 21 " No. 22
14 14 27 9 13	3 17 19 50 7 22		290	71 20		71 20 35	" No. 23 " No. 24
13	7 22 5 41	· · · · · · · · · · · · · · · · · · ·	290 149 . 159 186	35 12		12	" No. 25 " No. 26
17: 17: 19: 31:	5 9		134 226	15-16		15	" No. 27 " No. 28
/90 3/c	5 41 93 53 6 21 59		477 391 320	35 12 15 16 79 57 69 3		79 51	" No. 29 " No. 30 " No. 31
. 33 . 22 . 17	4 76		391 320 215	69 83 52		69 832	" No. 31 " No. 32 " No. 33
	· · · · · · · · · · · · · · · · · · ·	· · · · · · · · · · · · · · · · · · ·				~~	TOTAL SECTION NO. 3
	61776		8352			1122	TOTAL SECTION NO. 2
	176216		12013			3142	TOTAL SECTION NO. 1
	74918		10525			3628	GRAND TOTAL—Sections 1, 2 and 3
1 - 1798	0 129/1	0 61<	39890	7892	010	7892	

13

\$



			•			·			
			TY TREASUR	1			NTY TREASURER BLICAN PARTY		
NAMES OF TOWNSHIPS AND ELECTION DISTRICTS	LYNN WHALEN	EDWARD KREITER		TOTALS	WILLIAM, H. GLBY	ANYA LOV WALEN		TOTALS	
CITY OF UTICA	71	-		71	65	13		78	
CITY OF WARREN Precinct No. 1	160		+	160	21	4		25	
" No. 2	156			156	6	22		28	
" No. 3 " No. 4	330 49			330	34	14		41 16	· ··· · ·
" No. 5	114		+	114	18	4		22	· · · · · · · · · · · · · · · · · · ·
" No. 6	200			200	5	23		28	
" No. 7 " No. 8	107			187	24	5		29 27	
··· No. 8 ·· No. 9	243			243	25	18 24		43	
<u> </u>	159			159	7	24		3/	
" No. 11 " No. 12	162 142	8		162 142		4		29 22	4
··· No. 12 ·· No. 13	165			165	18	6		24	_
" No. 14	168		+	168	8	17		25	
" No. 15 " No. 16	241	-		241		11		61	.
" No. 17	200	· · · · · · · · · · · · · · · · · · ·		200	40	9		Takan a salaman harangan na sanagan kanan sanagan sanagan sa	
" No. 18	55	-		55	6	12		49 18	
" No. 19 " No. 20	181 223			181 223	20 7	15		28 22	
" No. 21	113 76			113	25	15 3,		28	
	76			76 193 108	,6	18 17		24	
" No. 23 " No. 24	193			193	62	17 19		79 24	· · · · · · · · · · · · · · · · · · ·
" No. 25	125			105	30	7		37	
" No. 26	73		+	73	7 14	10		17	
" No. 27 " No. 28	12-			99 145	14	4		17 18 23	· · · · · ·
" No. 29	73 99 145 158 322			158	77	4 37		81	
" No. 30	322	A-1-2-2-2-2-2-2-2-2-2-2-2-2-2-2-2-2-2-2-		322	20	37		57	·
" No. 31 " No. 32	264			264	63 36	10 62		73 9 8	· · · · · · · · · · · · · · · · · · ·
··· No. 33	139			139	48	8		56	
TOTAL SECTION NO. 3 5	5514	070		5514	798	485	070	1283	••••••••••••••••••••••••••••••••••••••
TOTAL SECTION NO. 2 10	2541	3		10544	2047	1623		3670	
	719			8720		ľ		4346	
GRAND TOTAL—Sections 1, 2 and 3 2	4774	1	or	24 778	5217	74082	OK	9299	
					1				

14

							,	
					·			
							¢	
na and a second seco		 	· · · · · · · · · · · · · · · · · · ·	 				

.

9 (320) 32 32 32 32 32 32 32 32 32 32 32 32 32	2028	10 34 73 47 19 13 47 19 13 4 16		101ALS 10715 101ALS 101	WOLVE SERTHA, M. BREW	4 7 EARLIA, MITCHELL	JAMES.T. WENNER	· · ·	2 S TOTALS	NAMES OF TOWNSHIPS AND ELECTION DISTRICTS CITY OF UTICA CITY OF WARREN
(320) (320) 32 33 110 140 32 32 110 13 13 13 13 13 13 13 13 13 13	60203867977	34377 479 134 16		180		17			78	T
(320) (320) 3 110 13 13 13 13 13 13 13 15 10 10 10	2028	73 47 19 13 44 161		11.3	20	5		í		LIIY OF WARREN
3 110 47 15 13 13 13 14 14 15 15 10	38 6 79 37 27 8	161		11.3	A.				25	Precinct No. 1
3 10 4' 5 3 3 3 3 3 3 15 0	38 6 79 37 27 8	161		367	nel	26			28	<u>" No. 2</u>
14 13 13 27 13 13 13 13 14 14 15 10	2937	161			00	12			40	" No. 3 " No. 4
14 13 13 27 13 13 13 13 14 14 15 10	2937	161		129	16	6			22	" No. 5
27 124 160 19 15 10	27 8	161		231	10	22			32	" No. 6
27 124 160 19 15 10	27 8			320	19	22			12 22 22 22 22 22 22 22 22 22 22 22 22 2	" No. 7
	8	51	•	188	4	21				<u>" No. 8</u>
. [6] 9. 15 10		40 54		262 182	<i>33</i>	23	1		42	" No. 9 " No. 10
. 9 15 10		19		187	18	05 11			29	<u> </u>
	0	64		154	1	21		- arms	29	" No. 12
10	52	46		198	13	9			24	" No. 13
22	26	46 83		189	4	19				" No. 14
		47		274	38	18	3		59	" No. 15
1/4	-/	49		168	2	21			and a subsequent former 1 is subsequent and a first part sector and as a sector of the	" No. 16 " No. 17
21 57		41/22		251	31	11			42	" No. 17 " No. 18
	3	55		72 218	8 17	10			27	" No. 19
14	4	103		5117	3	21			24	" No. 20
10	4	28		132	14	13)			27	" No. 21
్రా	2	103 28 32 25 57		132 84	3144	21 13 18 20			224224355	<u>" No. 22</u>
18	35	29		213	54	20	and the second second		34	" No. 23 " No. 24
a a	535377	22		120	24	161135			2	" <u>No. 24</u> "No. 25
4	13	41		117 844 113	2	//			15	··· No. 26
Ŷ	7	41 16 58		113	12	5			17	" No. 27
10	27	58		165	6	15			17	" No. 28
14	15	41 153		186	24. 2 12 630	22	ł		3-4	" No. 29
	æ7	153		580	10	44			14	" No. 30 " No. 31
	46 19	57		503	31	19			70 92	" No. 31 " No. 32
14	10	28		165 186 380 305 268	38	17			55	" No. 33
468	7	1794	OTC	6481			3	010	1232	- TOTAL SECTION NO. 3
836	8	341)		11779	1513	2062			3575	TOTAL SECTION NO. 2
८९५०	0	2755		10295	1915	2262	•		4177	TOTAL SECTION NO. 1
1999	15	8560	OTK	28555	4054	4927	3	大	8984	GRAND TOTAL—Sections 1, 2 and 3

15

i. 2 l . ; ; ; ---- ş.-..... -----. Take - Party product -· · · · · · . i. : •

1 •

and an increase

~2 Ì 1 ŝ ł -

		JINI												
						, T			A REPUBI	UDITO		,		
NAMES OF TOWNSHIPS AND ELECTION DISTRICTS							TOTALS						TOTALS	
CITY OF UTICA														
CITY OF WARREN Precinct No. 1														
" No. 2 " No. 3 " No. 4					*	<u>.</u>								
" No. 5 <u>" No. 6</u> " No. 7												•		
" No. 8 " No. 9														
" No. 10 " No. 11 " No. 12													2 	
" No. 13 " No. 14 " No. 15							1							
" No. 16 " No. 17		 		· · ·			•	 						
" No. 18 " No. 19 " No. 20							• • •							
" No. 21 " No. 21 " No. 22									÷					
" No. 23 " No. 24														
" No. 25 " No. 26				+			· · · · · · · · · · · · · · · · · · ·							J
" No. 27 " No. 28									 					
" No. 29 " No. 30 " No. 31														
<u> </u>		 			,						 		••••••••••••••••••••••••••••••••••••••	
TOTAL SECTION NO. 3														
TOTAL SECTION NO. 2							·							J
TOTAL SECTION NO. 1							-							
GRAND TOTAL—Sections 1, 2 and 3		 												
	ar of a second are to a second													
									-					· · · · · · · · · · · · · · · · · · ·
														••••••••••••••••••••••••••••••••••••••
							• 							• • • • • • • • • • • • • • • • • • •
							1 1	-	 					
							* 							
							-							
* .										 				
		<u> </u>					•						· · · ·	р
							· · ·		+		2 2 2 2 2 2 2	-		
		<u> </u>			<u> </u>									
	16	1	-	1	i	1	1	 -	1		1			d:

|

i

ţ

•

	FRANK E.LOHR	RICKEY	ELSH		- 9			
	4	And the second s	THOMAS S, WELSH	TOTALS	DANIELJ. BOLLIG		TOTALS	NAMES OF TOWNSHIPS AND ELECTION DISTRICTS
	- 44	15	45	104	+ 74	-	74	
	47 24 83	70 71	99 107	216	23		23 28	CITY OF WARREN Precinct No. 1 " No. 2
	83	75	278	430	38		38	" No. 3 " No. 4
	19 19	51	35 90	160	20		. 12	" <u>No. 4</u> "No. 5
	57	42	199	298	124		· 20 24	" No. 6
	52 44	60,	19 19	218	39		29 20	" No. 7 " No. 8
	63	61 71	204	239 218 328 228	37		39 33	" No. 9
	44 352	71	113 132	228	33		33	" No. 10 " No. 11
	32	59 39 83	116	18:	7 18		18	No. 11 " No. 12
	56	83	95	234			23	" No. 13
	28 60	69 64	130 223	227 34			23 51	"No. 14 "No. 15
	38	63		20	18		18	" No. 16
	27	106	179 58	312	41		41	" No. 17
	13 48 30 19 37 37 18	10	58	263	20		15	" <u>No. 18</u> "No. 19
	30	104 66 34 22 34 32 35 37 37 35 7 37 57	179	275			23	" No. 20
	36	34	98	162	28		28	" No. 21 " No. 22
	17	75	6/	26	72		22	" <u>No. 22</u> "No. 23
<u> </u>	35	30	81	26 /3(. 22		くろ	" No. 24
	18	54	62	134	4 35		35	
1 m m ² m m m m m m m m m m m m m m m m m m m	10	31	25	104 124	- 16		16	" No. 26 " No. 27
	328	53	115	196	. 20		20	" No. 28
	37	57	121	21. 480	80		80	" No. 29
- 	84	174	120	480	o 56		56	" No. 30 " No. 31
	66 56	174		31	66 3 90		90	"No. 31
	59			19.	5 58		28	
/	375	2193	4096	07 7660	4 1188	δ	1/88	TOTAL SECTION NO. 3
		3074			3359		3359	TOTAL SECTION NO. 2
		2577.	1	11 467			4011	TOTAL SECTION NO. 1
	1		17973		78558	or	8558	GRAND TOTAL—Sections 1, 2 and 3

17

э, • • . : a ŝ Ę ł بتحاميصهم بوسيان والإنصام محمط محاد التاري بتهيتها وتادي • t 1911. -.

a Maria anta a parte da constante d ----

. .

						COD(
	<i>₹</i>			ż	וח		DNERS	RTY					
	- À		Lei	- E									
	HAROLD G. BROCKMA	BEERALD.R. CHORES	PH IMONDG-MARKLE							•			
	ζ.	e de la comercia de l	8	WALTER, USKUPNY						-			
NAMES OF	20		W.	3								LS LS	
TOWNSHIPS AND	2			S								IOTALS	
ELECTION DISTRICTS	3G		, Ņ	r z								2	2
	ゴ		ģ	X									
	8	Ŕ		Ë,									
	¥۲	y y											
CITY OF UTICA	46	28	Ŵ	6								140	
CITY OF WARREN									-				
Precinct No. 1	102	52	78	51								283	
<u> </u>	102 67	55-49	118	51 26 169								283 255	
" No. 3	111 32	48	247	169								575	· · · · · · · · · · · · · · · · · · ·
··· No. 4	32	13	.34	15.			ļ					94	
" No. 5	70	44	34	28							-	176	
<u> </u>	64 70	67	135	73 82								359	 _
···· No. 7	10	41 35	115	80	-							308 266	··· ···
<u>" No. 8</u>	96	35	61	54									•
" No. 9	<i>164</i> 67	705025	103 11	72								409 283	·
110. 10	45	25	143	49			<u> </u>						
" No. 11 " No. 12	101	27	72	42							-	264	· · · · · · · · · · · · · · · · · · ·
··· No. 13	104	47	94										
" No. 14		52	134	42 24								287 303	
" No. 15	93 81	52 39 31	195	132								437	
" No. 16	91	31	95	28								245	
" No. 17	142	7/	91	59								363	
" No. 18	142 27 81	12	9 1 53	8								100	
" No. 19	81	33	132	73				1				319	
" No. 20	173	31	95 60	65								364	
" No. 21	173 84 30 60 69 49 37 37 3	33 31 35	60	73 65 40 21								100 319 364 219 131	
<u> </u>	ંડેઝ	27	51	21	<u> </u>							/3/	
" No. 23	60	22 16 37	143 45 40	88								3/3	
<u> </u>	69	16	43	44 37								174	
" No. 25 " No. 26	77	3/	40	31								135	
11V. 4V	21	77	60	111								133	
" No. 27 " No. 28	97	22	62 71 85	44 37								155	· · · · · · · · · · · · · · · · · ·
" No. 29	97 81	Ug	24	55	,			+				249	*
" No. 30	125	29 17 33 49 121 35	64	116								252 249 579	
	105	35	152	-157								443	
" No. 32	147	57	90	91	e						- 1 4	379	•
" No. 33	147 72	64	65	91 42								243	
TOTAL SECTION NO. 3 2	803	1427	3355	1922		0	12		······	•		9507	
TOTAL SECTION NO. 2	690	2574	6015	3124	· · · · · · · · · · · · · · · · · · ·						· · · · · ·	17 403	
TOTAL SECTION NO. 1 4	427											15005	
GRAND TOTAL—Sections 1, 2 and 3	920	481	50 rd	490							4	11715	
				• 1	· · · · · · · · · · · · · · · · · · ·								
		· · · · ·				. ,			-				

						-		~		1	
· · · · · · · · · · ·						- -					
		•			-						
											· · · · · · · · · · · · · · · · · · ·
					C .						
									·		
											11
											· ····
											· · · · · · · ·
· · · · · · · · · · · · · · · · · · ·			· · · · · · · · · ·				 -				
	-				·						

I

				 	RE			RTY						
	DHILLIPTMULLIGAN	& MARIONE.NANCE											TOTALS	NAMES OF TOWNSHIPS AND ELECTION DISTRICTS
	76	48							<u> </u>			/	24	CITY OF UTICA CITY OF WARREN
	21 22 36	14	5										35 45	Precinct No. 1 " No. 2
	36	14320			•••	· · · · · · · · · · · · ·							520	" No. 3
	12	14 24											26	" No. 5
	25 31	24	مور ورد دا – ۱۹۹۰ را ومیه ر	 			••• •• •• ••					3	49	" No. 6 " No. 7
•	ならろうみるろろう	13 30 19											25	<u>" No. 8</u> " No. 9
	32	19										1	71	" No. 10
•	17	22 18	· · · · · · · · · · · · · · · · · · ·							•		2	14 1 35	" No. 11 " No. 12
	16 18	15		· · ·			- -						33	" No. 13 " No. 14
	49	35								1			84	" No. 15
	49 22 34	12 27				-							34 61	" No. 17
	16 22 18		har eo coco adende d'or dan ce e				· · · · ·						27 41	"No. 18 "No. 19
	18	19 3/9 458	n an	 	······					analis Pro Millord an			41 31 44	" No. 20 " No. 21
	16	19		 · · · · · · · · · · · · · · · · · · ·						-			35	" No. 22
	21686	40	· · ·									1	16 31	" No. 23 " No. 24
	28	28	,										5627	" No. 25 " No. 26
	14	14	مەدىرى يەر				- 1998 ().				· · · · · · · · · · · · · · · · · · ·		3/622	" No. 27
	11417117953	14 46 45 66			ļ			j 				1	17	" No. 29
	47	35	•	 								/	82	" No. 30 " No. 31
· · · · · · · · · · · · · · · · · · ·	125	66						 					0441	" No. 32
													95	110. 00
		829	,					arc		-		18	62	TOTAL SECTION NO. 3
3	\$34	2501										S	535	TOTAL SECTION NO. 2
3	585	2886										64	71	TOTAL SECTION NO. 1
	652	621	6	 		070						138	68	GRAND TOTAL—Sections 1, 2 and 3
				 										-
·				 										
			••	ĺ								· · · · · · · · · ·		

19

4. . . 1 ÷Ĥ ••• -------. . . Ì and the second ! 懼 ·į : 1 - í

÷.

			Y SUR							Y SURV					
		JEMOC	RATIC	FARIY											
NAMES OF						TOTALS					:	- -	TOTALS		
ELECTION DISTRICTS						2							5		
CITY OF UTICA CITY OF WARREN															
Precinct No. 1 " No. 2	 														
" No. 3 " No. 4	 														
" No. 5 " No. 6 " No. 7	 												· · · · · · · · · · · · · · · · · · ·		
··· No. 8 ·· No. 9			· · · · · · · · · · · · · · · · · · ·												· · · · ·
" No. 10 " No. 11												 			
" No. 12 " No. 13															
" No. 14 " No. 15															
" No. 16 " No. 17 " No. 18							4								
" No. 19 " No. 20															
" No. 21 " No. 22															
" No. 23 " No. 24	 						1								
" No. 25 " No. 26 " No. 27	··-														
" No. 27 " No. 28 " No. 29															
" No. 30 " No. 31															
"No. 32 "No. 33			-										-		
TOTAL SECTION NO. 3															-
TOTAL SECTION NO. 2															U -
TOTAL SECTION NO. 1											-				
GRAND TOTAL—Sections 1, 2 and 3											-				
	 								}						
	 · · · · ·														
· · · · · · · · · · · · · · · · · · ·											 				
	 	-	· · ·												
	 												-		
						; ;								, , ,	
								、							
															· • •
									-						
	 					· · · · · · · · · · · · · · · · · · ·						· ·			·
													-		
					-			 							
					<u> </u>				<u> </u>	<u> </u>	<u> </u>				

20 ,

	JIN		JIEJ, UENERAL II				
				TOTALS		TOTALS	NAMES OF TOWNSHIPS AND ELECTION DISTRICTS
			-				CITY OF UTICA CITY OF WARREN
		· · · · · · · · · · · · · · · ·					Precinct No. 1
							" No. 4 " No. 5 " No. 6
							" No. 7 " No. 8 " No. 9
-							" No. 10 " No. 11 " No. 12
			· · · · · · · · · · · · · · · · · · ·				" No. 13 " No. 14 " No. 15
							" No. 16 " No. 17 " No. 18
							" No. 19 " No. 20 " No. 21
							"No. 22 "No. 23 "No. 24
							" No. 25 " No. 26 " No. 27
			1				" No. 28 " No. 29 " No. 30 " No. 31
							" No. 31 " No. 32 " No. 33
-					· · · · · · · · · · · · · · · · · · ·		TOTAL SECTION NO. 3 TOTAL SECTION NO. 2
							TOTAL SECTION NO. 2 TOTAL SECTION NO. 1
							GRAND TOTAL—Sections 1, 2 and 3

23

; 1 ----: • -----÷ - -------------. ------.

.

	 			ES, GENE			JN, IUESDAT,	, AUGUST 2nd,	, 1960 	
					PROBAT	E JUDGI	E			
NAMES OF TOWNSHIPS AND ELECTION DISTRICTS	CECIL, A. BYERS	STOHN H. KESSEL		STOSEPH. V. TROMBLY					TOTALS	
CITY OF UTICA	38 3	9 54	88	40					299	
CITY OF WARREN Precinct No. 1			98	79					431	
" <u>No. 2</u> "No. 3	101 6	9 86 7 744 7 144 3 50 6 109	205	170					412	
<u> </u>	63 2	3 50	40 70	54					178	
" <u>No. 6</u> "No. 7	119 46 143 6 2 2 7 4 1436 3 2 7 4		205 48 70 125 138 138	141	· · · · · · · · · · · · · · · · · · ·				276 572 415 466	
" <u>No. 8</u> "No. 9	124 6:	4 47	103 165 199	98	·				466 575 430	
" <u>No. 10</u> "No. 11	119 46 1436 6 2 2 7 4 14 26 3 1 7 4 14 26 3 1 7 4 14 29 4 10 4 13 6 13 6 13 6 13 6 13 6 13 6 13 6 13 6	0 68	109 187	13/ 46 87					428	
<u> </u>	101 40 90 3 138 3	5 51 9 99	87 70 94 91	64 96					332 418	· · · · · · · · · · · · · · · · · · ·
<u> </u>	125 6	100 100 100 100 108 108	41 198	64 96 86 173	• ·····		n, lafahili salah sa pala nga sugan pangan salamagan		410	
" No. 16 " No. 17	76 29	3 69 1 114	65	79 157 35					327	
" No. 18 " No. 19	32 19	5 28 3 48	31	35					627 144 443	
" No. 20 " No. 21	154 39	7 70	132 71	103		+			498	
" No. 22 " No. 23	333333333333333333333333333333333333333	2 24	31 132 132 132 132 132 132 132 132 132 1	10365					443 498 294 211 549 266 261 202	
" No. 24 No. 25	51 3	4 42	46 66	53					266	
No. 26 (* No. 27	48 22	3 24	47 44	49 42					202 201	
" No. 28 " No. 29	46 30	5 82	75	63					323 483	
" No. 30 " No. 31	144 15	-8 123 6 60	239	197 164	,	-			201 323 483 861 669	
" No. 32 " No. 33	95 15 131 8 72 4	2 71	194 167 90	173		+			<u>624</u> 374	۰. ۲.
	15817:		And a supervised strength			0	5		14392	
	144310				; 				26195	· · · · · · · · · · · · · · · · · · ·
	1876299	•			۲ ۱۰۰۰				25583	
GRAND TOTAL—Sections 1, 2 and 3	178 22	1 . 5	20	00	·	or			66170	
	1, 482	2 805 V	9° (†	?						
					i					
·			•			+				· · · · · · · · · · · · · · · · · · ·
								•	•	U _
· · · ·								1		
						-				
		···			· · · · · · · · · · · · · · · · · · ·					
				+						
				+						
			- -						······································	
				· · · · · · · · · · · · · · · · · · ·						
		·			· · · · · · · · · · · · · · · · · · ·	}				
							·····		· · · · · · · · · · · · · · · ·	
		, bi,				·		and Prove (1997) (1997) (1997)		
		venue -	+	++		-				
			1							•
			†	++-		-				

		•		•	•	•	
							NAMES OF TOWNSHIPS AND ELECTION DISTRICTS
n in ann i famhaidh a bar a' Ma (1947)		· · · · · · · · · · · · · · · · · · ·				 	
	YES	ΝΟ	YES	NO	YES	NO	CITY OF UTICA CITY OF WARREN Precinct No. 1 " No. 2
		· · · · · · · · · · · · · · · · · · ·					" No. 3 " No. 4
							" No. 5 " No. 6 " No. 7 " No. 8
-							" No. 9 " No. 10 " No. 11 " No. 12
							" No. 13 " No. 14
							" No. 15 " No. 16 " No. 17 " No. 18
							<pre>'' No. 19 '' No. 20 '' No. 21 '' No. 22</pre>
					a di tangan ang		" No. 23 " No. 24 " No. 25 " No. 26
							" No. 27 " No. 28 " No. 29 " No. 30
		,					" No. 31 " No. 32 " No. 33
							TOTAL SECTION NO. 3
							TOTAL SECTION NO. 2 TOTAL SECTION NO. 1
	•						GRAND TOTAL—Sections 1, 2 and 3
		;					
		· · · · · · · · · · · · · · · · · · ·			• • • •		
		Set a second			: 		
	•						
1	1			1			

'27

•

and they were given for the followin			
EDWARD CONNOR	received The Thansaul Seil Hundred Eighty	votes	3680
JAMES M. HARE	received Twelve Theusand Fin Hundred Sea	votes	12506
JOHN B. SWAINSON	received Twenty Round Four Hundred Farty - An	votes	20447
	received	votes	· · · · · · · · ·
	received	votes	
	TOTAL	votes	36633
The whole number of votes given by	the Republican Party for candidates for the office of		
Governor was Jew Shaw	uner Time Hundred Fifty		10950
and they were given for the following	g named persons:		
PAUL D. BAGWELL	received Tere Thousand Rive Hundred Fefty	votes	10950
	received	votes	
	received	votes	-
	received	votes	
	TOTAL	votes	10950
The whole number of votes given by	the Democratic Party for candidates for the office of		
Lieutenant Governor was Ru	rty-Oue Thancan Deventy-Oue		31071
and they were given for the following	g named persons:		
WILLIAM J. COUGHLIN	received five Thanked Two Hundred Thinky - Nine		5299
GEORGE H. DOUGHERTY	received aven Thomand The Hundred Fifty One received Line Thansand Two Hundred Territy Ca	, votes	7351
t. John lesinski	received in Thannud Two Hundred Tiventy Ca	votes	9221
RICHARD F. VANDER VEEN	received Vine Phanened 2000 Hundred	votes	9200
	received	votes	
	TOTAL	votes	31071

 and they were given for the followir	ng named persons:		· · · · · ·	
EDWARD HUTCHINSON	received Three Thousand Five Hunde	ed Fatty votes	3540	
CLARENCE A. REID	received Sice Thousand Fire Hundred	1 Ninety-Spree votes	6593	
Miecelennemes	received Suro	Q votes	2	
	received	votes		
	received	votes	1	· · · · · · · · · ·
· · · · · · · ·	received	votes		
 	received	votes	r	
	received	votes		
A a h h	TOTAL	votes	10135	
AL CONTRACTOR OF A CONTRACTOR OFTA				

	by Aroen Theusaul Two Hundred Dighty Two		27282
and they were given for the following r			
PATRICK V. McNAMARA	received Turnety burn Prawer Iwo Hundred Eighty- Fuo	votes	27282
	received	votes	
•	received	votes	
	received	votes	
	received	votes	
	received	votes	
<i>i</i> .	received	votes	
	received	votes	
	TOTAL	votes	27282
	e Republican Party for candidates for the office of		
United States Senator was Fuc -	Thousand Fono Hundred Forty-Three		10443
and they were given for the following r	named persons:		
ALVIN M. BENTLEY	received The mand Fire Hundred Fifteen	votes	6515
DONALD S. LEONARD	received Prece Thansand Nine Hundred Twenty - Eight	votes	3928
	received	votes	
	TOTAL	votes	10443
The whole number of votes given by the	e Democratic Party for candidates for the office of		
Representative in Congress <i>7</i> tん	District was Leventy Nine Thansand line Hundrad Twenty - neve	•	29629
and they were given for the following r	named persons:		
HENRY J. LESINSKI JR.	received Deven Praceaul Two Hundred Sixty - Eight	votes	7268
FAMES G.OHARA	received wenty - Two Phonened The Handred Sitty - Due	votes	22361
	received	votes	
· .	TOTAL	votes	29629

29

and they were given for the following named persons:

ROBERT J. MGINTOSH

receivedline Thansand One Handred Silty 9160 votes received votes 9160 TOTAL votes

30

	4				
		Democratic Party for candidates for the office of			
·	State Senator // th District was_	Twenty Devac Proneaux Three Hundred Deventy Chi	1	27371	an a
	and they were given for the following na		, · ·		· · · ·
	GEORGE C. STEEH	received hirteen Thousand Eight Hundred Somety - Fau received Thirteen Thousand Faur Hundred Ninety - Love	Votes	13874	
	PATRICK WALSH	received histeen Thousand Faur Hundred Ninety - Swe	votes	13497	
		received	votes		· · · · · · · · · · · · · · · · · · ·
	· · ·	received	votes		· · · · · · · · · ·
		received	votes		
		received	votes		
		received	votes		
		received	votes		· 📕
		TOTAL	votes	27371	
		Republican Party for candidates for the office of			
		Fight Thansand Two Hundred Sixty-From		8265	
	and they were given for the following name			_	· · · · · ·
	GARRY THOMPSON	received Bigh Thousand Iwo Hundred bioty-Fire	votes	8265	
· · · ·	· · ·	received	votes		
		received	votes		
		received	votes		
		received	votes		· · · · · · · · · · · · · · · · · · ·
		received	votes		
		received	votes		
		received	votes	0- 1	
		TOTAL	votes	8265	
м т. С. С. С		Democratic Party for candidates for the office of			
	Representative in State Legislature			10208	
	and they were given for the following na				
	LEO A. MANKOWSKI	received Due Phousand Sine Hundred Thirty Fiver	votes	1635	· · · · ·
	WILLIAM ROMANO	received from Thousand Disty Eight	votes	5068	
	JACK L. WARD	received les Thansaul Seven Hundred Eighty- Icoo	votes	1782	
	FRANK ZAGAISKI	receive Que Frencand Quer Handred Timity . Three	votes	1723	
		received	votes		a waa waxaana a
ж. ч		received	votes		10 11 10 1 MM
10 - 11 - 11 - 11 - 11 - 11 - 11 - 11 -		received	votes		
	n de la constante de	received	votes votes	10208	
alarana y anang pang pang pang pang bahar katalapan katalapan katalapan katalapan katalapan katalapan katalapan T	The sub-large large (TOTES		
and and the second s		Republican Party for candidates for the office of /st Dist. was		1853	
	Representative in State Legislature		1		· · · · · · · · · · · · · · · · · · ·
	and they were given for the following na MELVILLE J. BAKER	receive Que Thousand Bight Hundred Fifty There "	votes	1135	
··· · · · · · · · · ·			votes votes	4.0	······
and a second	KOSE T. FULK	received Deven Hundred Dighteen	votes		· · · · · · · · · · · · · · · · · · ·
en e e		received	votes		
		received	votes		- · · · - •
		received	votes		
		received	votes		t an i pin pin pin i na i si
		received	votes		
	················	TOTAL	votes	1853	

Representative in State Legislature	e 2ND	Dist. was fifteen Thansand Firs I	fundred Nine	15209
and they were given for the following n	amed persons:			
Јонн Т. Вошман	receive Gight	Browners Fin Hundred Farty	- Ded votes	8546
PHILIP RIZZO	received	. Theusand One Hundred Sin	teen votes	3116
FRANK D. SPY BROOK	_ `	c Thomas Fir Handred Fa		3547
	received		votes	
	received		votes	
	received		votes	
	received		votes	
:	received		votes	1-0-0
	TOTAL		votes	15209
The whole number of votes given by the	Republican Pa	_		
Representative in State Legislature	· ZND	Dist. was Phree Phaneus Dig Huma	un Eifay Jeoo	3682
and they were given for the following no		· · · · · · · · · · · · · · · · · · ·	v	
ROBERT G. POWELL	received	Themand Dis Hunder Eigla	Two votes	3682
	received	Ū	votes	
	received		votes	
	TOTAL		votes	3682
The whole number of votes given by the				
			•	31130-
Prosecuting Attorney was Thirty		saul Three Stundred Th	erty	34330
and they were given for the following no	~ ~ ~			
JOHN B. BRUFF		housand Kight Handred Shirte		9813
DANIEL COSMENCO		Phananus The Hundred Factor		3346
GEORGE N. PARRIS	<u>_</u>	r Rousead New Hundred Farty	1	12948
ROY W. ROGENSUES	received	Prannand Inon Humand I were	Ty-Three votes	8223
	received		votes	
			votes	34330
יין איז	TOTAL		nage (18 m) generally have been a to be a second and an and a second second second second second second second	
The whole number of votes given by the		rrty for candidates for the office of		
	Republican Pa			8750
The whole number of votes given by the Prosecuting Attorney was and they were given for the following no	Republican Pa Thausaud amed persons:	Devu Hunarca Fifty		8750
Prosecuting Attorney was	Republican Pa Thausaud amed persons:	Devu Hunarca Fifty	Fifty votes	
Prosecuting Attorney was with and they were given for the following no	Republican Pa Thausaud amed persons:		Fifty votes votes	
Prosecuting Attorney was with and they were given for the following no	Republican Pa Thausaud amed persons: receive	Devu Hunarca Fifty	votes	
Prosecuting Attorney was with and they were given for the following no	Republican Pa Thausaud amed persons: received received received	Devu Hunarca Fifty	votes votes	
Prosecuting Attorney was with and they were given for the following no	Republican Pa Thausaud amed persons: received received received received	Devu Hunarca Fifty	votes votes votes	
Prosecuting Attorney was with and they were given for the following no	Republican Pa Thausaud amed persons: received received received received received	Devu Hunarca Fifty	votes votes votes votes	
Prosecuting Attorney was with and they were given for the following no	Republican Pa Thausaud amed persons: received received received received received received received	Devu Hunarca Fifty	votes votes votes votes votes	
Prosecuting Attorney was with and they were given for the following no	Republican Pa Thausaud amed persons: received received received received received received received received	Devu Hunarca Fifty	votes votes votes votes votes votes votes	
Prosecuting Attorney was with and they were given for the following no	Republican Pa Thausaud amed persons: received received received received received received received received received received	Devu Hunarca Fifty	votes votes votes votes votes votes votes votes	8750
Prosecuting Attorney was with and they were given for the following no	Republican Pa Thausaud amed persons: received received received received received received received received	Devu Hunarca Fifty	votes votes votes votes votes votes votes	8750 8750 8750
Prosecuting Attorney was with and they were given for the following no	Republican Pa Thausaud amed persons: received received received received received received received received received received	Devu Hunarca Fifty	votes votes votes votes votes votes votes votes	8750
Prosecuting Attorney was with and they were given for the following no	Republican Pa Thausaud amed persons: received received received received received received received received received received	Devu Hunarca Fifty	votes votes votes votes votes votes votes votes	8750
Prosecuting Attorney was with and they were given for the following no	Republican Pa Thausaud amed persons: received received received received received received received received received received	Devu Hunarca Fifty	votes votes votes votes votes votes votes votes	8750
Prosecuting Attorney was with and they were given for the following no	Republican Pa Thausaud amed persons: received received received received received received received received received received	Devu Hunarca Fifty	votes votes votes votes votes votes votes votes	8750
Prosecuting Attorney was with and they were given for the following no	Republican Pa Thausaud amed persons: received received received received received received received received received received	Devu Hunarca Fifty	votes votes votes votes votes votes votes votes	8750
Prosecuting Attorney was with and they were given for the following no	Republican Pa Thausaud amed persons: received received received received received received received received received received	Devu Hunarca Fifty	votes votes votes votes votes votes votes votes	8750
Prosecuting Attorney was with and they were given for the following no	Republican Pa Thausaud amed persons: received received received received received received received received received received	Devu Hunarca Fifty	votes votes votes votes votes votes votes votes	8750
Prosecuting Attorney was with and they were given for the following no	Republican Pa Thausaud amed persons: received received received received received received received received received received	Devu Hunarca Fifty	votes votes votes votes votes votes votes votes	8750
Prosecuting Attorney was with and they were given for the following no	Republican Pa Thausaud amed persons: received received received received received received received received received received	Devu Hunarca Fifty	votes votes votes votes votes votes votes votes	8750

and they were given for the following		£ 1, 11 . C	1. 11. '	25880
HARLEY ENSIGN LAWRENCE ÖEHMKE	received Constry-Fire Phonenel &	sight Mundred big		20000
LAWRENCE UCHMAL	received Our		votes	
	received		votes	
	received		votes	
	received		votes	÷
	received		votes	
	TOTAL		votes	25890
neriff was Bight Them ad they were given for the following	the Republican Party for candidates for and Div Hundred bighty g named persons:	- Nie	ine votes	8689
Sheriff was Bight There and they were given for the following	the Republican Party for candidates for and Div Mundred bighty g named persons:	- Nie	votes votes	8689
Sheriff was Bight There and they were given for the following	the Republican Party for candidates for and Die Hundred Eighty g named persons: receiver ight Theman Die H	- Nie		8689
Sheriff was Bight There and they were given for the following	the Republican Party for candidates for and Div Mundred Eighty g named persons: received	- Nie	votes	8689
sheriff was bight Them and they were given for the following	the Republican Party for candidates for and Div Nundred Eighty g named persons: received received received	- Nie	votes votes	8689
a d	the Republican Party for candidates for and Dir Hundred Eighty g named persons: received received received received received received	- Nie	votes votes votes	8689
Sheriff was Bight There and they were given for the following	the Republican Party for candidates for aud Div Hundred Eighty g named persons: received received received received received	- Nie	votes votes votes votes	8689
sheriff was Bight There and they were given for the following	the Republican Party for candidates for and Dir Hundred Eighty g named persons: received received received received received received	- Nie	votes votes votes votes votes	8689
sheriff was bight Them and they were given for the following	the Republican Party for candidates for and Dir Hundred Eighty g named persons: received received received received received received received received	- Nie	votes votes votes votes votes votes	8689
sheriff was bight Them and they were given for the following	the Republican Party for candidates for and Div Mundred Eighty g named persons: received received received received received received received received received received received	- Nie	votes votes votes votes votes votes votes	8689
sheriff was Bight There and they were given for the following	the Republican Party for candidates for and Div Mundred Eighty g named persons: received received received received received received received received received received	- Nie	votes votes votes votes votes votes votes votes	8689
sheriff was bight Them and they were given for the following	the Republican Party for candidates for and Div Mundred Eighty g named persons: received received received received received received received received received received received received received received received received	- Nie	votes votes votes votes votes votes votes votes votes votes	8689
sheriff was bight Them and they were given for the following	the Republican Party for candidates for and Div Mundred Eighty g named persons: received	- Nie	votes votes votes votes votes votes votes votes votes votes votes	8689
Sheriff was Sight Jhun and they were given for the following WILLIAM S. SUMNER	the Republican Party for candidates for and Dir Hundred Eighty g named persons: received rec	- Niev untres Eighty - N	votes votes votes votes votes votes votes votes votes votes votes votes votes	8689
Sheriff was Sight Jhun and they were given for the following WILLIAM S. SUMNER	the Republican Party for candidates for and Div Mundred Bighty g named persons: received Just Theman Div He received rece	- Niev untres Eighty - N	votes votes votes votes votes votes votes votes votes votes votes votes votes	8689

32

Nem 1 Mar 1 - 1 - 1 - 1 - 1 - 1 - 1 - 1 - 1 - 1		received	votes		
Fig. 1.1. at the second		received	votes		- 🔜
		received	votes		
		received	votes		4
	I	received	votes		
		received	votes		· • • • • • • •
		received	votes		
		received	votes		
· · · · · ·		received	votes		-
··· · · · · · · · · · · · · · · · · ·		TOTAL		30890	
			· · · · · · · · · · · · · · · · · · ·		

\mathbf{A}	the Republican Party for candi			
County Clerk was Deven A	roceaud bight Aund	red Tenety-Iwo		7
and they were given for the following		ant en la suit de		
MINNA GINGRICH	received Deven Theman	Fight Hundred Nivety	-Juo votes	7
	received	V	votes	
	received		votes	
	received		votes	
$(2^{-1})^{-1}$	received		votes	
	received	$(a_1,\ldots,a_n)_{n \in \mathbb{N}}$	votes	
4 - -	received	$M_{\rm eff} = 1 + 1$	vote s	
	received	14	votes	
	received		votes	
	received		votes	
	received		votes	
	received	$\phi_{ij} = -\frac{1}{2} V_{ij}$	vote s	
	TOTAL		votes	7
and they were given for the following		gravitari in a wante 🦉		
and they were given for the following	g named persons: received <i>uventy-Fauv</i> M	aurent Gevon Hundred Suncti	- Finn votes	
and they were given for the following LYNN WHALEN EDWARD KREITER	g named persons: received <i>Greaty-Faur</i> M received Mile	gravitari in a wante 🦉	- Fuur votes votes	
and they were given for the following	g named persons: received <i>Weaty-Faux Th</i> received <i>Faue</i> received Oue	gravitari in a wante 🦉	- Faur votes votes votes	
and they were given for the following LYNN WHALEN EDWARD KREITER	g named persons: received <i>Sweaty-Faur M</i> received <i>Frace</i> received Oue received	gravitari in a wante 🦉	y- Faus votes votes votes votes	
and they were given for the following LYNN WHALEN EDWARD KREITER	g named persons: received <i>Aventy-Paux M</i> received <i>Acce</i> received <i>Oue</i> received received	gravitari in a wante 🦉	y- Fun votes votes votes votes votes votes	
and they were given for the following LYNN WHALEN EDWARD KREITER	g named persons: received <i>Directly Paur M</i> received <i>Free</i> received Oue received received received	gravitari in a wante 🦉	- Fun votes votes votes votes votes votes votes	
and they were given for the following LYNN WHALEN EDWARD KREITER	g named persons: received <i>Dreuty-Paur M</i> received <i>Appen</i> received received received received received	gravitari in a wante 🦉	y- Fun votes votes votes votes votes votes	
and they were given for the following LYNN WHALEN EDWARD KREITER	g named persons: received <i>Weaty-Faux</i> M received <i>Faue</i> received received received received received received	gravitari in a wante 🦉	- Fun votes votes votes votes votes votes votes votes	
and they were given for the following LYNN WHALEN EDWARD KREITER	g named persons: received <i>Weaty-Faux</i> M received <i>Faue</i> received received received received received received received	gravitari in a wante 🦉	- Fue Votes votes votes votes votes votes votes votes votes	
and they were given for the following LYNN WHALEN EDWARD KREITER	g named persons: received Weaty-Faux M received Frace received received received received received received received received received	gravitari in a wante 🦉	- Fuer Votes votes votes votes votes votes votes votes votes votes votes	24 Z4
and they were given for the following LYNN WHALEN EDWARD KREITER	g named persons: received Weaty-Faux Me received Frace received received received received received received received received received received	gravitari in a wante 🦉	- Fuer Votes votes votes votes votes votes votes votes votes votes votes votes	
and they were given for the following LYNN WHALEN EDWARD KREITER	g named persons: received Weaty-Faux M received Frace received received received received received received received received received	gravitari in a wante 🦉	- June Votes votes votes votes votes votes votes votes votes votes votes votes votes votes votes votes	24
and they were given for the following LYNN WHALEN EDWARD KREITER HARRY DIEHL	g named persons: received Weaty-Faux M received Free received Oue received received received received received received received received received received received received received	energia de la construir de la cons	- June Votes votes votes votes votes votes votes votes votes votes votes votes votes votes votes votes	24
and they were given for the following LYNN WHALEN EDWARD KREITER HARRY DIEHL The whole number of votes given by	g named persons: received Weaty-Faar Marce received Free received received received received received received received received received received received received received received received received received received	dates for the office of	- June Votes votes votes votes votes votes votes votes votes votes votes votes votes votes votes	24
and they were given for the following LYNN WHALEN EDWARD KREITER HARRY DIEHL The whole number of votes given by County Treasurer was Muic c	g named persons: received Weaty-Faux Ma received Race received Oue received received received received received received received received received received received received received received received received	dates for the office of	- June Votes votes votes votes votes votes votes votes votes votes votes votes votes votes votes	24
and they were given for the following LYNN WHALEN EDWARD KREITER HARRY DIEHL The whole number of votes given by County Treasurer was Muice a and they were given for the following	g named persons: received Weaty-Faav Me received Face received Oue received	dates for the office of Much Aciety-Nine	votes votes votes votes votes votes votes votes votes votes votes votes votes votes votes	24 Z4
and they were given for the following LYNN WHALEN EDWARD KREITER HARRY DIEHL The whole number of votes given by County Treasurer was Muic c and they were given for the followin WILLIAM H. COLBY	g named persons: received Weaty-Faav Me received Face received Oue received	dates for the office of Much Aciety-Nine	votes votes votes votes votes votes votes votes votes votes votes votes votes votes votes	24
and they were given for the following LYNN WHALEN EDWARD KREITER HARRY DIEHL The whole number of votes given by County Treasurer was Muic c and they were given for the followin	g named persons: received Weaty-Faav Me received Face received Oue received	dates for the office of	votes votes votes votes votes votes votes votes votes votes votes votes votes votes votes	2

33

				μ		
		received	$\frac{1}{2} y = \frac{1}{2} \left(\frac{1}{2} \right)^2 \left(\frac{1}{$	votes		
		received		votes		
		received		votes	- · · ·	
_	5.A.	received		votes		
		received	$\{x_i\}_{i \in I} \in \{x_i\}$	votes		
		received		votes	· · ·	
		received		votes		
		received		votes		
		received		votes		
		TOTAL		votes	9299	

negister of peeas was a fination	File Plan 1 22- Klass File 2in	~	10
1	Light Thousand File Hundred Fifty - Five		28555
and they were given for the following no	• • • •	_	16
AARON BURR	receivedicitien Thousand New Hundred Theisty - Friz	votes	19995
LDWARD J. JAULMHNI	V received Bight Thansand Five Hundred Staty,	votes	8560
* *	received	votes	
	received	votes	
	received	votes	
	received	vote s	
	received	vote s	
	received	votes	
·····	TOTAL	votes	28555
BERTHA M. BREW	received Four Thousand Fifty Four	votes	
			4054
EARL A. MITCHELL	received Four Phensaul Nice Hunsel Sweety Leon		4054 4927
EARL A. MITCHELL			
EARL A. MITCHELL	received Four Phensaul Nice Hunsel Sweety Leon	votes	4927
EARL A. MITCHELL	received Fran Phansand Nin Annul Iwenty Sever received Free	votes	4927
····	received Fran Phansaul New Hundel Leventy Seon received France received	votes votes votes	4927
EARL A. MITCHELL	received Fran Phansaul New Hundred Leventy Sever received Three received received	votes votes votes votes	4927
EARL A. MITCHELL	received Fran Phansaul Nin Hundred Leventy Seon received Three received received received	votes votes votes votes votes	4927
EARL A. MITCHELL	received Fran Phansaul New Anniel Liverty Sear received received received received received	votes votes votes votes votes votes	4927
EARL A. MITCHELL	received Fran Phansaul New Anniel Liverty Sear received received received received received received	votes votes votes votes votes votes votes	4927
EARL A. MITCHELL	received Fran Phansaul New Annual Liverity Sear received received received received received received received	votes votes votes votes votes votes votes votes	4927
EARL A. MITCHELL	received Fran Phansaul New Annual Liverity Sear received received received received received received received received	votes votes votes votes votes votes votes votes votes	4927 3
EARL A. MITCHELL	received Fran Preuseul Nin Anniel Iwenty Seon received received received received received received received received received	votes votes votes votes votes votes votes votes votes votes	4927
EARL A. MITCHELL JAMES T. WENNERHOUSE The whole number of votes given by the	received Faus Phansaul New Annlul Sweety Seon received received received received received received received received received received received TOTAL Democratic Party for candidates for the office of	votes votes votes votes votes votes votes votes votes votes votes	4927 3
EARL A. MITCHELL JAMES T. WENNERHOUSE The whole number of votes given by the Auditor was REPRESENTATIVE	received Faus Phansaul New Annlul Sweety Seon received Free received received received received received received received received received TOTAL Democratic Party for candidates for the office of IN STATE LEGISLATURE SRD DISTRICT	votes votes votes votes votes votes votes votes votes votes votes	4927 3
EARL A. MITCHELL JAMES T. WENNERHOUSE The whole number of votes given by the Auditor was REPRESENTATIVE and they were given for the following n	received Frue Theusaul New Hundred Iwenty Seon received Thee received recei	votes votes votes votes votes votes votes votes votes votes	4927 3 8984
EARL A. MITCHELL JAMES T. WENNERHOUSE The whole number of votes given by the Auditor was REPRESENTATIVE and they were given for the following n	received Faus Phansaul New Annlul Sweety Seon received Free received received received received received received received received received TOTAL Democratic Party for candidates for the office of IN STATE LEGISLATURE SRD DISTRICT	votes votes votes votes votes votes votes votes votes votes	4927 3 8984
EARL A. MITCHELL JAMES T. WENNERHOUSE The whole number of votes given by the Auditor was REPRESENTATIVE and they were given for the following n	received Frue Theusaul New Hundred Iwenty Seon received Thee received recei	votes votes votes votes votes votes votes votes votes votes	4927 3 8984 5224

34

receive	d	votes		
receive	d	votes		· · · · · · · · · · · · · · · · · · ·
receive	d	votes		
receive	d	votes		<pre></pre>
receive	d	votes		
receive	d	votes		-
receive	d	votes		
receive	d	votes		
receive	d	votes	· · · ·	
ΤΟΤΑΙ	-	votes	5224	
	receive receive receive receive receive receive receive receive	received received received received received received received received received received	received votes received votes received votes received votes received votes received votes received votes received votes received votes	received votes received votes received votes received votes received votes received votes received votes received votes received votes

• •

The whole number of votes given by the **Republican Party** for candidates for the office of 3 RD DISTRICT Auditor was REPRESENTATIVE IN STATE LEGISLATURE 4368 and they were given for the following named persons Fur Than and The Hundred Sisty - Eight received Die Thursand Four Hundred Shree JAMES P. Rosso 1403 votes receive Our - Prousant Nim Hundred Bighty - Jus KENNETH N. SANBORN 1982 votes received live Hundred Dighty - Three 983 W. WHITNEY SAWYER votes received votes received votes received votes received votes votes received received votes votes received votes received votes received 4368 votes TOTAL The whole number of votes given by the Democratic Party for candidates for the office of Drain Commissioner was Thirty Three Thousand Three Hundred Minety Deven 33397 and they were given for the following named persons: received Procen Thansand Fire Hundred Bighty FRANK E.LOHR 7580 votes receive Dyoan Theusaal Light Hundred Farty-Four votes 7844 EDWARD A. RICKEY received araten Thousand Time Hundred Senity-Three THOMAS S. WELSH 17973 votes votes received votes received votes received votes received received votes votes received received votes votes received votes received 33397 votes TOTAL The whole number of votes given by the **Republican Party** for candidates for the office of Drain Commissioner was Gight Phausaul Five Hundred Fifty-Eight. 8558 and they were given for the following named persons: 8558 receive Sight Thursder Fire Hundred Lifty - Sight DANIEL J. BOLLIG votes votes received votes received

35

.

	received		votes		
	received	$\gamma^{(1)} \phi = \phi^{(1)}$	votes		
	received		votes		
	received	$t \in t_{n-1}^{(n-1)}$, $t_{n-1}^{(n-1)}$	votes		
	received		votes		
90 (ž.	received		votes	4	
	received		votes		
	received		votes		
	received	$\frac{1}{2} \left[y - \frac{2}{2} \right] = \frac{1}{2}$	votes	0	
11 M	TOTAL		votes	8558	
		, ۵۰٬۰۰۰ ۲۰٬۰۰۰ ۲۰٬۰۰۰ ۲۰٬۰۰۰ ۲۰٬۰۰۰ ۲۰٬۰۰۰ ۲۰٬۰۰۰ ۲۰٬۰۰۰ ۲۰٬۰۰۰ ۲۰٬۰۰۰ ۲۰٬۰۰۰ ۲۰٬۰۰۰ ۲۰٬۰۰۰ ۲۰٬۰۰۰ ۲۰٬۰۰۰ ۲۰٬۰			

The whole number of votes given by the **Democratic Party** for candidates for the office of Coroners was Forty-Que Thousand Nine Hundred Fifteen 41915 and they were given for the following named persons: HAROLD G. BROCKMANN receive further Phousand Tim Hundred Junity 12920 votes GERALD R. CHORES received Fifteen Thansand Four Hundred Eighter Che RAYMOND G. MARKLE received Fifteen Thansand Leventy Four 6481 votes 1502H votes WALTER V. SKUPNY JR. receivedeven Prousand Face Hundred Ninety 7490 votes received votes votes received received votes received votes received votes received votes received votes received votes 41915 TOTAL votes The whole number of votes given by the **Republican Party** for candidates for the office of Coroners was Shirteen Thensand Sight Hundred Dity-Eight 13868 and they were given for the following named persons received in Thousand Six Hundred Fifty Ting received in Thousand Two Hundred Dicteen PHILIP T. MULLIGAN 7652 votes MARION E. NANCE 6216 votes received votes 13868 TOTAL votes The whole number of votes given by the Democratic Party for candidates for the office of PROBATE JUDGE 66170 County Surveyor was and they were given for the following named person Statey-Sin Themand Our Hundred Swarty CECIL A. BYERS receive Fauten Thousand Our Hundred Swenty Eightrotes 14178 JOHN H. KESSEL received Deven Thousand Cight Hundred Teventy Deven votes 1827 Ô

	I LED MICHDESON	received 2	Ant Theusand Gight Hundred Stury	votes	00	05		
	DONALD J. PARENT	receive	reten Thansand Seventy	votes	190	70		
	JOSEPH V. TROMBLY	received	isteen Thousand Good Hundred Tinty	votes	162	90	•	
		received	.	votes				
		received		votes		_		•
	i.	received		votes				
		received		votes				
• • • •		received		votes				
, <u>.</u>		received		votes				
•		received		votes				
		TOTAL		votes	661	70		
			,					
								j
							1 - 1	

STATE OF MICHIGAN. Nacam COUNTY OF

nacamp We Do Hereby Certify, That the foregoing is a correct statement of the votes given in the County of_ ______for the candidates named in such statement and for the office designated therein, at the General Primary Election, held on Tuesday, the Second day of August, in the year one thousand nine hundred sixty.

~

In Witness Whereof, We have hereunto set our hands and caused to be affixed the seal of the Circuit Court for the County of Macan 12th -----day of August, in the year one this_____

thousand nine hundred sixty.

(SEAL)

aumater tanle J. Kucht BOARD OF COUNTY Harne

ATTEST:

STATE OF MICHIGAN, Acauch ss. COUNTY OF.

CLERK OF BOARD OF COUNTY CANVASSERS.

We Hereby Certify, That the foregoing is a correct transcript of the statement of the Board of County Canvassers of the County Macaut _____of the votes given in such •of___ County for the candidates named in said statement and for the office designated therein, at the General Primary Election, held on the Second day of August, 1960, so far as it relates to the votes cast for said office, as appears from the original statement on file in the office of the County Clerk.


In Witness Whereof, We have hereunto seriour hands and affixed the seal of the Circuit Court for the County of Circuit Court for the County of_ 12th this_____

day of August, in the year one.

(SEAL)

thousand nine hundred sixty COUNTY CLERK. ð mo CHAIRMAN OF THE BOARD OF POUNTY CANVASSERS.

43



CERTIFICATE OF DETERMINATION

45

STATE OF MICHIGAN. COUNTY OF

AAAM The Board of County Canvassers of ___ having Ascertained and Canvassed the Votes of the several Wards and Townships of said County, of the General

Primary Election, held on Tuesday, the Second day of August, A. D. 1960.

Do Hereby Certify and Determine

T Q bauson -----having received the largest number of That

votes is nominated candidate by the Democratic Party for the office of Governor

Dadwell having received the largest number of 1011 That_

votes is nominated candidate by the Republican Party for the office of Governor

the Lesinski having received the largest number of That[⊆] votes is nominated candidate by the Democratic Party for the office of Lieutenant Governor

_____having received the largest number of

lia Sarence That

votes is nominated candidate by the Republican Party for the office of Lieutenant Governor

T. Mc Mamara having received the largest number of Tha

votes is nominated candidate by the Democratic Party for the office of United States Senator

having received the largest number of That.

votes is nominated candidate by the Republican Party for the office of United States Senator

4. OHara having received the largest number of James That∠.

votes is nominated candidate by the Democratic Party for the office of Representative in Congress ____ 7th ___ District

1 c Antash having received the largest number of obert That votes is nominated candidate by the Republican Party for the office of Representative in Congress_____ / the District

-----having received the largest number of That_.

votes is nominated candidate by the Democratic Party for the office of State Senator_____//_____Dist.

ampson/_____having received the largest number of

votes is nominated candidate by the Republican Party for the office of State Senator______Dist.

That Millians Camano having received the largest number of votes is nominated candidate by the Democratic Party for the office of Representative in State Legislature-____Dist.

ker loille -----having received the largest number of That.

votes is nominated candidate by the Republican Party for the office of Representative in State Legislature-____Dist.

man having received the largest number of 2, and Dist.

Swell having received the largest number of Tall

votes is nominated candidate by the Republican Party for the office of Representative in State Legislature-____ Zure Dist.

ted sandidate by the Democratic Party to the office of Representative in State Legislature ______ Lad___ Dist. votes is nominated

Dauban having received the largest number of

CERTIFICATE OF DETERMINATION

li n' n'	
That Tearge IV. Jarris	having received the largest number of
votes is nominated candidate by the Democratic Party for the office	
That Trank C. Lawson	
votes is nominated candidate by the republican Party for the office	of Prosecuting Attorney
That Harley busign	
votes is nominated candidate by the Dephocratic Party for the office	having received the largest number of
	having received the largest number of
votes is nominated candidate by the Republican Party for the office	of Sheriff
That arthur & Miller	having received the largest number of
votes is nominated candidate by the Democratic Party for the office	of County Clerk
That Minna Singrich	having received the largest number of
votes is nominated candidate by the Republican Party for the office	of County Clerk
That Ynn Whaten	Leader and the later to east on the set
votes is nominated candidate by the Democratic Party for the office	having received the largest number of of County Treasurer
That That and candidate by the Republican Party for the office	having received the largest number of
That Carace Surr	having received the largest number of
votes is nominated candidate by the Democratic Party for the office	of Register of Deeds
That Dail W, Mitchell	having received the largest number of
votes is nominated candidate by the Republican Party for the office	of Register of Deeds
That	having received the largest number of
votes is nominated candidate by the Democratic Party for the office	
/ 	
Thatvotes is nomin er ed candidate by the Republican Party for the office	having received the largest number of
	having received the largest number of
votes is nominated candidate by the Democratic Party for the office	of Drain Commissioner
	having received the largest number of
votes is nominated candidate by the Republican Party for the office	of Drain Commissioner
That Caymand J. Markle	having received the largest number of
votes is nominated candidate by the Democratic Party for the office	
The Harold J. Drockmann	having received the largest number of
votes is nominated candidate by the Democratic Party for the office	nating received the targest number of
That Philip S. Mullighu	
votes is nontropped candidate by the Republican Party for the office	having received the largest number of
voies is not indicate by the reparticult i pitty for the office	
That rareau ye runce	having received the largest number of
votes is nominated candidate by the Republican Party for the office	of Coroner

That_____having received the largest number of votes is nominated candidate by the Democratic Party for the office of County Surveyor

That_____having received the largest number of votes is nominated candidate by the **Republican Party** for the office of **County Surveyor**

46

That	having received the largest number of
votes is nominated candidate by the	Party for the office of
for aYear Term	

That_____having received the largest number of votes is nominated candidate by the______Party for the office of______ for a_____Year Term

That		 		h	aving receive	d the largest r	umber of
	candidate by the				-	-	
for a	_Year Term		· ·				

CERTIFICATE OF DETERMINATION

That	having received the largest number of
votes is nominated candidate by the	Party for the office of
for aYear Term	

That	having received the largest number of
votes is nominated candidate by the	Party for the office of
for aYear Term	

That	having received the largest number of
votes is nominated candidate by the	Party for the office of
for aYear Term	

That	having received the largest number of
votes is nominated candidate by thePart	y for the office of

That	having received the largest number of
votes is nominated candidate by thePart	y for the office of

NON-PARTISAN CANDIDATES

having received the largest number of That C Trabate votes is nominated candidate for the office of.

-having received the second largest number of That votes (s noninated candidate for the office of

having received the largest number of That. votes is nominated candidate for the office o _____

That Tred Nicholson ---having received the second largest number of votes is nominated candidate for the office of___

In Witness Whereof, We have hereunto set our bands and affixed the Seal of the Circuit Court for the County of Macauch this_____/2TW _____.day of August, in the year

one thousand nine hundred sixty.

BOARD OF COUNTY CANVASSERS

ATTEST: war

WWWWWWWWWWWWWWWWWWWW SEAL

OUNTY CANVASSERS. CLERK OF BOA

umpar CHAIRMAN OF BOARD OF COUNTY

47

